Jointly owned fund pursuant to the InvFG

Annual Report 2023/24

Contents

General Information about the Investment Firm	3
Development of the Fund	4
Method of Calculating the Global Exposure	5
Asset Allocation	5
Comparative Overview	6
Disbursement/Payment	7
Income Statement and Changes in Fund Assets	8
Statement of Assets and Liabilities as of 14 March 2024	11
Remuneration Policy	17
Audit Report*	19
Annex Sustainability-Related Information	22
Fund Rules	30

General Information about the Investment Firm

The company Erste Asset Management GmbH

Am Belvedere 1, A-1100 Vienna

Telephone: +43 05 0100-19777, fax: +43 05 0100-919777

Registered capital EUR 2.50 million

Shareholders Erste Group Bank AG (64.67%)

Erste Bank der österreichischen Sparkassen AG (22.17%)

Steiermärkische Bank und Sparkassen Aktiengesellschaft (3.30%) Tiroler Sparkasse Bankaktiengesellschaft Innsbruck (1.74%)

DekaBank Deutsche Girozentrale, Frankfurt (1.65%)

"Die Kärntner" Trust-Vermögensverwaltungsgesellschaft m. b. H. & Co KG (1.65%)

Salzburger Sparkasse Bank Aktiengesellschaft (1.65%)

Sieben Tiroler Sparkassen Beteiligungsgesellschaft m. b. H. (1.65%)

NÖ-Sparkassen Beteiligungsgesellschaft m. b. H. (0.76%)

VIENNA INSURANCE GROUP AG Wiener Versicherung Gruppe (0.76%)

Supervisory Board Rudolf SAGMEISTER (Chairman)

Manfred BARTALSZKY

Maximilian CLARY UND ALDRINGEN Klaus FELDERER (from 28.02.2024)

Harald GASSER Gerhard GRABNER Harald Frank GRUBER

Oswald HUBER (Deputy Chairman)

Radovan JELASITY

Michael KOREN (from 28.02.2024)

Ertan PISKIN Peter PROBER

Gabriele SEMMELROCK-WERZER (until 31.12.2023)

Reinhard WALTL (until 31.10.2023)

Gerald WEBER

Appointed by the Works Council:

Martin CECH

Regina HABERHAUER Heinrich Hubert REINER

Peter RIEDERER Nicole WEINHENGST Manfred ZOUREK

Managing directors Heinz BEDNAR

Winfried BUCHBAUER

Peter KARL Thomas KRAUS

Authorised officers Karl FREUDENSCHUSS

Manfred LENTNER (until 31.08.2023)

Günther MANDL Gerold PERMOSER Magdalena REISCHL Oliver RÖDER

Magdalena UJWARY (from 16.08.2023)

State commissioners Wolfgang EXL

Angelika SCHÄTZ

Auditor Ernst & Young

Wirtschaftsprüfungsgesellschaft m.b.H.

Depositary bank Erste Group Bank AG

Dear Unit-holders,

We are pleased to present you the following annual report for the ERSTE STOCK TECHNO jointly owned fund pursuant to the InvFG for the accounting year from 15 March 2023 to 14 March 2024.

Development of the Fund

Market environment

The price trend in the technology sector was fairly consistent over the course of the reporting period. The demand for services such as cybersecurity, data centre infrastructure, and semiconductors for artificial intelligence (AI) continued unabated. Particularly the theme of AI was dominant. This led to a downright competition for investments. Especially providers of cloud services (Amazon, Alphabet, Microsoft, and Oracle) significantly increased their expenditures for AI-capable servers. This resulted not only in extremely high demand for computational accelerators (semiconductors, graphics cards, and ASICs), but also to increased sales of servers, memory, and network infrastructure. The demand for AI semiconductors remained significantly higher than the supply throughout the reporting period. Accordingly, this had a positive impact on the revenues and profit margins of semiconductor manufacturers.

Al in general, but especially generative Al (or GenAl), also showed its influence on the software industry. Software producers tried to integrate suitable Al models into their software in order to boost the performance of their applications. However, the market is still in an early phase in this context. Some companies are able to charge prices for Al services, but Al features are also being integrated free of charge in some cases. GenAl is without a doubt leading to changes in software, new innovations, and increased demand.

Cybersecurity remained a key component in the technology sector in recent quarters. The threat environment has not improved, networks are becoming more complex, and the number of devices that are online (Internet of things) continues to increase. Thus, the demand for security software is also on the rise. Although corporate customers are optimising their costs, expenditures for cybersecurity remain stable. There were hardly any cutbacks because the risk of an operational failure would be too high.

Stock levels for semiconductors normalised for the most part during the reporting period. Above-average inventories of computer chips only remain in the automotive and industrial application segments. However, there was a trend towards normalisation here, as well. At the same time, demand rose.

Portfolio

The equity portfolio was adjusted based on the corresponding developments in the technology sector. The investment process has incorporated the consideration of environmental, social, and corporate governance factors since 20 February 2020. The Fund is an Article 8 fund.

The portfolio was primarily invested in the semiconductor and software segments during the reporting period. In the former, primarily equipment suppliers such as ASML and ASM International were purchased in order to profit from the growing order books. Positions were also entered into in semiconductor manufacturers such as AMD, Intel, and Nvidia, as the demand for server chips remained strong. We limited investments in chip producers for automotive and industrial applications. We preferred providers of security software such as Crowdstrike and Palo Alto based on their strategic significance. Productivity-boosting software from Microsoft, UiPath, and Salesforce.com made up a major element in the portfolio. We took a critical view of equipment suppliers for 5G and mobile communication.

The Fund achieved value growth of 55.43% during the period (ATO000754262).

Further information on the environmental/social characteristics of the Fund can be found in the annex "Sustainability-Related Information" in this annual report.

Method of Calculating the Global Exposure

Method of calculating the global	exposure:	Commitment approach
Reference assets used:		-
Value at risk:	Lowest value: Average value: Highest value:	- - -
Model used:		-
Leverage* when using the value-	at-risk calculation method:	-
Leverage** according to § 4 of t Measurement and Reporting Reg	-	

^{*} Total nominal values of derivative instruments without taking into account offsetting and hedging (item 8.5. Schedule B InvFG 2011).

Asset Allocation

As of 14 03 202	Λ

	EUR millions	%
Equities		_
EUR	42.0	7.83
JPY	20.5	3.82
CAD	4.0	0.74
CHF	3.9	0.73
USD	461.2	85.95
Transferable securities	531.6	99.06
Bank balances	5.2	0.97
Dividend entitlements	0.2	0.03
Interest entitlements	0.1	0.01
Other deferred items	-0.4	-0.08
Fund assets	536.6	100.00

^{**} Total derivative risk taking offsetting and hedging into account = total of the equivalent values of the underlying assets as a percentage of the fund assets.

Comparative Overview

Accounting	Fund assets
year	T dild doocto
2021/2022	359,899,604.00
2022/2023	366,471,774.95
2023/2024	536,570,406.05

General information about performance:

The performance of unit categories with no outstanding units at the end of the reporting period or no outstanding units during the reporting period is generally based on the dividend-adjusted performance of the overall fund. In these cases, the performance is not reported below.

When a unit category is issued during the reporting period, the performance and reinvestment are calculated from the point in time that the unit category is launched. Because of this and possible other fees and currency classes, the performance and reinvestment of this unit category differ from those of comparable unit categories.

The performance is determined assuming the reinvestment of all paid dividends and amounts at their nominal value on the day of disbursement.

Accounting			Cur-	Calculated	Dividend dis-	Re-	Develop-
Accounting	Fund type	ISIN	ren-		bursement/	invest-	ment in
year			су	value per unit	payment	ment	per cent
2021/2022	Dividend-bearing units	AT0000754262	EUR	127.19	3.2000	9.3435	4.43
2022/2023	Dividend-bearing units	AT0000754262	EUR	118.66	1.2000	0.0000	-4.16
2023/2024	Dividend-bearing units	AT0000754262	EUR	182.88	4.0000	10.8803	55.43

Accounting			Cur-	Calculated	Dividend dis-	Re-	Develop-
year	Fund type	ISIN	ren-	value per unit	bursement/	invest-	ment in
year	[‡] वा		су	value per unit	payment	ment	per cent
2021/2022	Non-dividend-bearing units	AT0000753504	EUR	132.49	2.2136	10.8495	4.43
2022/2023	Non-dividend-bearing units	AT0000753504	EUR	124.70	0.0000	0.0000	-4.19
2023/2024	Non-dividend-bearing units	AT0000753504	EUR	193.86	2.6088	12.9306	55.46

Accounting year	Fund type	ISIN	Cur- ren- cy	Calculated value per unit	Dividend dis- bursement/ payment	Re- invest- ment	Develop- ment in per cent
2021/2022	KESt-exempt non- dividend-bearing units	AT0000673389	EUR	134.98	-	13.3571	4.44
2022/2023	KESt-exempt non- dividend-bearing units	AT0000673389	EUR	129.26	-	0.0000	-4.24
2023/2024	KESt-exempt non- dividend-bearing units	AT0000673389	EUR	200.96	-	16.0260	55.47

Accounting year	Fund type	ISIN	Cur- ren-	Calculated	Dividend dis- bursement/ payment	Re- invest- ment	Develop- ment in per cent
	KESt-exempt non-		су		payment	Шепс	per cent
2021/2022	dividend-bearing units	AT0000A09GU1	HUF	50,356.98	-	4,960.3745	6.29
2022/2023	KESt-exempt non- dividend-bearing units	AT0000A09GU1	HUF	50,498.65	-	0.0000	0.28
2023/2024	KESt-exempt non- dividend-bearing units	AT0000A09GU1	HUF	79,469.19	-	6,249.6147	57.37

Disbursement/Payment

The following disbursement or payment will be made for the accounting year from 15 March 2023 to 14 March 2024. The coupon-paying bank is obligated to withhold capital gains tax from this disbursement if the respective investor is not exempt from the payment of this tax.

The disbursement or payment will be effected on or after 17 June 2024 at

Erste Group Bank AG, Vienna,

and the respective bank managing the Unit-holder's securities account.

		Cur-	Dividend dis-		KESt	KESt	Re-
Fund type	ISIN	ren-	bursement/		with option	w/o option	invest-
		су	payment		declaration	declaration	ment
Dividend-bearing units	AT0000754262	EUR	4.0000		2.4960	2.4960	10.8803
Non-dividend-bearing units	AT0000753504	EUR	2.6088		2.6088	2.6088	12.9306
KESt-exempt non-dividend-	AT0000673389	EUR		*			16.0260
bearing units	A10000673369	EUR	-	,	-	-	16.0260
KESt-exempt non-dividend-	AT0000A09GU1	HUF		*			6,249.6147
bearing units	ATOOOOAO9GUI	пиг	-		-	-	0,249.0147

^{*} Pursuant to the penultimate sentence of § 58 (2) of the Austrian Investment Fund Act, no capital gains tax will be paid.

Income Statement and Changes in Fund Assets

1. Value Development over the Accounting Year (Fund Performance)

Calculation according to the OeKB method per unit in the unit currency not accounting for a front-end surcharge

The performance of unit categories with no outstanding units at the end of the reporting period or no outstanding units during the reporting period is generally based on the dividend-adjusted performance of the overall fund. In these cases, the "performance", the "net earnings per unit", and the "total value including (notional) units gained through disbursement/payment" are not reported in the following.

When a unit category is issued during the reporting period, the performance is calculated from the point in time that the unit category is launched. Because of this and possible other fees and currency classes, the performance of this unit category differs from that of comparable unit categories.

AT0000754262 dividend-bearing units EUR	
Unit value at the beginning of the reporting period (342,293.276 units)	118.66
Disbursement/payment on 13.06.2023 (corresponds to roughly 0.0085 units at a calculated value of 141.26)	1.2000
Unit value at the end of the reporting period (358,576.401 units)	182.88
Total value including (notional) units gained through dividend disbursement/payment	184.43
Net earnings per unit	65.77
Value development of one unit in the period	55.43%

AT0000753504 non-dividend-bearing units EUR	
Unit value at the beginning of the reporting period (1,624,971.792 units)	124.70
Disbursement/payment	0.0000
Unit value at the end of the reporting period (1,544,170.829 units)	193.86
Total value including (notional) units gained through dividend disbursement/payment	193.86
Net earnings per unit	69.16
Value development of one unit in the period	55.46%

AT0000673389 KESt-exempt non-dividend-bearing units EUR	
Unit value at the beginning of the reporting period (415,365.667 units)	129.26
Disbursement/payment	0.0000
Unit value at the end of the reporting period (392,562.391 units)	200.96
Total value including (notional) units gained through dividend disbursement/payment	200.96
Net earnings per unit	71.70
Value development of one unit in the period	55.47%

AT0000A09GU1 KESt-exempt non-dividend-bearing units HUF	
Unit value at the beginning of the reporting period (537,800.367 units)	50,498.65
Disbursement/payment	0.0000
Unit value at the end of the reporting period (461,645.387 units)	79,469.19
Total value including (notional) units gained through dividend disbursement/payment	79,469.19
Net earnings per unit	28,970.54
Value development of one unit in the period	57.37%

2. Fund Result

a. Realised fund result **Ordinary fund result**

Income (without profit or loss from price changes)
--

Interest income (excluding income adjustment) 225,788.88 2,016,011.54 Dividend income

Other income 8) 0.00 Total income (without profit or loss from price changes) 2,241,800.42

Interest paid - 3,669.23

Expenses

- 7,906,001.06 Fees paid to Investment Firm Costs for the financial auditor and tax consultation - 10,055.00 **Publication costs** - 143,113.46 Securities account fees - 205,268.93 - 632,480.03 Depositary bank fees

Costs for the external consultant 0.00 Performance fee

Fee foreign-currency unit certificates 9) - 34,621.90

Total expenses - 8,931,540.38

Compensation for management costs from sub-funds 1) 60.67

Ordinary fund result (excluding income adjustment)

Realised profit or loss from price changes 2) 3)

Realised gains 4) 76,071,141.99

Realised losses 5) - 20,036,483.76

Realised profit or loss from price changes (excluding income adjustment)

Realised fund result (excluding income adjustment) 49,341,309.71

b. Unrealised profit or loss from price changes 2) 3)

Changes in the unrealised profit or loss from price changes 7) 146,724,819.44

Result for the reporting period 6)

196,066,129.15

c. Income adjustment

Income adjustment for income in the period - 656,857.62

Income adjustment for profit carried forward from dividend-bearing units

Overall fund result 196,072,673.88

- 6,693,348.52

56,034,658.23

663,402.35

3. Changes in Fund Assets

Fund assets at the beginning of the reporting period	366,471,774.95
Disbursement/payment in the accounting year	- 409,621.42
Issue and redemption of units	- 25,564,421.36
Overall fund result	
(The fund result is shown in detail under item 2.)	196,072,673.88
Fund assets at the end of the reporting period	536,570,406.05

- 1) Reimbursements (in the sense of commissions) paid by third parties are forwarded to the Fund after deduction of appropriate costs. Erste Group Bank AG receives 25% of the calculated commissions to cover administrative costs.
- 2) Realised profits and losses are not calculated precisely for the specific periods, which means that they, as is the case for the changes in the unrealised profit or loss, are not necessarily congruent with the changes in the value of the Fund in the accounting year.
- 3) Total profit or loss from price changes without income adjustment (realised profit or loss from price changes, without income adjustment, plus changes in the unrealised profit or loss): EUR 202,759,477.67.
- 4) Thereof profits from transactions with derivative financial instruments: EUR 0.00.
- 5) Thereof losses from transactions with derivative financial instruments: EUR 0.00.
- 6) The result for the accounting year includes explicitly reported transaction costs in the amount of EUR 124,025.72.
- 7) Thereof changes in unrealised gains EUR 126,928,881.01 and unrealised losses EUR 19,795,938.43.
- 8) The earnings reported under this item can be attributed to lending fees from securities lending transactions conducted with Erste Group Bank AG in the amount of EUR 0.00, to earnings from real estate funds in the amount of EUR 0.00, to other earnings in the amount of EUR 0.00, and to earnings from back-end commissions in the amount of EUR 0.00.
- 9) The Fund is charged a monthly fee per foreign-currency unit category for the management of the foreign-currency unit certificates.

Statement of Assets and Liabilities as of 14 March 2024

(including changes in securities assets from 15 March 2023 to 14 March 2024)

Security designation	ISIN number	Purch./ additions Units/nomin	Sales/ disposals al (nom. in 1,0	Holding	Price	Value in EUR	% share of fund assets
Publicly traded securities							
Equities denominated in EUR							
Issue country Germany							
INFINEON TECH.AG NA N.P. SAP SE N.P.	DE0006231004 DE0007164600	275,000 0		300,000 47,000 Total issue co	33.955 174.900 puntry Germany	10,186,500.00 8,220,300.00 18,406,800.00	1.90 1.53 3.43
Issue country Netherlands							
ASM INTL N.V. EO04 BE SEMICON.INDSINH.EO01	NL0000334118 NL0012866412	5,000 35,000	O T		560.200 141.150 try Netherlands minated in EUR	2,801,000.00 4,940,250.00 7,741,250.00 26,148,050.00	0.52 0.92 1.44 4.87
Equities denominated in USD							
Issue country USA							
PINTEREST INC. DL00001	US72352L1061 Total ed	160,000 quities denomir	,		34.070 uue country USA ate of 1.08880	8,448,659.07 8,448,659.07 8,448,659.07	1.57 1.57 1.57
Securities admitted to organised	markata			Total publicly tr	aded securities	34,596,709.07	6.45
_	markets						
Equities denominated in EUR Issue country Netherlands							
ASML HOLDING EO09	NL0010273215	6,000	T		881.000 try Netherlands minated in EUR	15,858,000.00 15,858,000.00 15,858,000.00	2.96 2.96 2.96
Equities denominated in JPY							
Issue country Japan							
KEYENCE CORP. MURATA MFG NEC ELECTRONICS CORP. NINTENDO CO. LTD OMRON CORP.	JP3236200006 JP3914400001 JP3164720009 JP3756600007 JP3197800000	7,000 190,000 200,000 100,000	50,000 0 0	14,000 150,000 200,000 100,000 12,000	68,790.000 2,827.000 2,430.500 8,224.000 5,474.000	5,968,789.45 2,628,148.99 3,012,718.37 5,097,016.23 407,116.73	1.11 0.49 0.56 0.95 0.08
ROHM CO. LTD TOKYO ELECTRON LTD	JP3982800009 JP3571400005	40,000 12,000	10,000 4,000	40,000 12,000 Total issue	5,474.000 2,461.500 37,220.000 e country Japan of 161.34930	407,116.73 610,228.86 2,768,155.80 20,492,174.43 20,492,174.43	0.08 0.11 0.52 3.82 3.82

Security designation	ISIN number	Purch./ additions Units/nomina	Sales/ disposals al (nom. in 1,	Holding	Price	Value in EUR	% share of fund assets
Equities denominated in CAD							
Issue country Canada							
SHOPIFY A SUB.VTG	CA82509L1076	20,000	0	55,000	106.070	3,963,482.57	0.74
	Total o	quities denomin	ated in CAD t		country Canada _ rate of 1.47190	3,963,482.57	0.74
	Total e	quities denomin	ateu III CAD t	i ai isiateu at a i	ate of 1.47190 _	3,963,482.57	0.74
Equities denominated in CHF							
Issue country Austria							
AMS-OSRAM AG	AT0000A18XM4	3,500,000	0	3,500,000	1.080	3,929,722.42	0.73
	Total o	avitiaa damamin	atad in OUE t		country Austria	3,929,722.42	0.73
	rotar e	quities denomir	ated in CHF t	ransiated at a r	ate of 0.96190 _	3,929,722.42	0.73
Equities denominated in USD							
Issue country Ireland							
ACCENTURE A DL0000225	IE00B4BNMY34	10.000	0	42,000	378.210	14,589,290.96	2.72
7,002,77,01,277	.2002 .2	10,000	· ·	,	country Ireland	14,589,290.96	2.72
					=		
Issue country Netherlands							
NXP SEMICONDUCTORS E020	NL0009538784	12,000	0	12,000	243.730	2,686,223.37	0.50
			Т	otal issue coun	try Netherlands	2,686,223.37	0.50
Issue country USA							
ADOBE INC.	US00724F1012	0	0	21,000	570.450	11,002,433.87	2.05
ADVANCED MIC.DEV. DL01	US0079031078	133,000	135,000	78,000	187.060	13,400,698.02	2.50
ALPHABET INC.CL C DL001	US02079K1079	31,000	103,000	78,000	144.340	10,340,301.25	1.93
ALPHABET INC.CL.A DL001	US02079K3059	75,000	143,000	94,000	143.100	12,354,335.05	2.30
ANALOG DEVICES INC.DL-166	US0326541051	0	0	15,000	194.430	2,678,591.11	0.50
APPLE INC.	US0378331005	30,000	67,000	185,000	173.000	29,394,746.51	5.48
APPLIED MATERIALS INC.	US0382221051	0	15,000	30,000	200.750	5,531,318.88	1.03
ARISTA NETWORKS DL0001	US0404131064	0	0	10,000	284.020	2,608,559.88	0.49
AUTODESK INC.	US0527691069 US8522341036	140,000	0 40,000	9,000	258.530	2,137,004.04	0.40
BLOCK INC. A BROADCOM INC. DL001	US11135F1012	140,000 5,500	2,500	140,000 25,000	81.240 1,262.270	10,445,995.59 28,983,054.74	1.95 5.40
CADENCE DESIGN SYS DL01	US1273871087	12,000	2,500	20,000	306.240	5,625,275.53	1.05
CDW CORP. DL01	US12514G1085	12,000	0	17,000	246.480	3,848,420.28	0.72
CISCO SYSTEMS DL001	US17275R1023	200,000	170,000	30,000	49.790	1,371,877.30	0.72
CROWDSTRIKE HLD. DL0005	US22788C1053	200,000	0	15,000	328.590	4,526,864.44	0.20
DELL TECHS INC. C DL01	US24703L2025	15,000	0	15,000	106.450	1,466,522.78	0.27
EL. ARTS INC. DL01	US2855121099	50,000	40,000	10,000	135.030	1,240,172.67	0.23
ENPHASE ENERGY INC.DL01	US29355A1079	0	20,000	7,000	110.410	709,836.52	0.13
FIDELITY NATL INF. SVCS	US31620M1062	100,000	10,000	100,000	68.220	6,265,613.52	1.17
GARTNER INC. DL0005	US3666511072	0	0	15,000	468.940	6,460,415.14	1.20
INTEL CORP. DL001	US4581401001	430,000	0	430,000	42.750	16,883,265.98	3.15

Security designation	ISIN number	Purch./ additions	Sales/ disposals	Holding	Price	Value in EUR	% share of
		Units/nomin	al (nom. in 1 ,0	000, rounded)			fund
							assets
INTL BUS. MACH. DL20	US4592001014	62,000	47,000	40,000	193.430	7,106,171.93	1.32
INTUIT INC. DL01	US4612021034	20,500	6,000	27,000	650.040	16,119,654.67	3.00
KLA CORP. DL001	US4824801009	0	0	4,000	692.330	2,543,460.69	0.47
LAM RESEARCH CORP.DL001	US5128071082	7,000	8,000	6,000	925.680	5,101,102.13	0.95
MARVELL TECH. GRP DL002	US5738741041	0	0	40,000	66.080	2,427,626.75	0.45
META PLATF. A DL000006	US30303M1027	23,500	10,500	102,000	491.830	46,075,183.69	8.59
MICROCHIP TECH. DL001	US5950171042	0	0	30,000	88.980	2,451,689.93	0.46
MICRON TECHN. INC. DL10	US5951121038	20,000	0	50,000	91.430	4,198,659.07	0.78
MICROSOFT DL00000625	US5949181045	0	23,000	106,000	425.220	41,397,244.67	7.72
MOTOROLA SOLUTIONS DL01	US6200763075	8,000	0	8,000	342.690	2,517,927.99	0.47
NVIDIA CORP. DL01	US67066G1040	40,000	52,000	58,000	879.440	46,847,465.10	8.73
ORACLE CORP. DL01	US68389X1054	30,000	0	80,000	125.530	9,223,365.17	1.72
PALO ALTO NETWKS DL0001	US6974351057	20,000	9,000	34,000	287.580	8,980,271.86	1.67
QUALCOMM INC. DL0001	US7475251036	50,000	60,000	50,000	168.450	7,735,580.46	1.44
ROPER TECHNOLOGIES DL01	US7766961061	0	0	5,000	547.080	2,512,307.13	0.47
SALESFORCE INC. DL001	US79466L3024	20,000	8,000	44,000	303.320	12,257,604.70	2.28
SENTINELONE INC.A0001	US81730H1095	400,000	200,000	200,000	23.290	4,278,104.34	0.80
SERVICENOW INC. DL001	US81762P1021	0	4,000	9,000	779.490	6,443,249.45	1.20
SNOWFLAKE INC. A DL0001	US8334451098	0	36,000	9,000	158.920	1,313,629.68	0.24
SOLAREDGE TECHN. DL0001	US83417M1045	140,000	17,000	140,000	64.570	8,302,534.90	1.55
SUPER MICRO COMPUT.DL01	US86800U1043	3,000	0	3,000	1,130.110	3,113,822.56	0.58
SYNOPSYS INC. DL01	US8716071076	5,000	0	10,000	559.310	5,136,939.75	0.96
TEXAS INSTR. DL 1	US8825081040	15,000	7,000	41,000	171.140	6,444,470.98	1.20
UIPATH INC. A DL00001	US90364P1057	760,000	610,000	150,000	22.750	3,134,184.42	0.58
WORKDAY INC.CL.A DL001	US98138H1014	10,000	0	10,000	272.040	2,498,530.49	0.47
				Total issu	ue country USA	435,436,085.61	81.15
	Total e	quities denomir	nated in USD tr	ranslated at a ra	ate of 1.08880	452,711,599.94	84.37
		To	tal securities a	admitted to orga	nised markets	496,954,979.36	92.62

Breakdown of fund assets

Transferable securities	531,551,688.43	99.06
Bank balances	5,198,075.68	0.97
Dividend entitlements	173,431.30	0.03
Interest entitlements	79,973.64	0.01
Other deferred items	-432,763.00	- 0.08
Fund assets	536,570,406.05	100.00

Investor note:

The values of assets in illiquid markets may deviate from their actual selling prices.

Dividend-bearing units outstanding Value of dividend-bearing unit	AT0000754262	units	358,576.401
	AT0000754262	EUR	182.88
Non-dividend-bearing units outstanding	AT0000753504	units	1,544,170.829
Value of non-dividend-bearing unit	AT0000753504	EUR	193.86
KEST-exempt non-dividend-bearing units outstanding Value of KEST-exempt non-dividend-bearing unit	AT0000673389	units	392,562.391
	AT0000673389	EUR	200.96
KEST-exempt non-dividend-bearing units outstanding Value of KEST-exempt non-dividend-bearing unit	AT0000A09GU1	units	461,645.387
	AT0000A09GU1	HUF	79,469.19

The Fund is not permitted to engage in repurchase agreements pursuant to Regulation (EU) No. 2015/2365 (Regulation on Transparency of Securities Financing Transactions and of Reuse). For this reason, repurchase agreements were not employed.

No total return swaps pursuant to Regulation (EU) 2015/2365 (Regulation on Transparency of Securities Financing Transactions and of Reuse) were concluded for the Fund during the reporting period.

The Fund is not permitted to engage in securities lending agreements pursuant to Regulation (EU) No. 2015/2365 (Regulation on Transparency of Securities Financing Transactions and of Reuse). For this reason, securities lending agreements were not employed.

Explanation on disclosure pursuant to Delegated Regulation (EU) No. 2016/2251 supplementing Regulation (EU) No. 648/2012 of the European Parliament and of the Council on OTC derivatives, central counterparties, and trade repositories with regard to regulatory technical standards for risk-mitigation techniques for OTC derivative contracts not cleared by a central counterparty:

All OTC derivatives are traded through Erste Group Bank AG.

In the event of negative derivatives exposure, collateral in the form of cash or bonds is pledged to Erste Group Bank AG in accordance with the contractually agreed threshold.

In the event of positive derivatives exposure, EUR-denominated bonds from the national governments or central banks of the countries of the Eurozone are pledged by Erste Group Bank AG to the Fund in accordance with the contractually agreed threshold. A one-time discount of 4% is agreed with the counterparty for this collateral. In the event of regulatory requirements that stipulate a different discount or the provision of alternative collateral, these requirements are met.

Purchases and sales of transferable securities in the reporting period not listed in the statement of assets and liabilities

Security designation	ISIN number	Purch./ additions Units/nominal (nom. in 1,000	Sales/ disposals O, rounded)
Publicly traded securities			
Equities denominated in EUR			
Issue country Germany			
TEAMVIEWER SE BEARER N.P.	DE000A2YN900	0	190,000
Issue country Netherlands			
KPNQWEST BV C EO50	NL0000364925	0	32
Equities denominated in KRW			
Issue country Republic of Korea			
VK CORP. SW 500	KR7048760003	0	1,386

Security designation	ISIN number	Purch./ Sales/ additions disposals Units/nominal (nom. in 1,000, rounded)
Equities denominated in SEK		
Issue country Sweden		
SINCH AB	SE0016101844	2,000,000 2,000,000
Equities denominated in USD		
Issue country USA		
ACTIVISION BLIZZARD INC.	US00507V1098	50,000 80,000
DYNATRACE INC. DL001	US2681501092	0 150,000
VMWARE INC.CLASS A	US9285634021	40,000 40,000
Securities admitted to organised markets		
Equities denominated in EUR		
Issue country Netherlands		
ADYEN N.V. EO01	NL0012969182	2,800 4,000
Equities denominated in USD		
Issue country Cayman Islands		
BAIDU A ADR DL00000625	US0567521085	65,000 65,000
SEA LTD CL.A(ADR)/1	US81141R1005	0 70,000
Issue country Israel		
WIX.COM LTD IS01	IL0011301780	50,000 50,000
Issue country Switzerland		
TE CONNECTIV.LTD. SF 0.57	CH0102993182	0 11,000
Issue country USA		
AUTOM. DATA PROC. DL10	US0530151036	0 20,000
COGNIZANT TECH. SOL.A	US1924461023	25,000 25,000
DATADOG INC. A DL00001	US23804L1035	35,000 35,000
FISERV INC. DL01	US3377381088	0 18,000
GLOBAL PAYMENTS DL01	US37940X1028	0 9,430
HUBSPOT INC. DL001	US4435731009	7,000 7,000
MASTERCARD INC.A DL0001	US57636Q1040	10,000 46,000
ON SEMICOND. DL01	US6821891057	0 30,000
PAYCHEX INC. DL01	US7043261079	0 10,000
PAYPAL HDGS INC.DL0001	US70450Y1038	0 56,000

Security designation	ISIN number	Purch./ additions Units/nominal (nom. in 1	Sales/ disposals L,000, rounded)
RINGCENTRAL A DL0001 SNAP INC. CL.A DL00001 TWILIO INC. UNITY SOFTWARE DL000005 VISA INC. CL. A DL0001 WOLFSPEED INC. DL00125	US76680R2067 US83304A1060 US90138F1021 US91332U1016 US92826C8394 US9778521024	320,000 0 0 380,000 35,000 0	510,000 35,000 80,000 380,000 93,000 75,000
Unlisted securities Equities denominated in USD Issue country USA			
AT HOME CORP. A DL-,01	US0459191070	0	3,413

Vienna, 31 May 2024

Erste Asset Management GmbH Electronically signed

Inspection information: The elect

The electronic signatures of this document can be inspected at the website of Rundfunk und Telekom

Regulierungs-GmbH (https://www.signatur.rtr.at/de/vd/Pruefung.html).

Note:

This document was signed with two qualified electronic signatures. A qualified electronic signature has the same legal effect as a hand-written signature (Article 25 of Regulation [EU] No 910/2014 [eIDAS Regulation]).

Remuneration Policy

Remuneration paid to employees of Erste Asset Management GmbH in EUR (2022 financial year of Erste Asset Management GmbH)

No investment success bonuses are paid, and no other amounts are paid directly from the investment funds.

Number of employees as of 31.12.2022	279
Number of risk bearers in 2022	144
Fixed remuneration	21,036,836
Variable remuneration (bonuses)	5,725,006
Total employee remuneration	26,761,842
Thereof remuneration for managing directors	1,223,760
Thereof remuneration for managerial risk bearers	4,144,774
Thereof remuneration for risk bearers with control functions*	1,562,971
Thereof remuneration for other risk bearers	8,576,902
Thereof remuneration for employees in the same income bracket as managers a	nd
risk bearers due to the amount of their total remuneration	0
Total remuneration for risk bearers	15,508,407

^{*} Managers with control functions are reported in this group

Principles governing performance-based remuneration components

The Management Company has adopted remuneration principles to prevent possible conflicts of interest and to ensure compliance with the standard rules of conduct when awarding remuneration to relevant persons.

Fixed salary components make up a large enough share of the total remuneration of all employees of the Management Company that a variable remuneration policy can be applied on an individualised basis.

The total remuneration (fixed and variable components) is governed by the principle of balance and is linked to sustainability so that the acceptance of excessive risks is not rewarded. Therefore, the variable remuneration forms no more than a balanced portion of the total remuneration awarded to an employee.

The performance-based remuneration components serve the short-term and long-term interests of the Management Company and contribute to preventing risky behaviour. The performance-based remuneration components take into account individual performance as well as the profitability of the Management Company.

The size of the bonus pool is calculated based on the bonus potential that can be applied to the different employee categories. Bonus potential is a percentage of the fixed annual gross remuneration. The bonus potential can be no more than 100% of the fixed annual gross remuneration. The bonus pool is adjusted depending on the success of the Management Company. The personal bonus is linked to individual performance. The total of personal bonuses is limited by the size of the bonus pool after deduction of penalties.

The performance-based payments are capped at 100% of the annual gross remuneration for all employees, including the material risk bearers (according to the definition in the remuneration policy) and managing directors of the Management Company.

The remuneration system is made up of three components:

- 1) Fixed remuneration
- 2) Variable remuneration
- 3) Fringe benefits

The bonus potential is based on the fixed annual gross remuneration. The target agreements concluded with the employees contain qualitative and/or quantitative objectives. The payment of performance-based remuneration components is subject to a minimum profitability level for the Management Company and to performance targets.

Sixty per cent of the performance-based remuneration components are paid immediately; for employees who are involved directly in fund and portfolio management, 50% of this is paid immediately in cash and 50% is paid one year later in the form of non-cash instruments. The remaining 40% of the performance-based remuneration components are retained and paid out over a period of three years, with 50% of this also being paid in cash and 50% in the form of non-cash instruments for employees who are involved directly in fund and portfolio management. The non-cash instruments can consist of units in an investment fund that is administered by the Management Company, equivalent holdings or instruments linked to units, or equivalent non-cash instruments. Based on the principle of proportionality, the Management Company has set a materiality threshold below which there is no incentive to enter into inappropriate risks, for which reason there is no need to make delayed payment or payment in the form of a non-cash instrument. Other non-cash benefits are fringe benefits that are not associated with performance but with a specific position (e.g. company car) or that apply for all employees (e.g. holiday).

The Supervisory Board of the Management Company has set up a Remuneration Committee to ensure that the remuneration policy and its application are independently assessed. This committee consists of the following persons: Rudolf Sagmeister, Harald Gasser (remuneration expert), and Heinrich Hubert Reiner.

The complete remuneration policy of the Management Company can be viewed at http://www.erste-am.at/de/private_anleger/wer-sind-wir/investmentprozess.

The last audit of compliance with the requirements of the remuneration policy by the Supervisory Board in March 2023 revealed no deviations. There were also no material findings during the last audit by the Internal Auditing department.

No material changes were made to the remuneration policy during the past accounting year.

Audit Report*

Statement on the annual report

Audit opinion

We have audited the annual report prepared by Erste Asset Management GmbH, Vienna, for the fund under its management

ERSTE STOCK TECHNO Jointly owned fund pursuant to the InvFG

consisting of the statement of assets and liabilities as of 14 March 2024, the income statement for the accounting year ending on this date, and the other information specified in Annex I Schedule B of the Austrian Investment Fund Act 2011 (InvFG 2011).

Based on the findings of our audit, we believe that the annual report satisfies the legal requirements and provides a true and fair view of the assets and financial position as of 14 March 2024 and of the earnings position of the fund for the accounting year ending on this date in accordance with Austrian commercial law and the provisions of the InvFG 2011.

Basis for the audit opinion

We conducted our audit in accordance with § 49 (5) InvFG 2011 and in accordance with the Austrian principles of good auditing. These principles require the application of the International Standards on Auditing (ISA). Our responsibilities under these regulations and standards are described in the section "Responsibilities of the auditor in auditing the annual report" of our audit report. We are independent from the company as specified by the Austrian commercial and industry regulations and fulfilled our other professional obligations in accordance with these requirements. We feel that the audit evidence that we obtained up to the date of the audit certificate is sufficient and suitable to serve as a basis for our audit opinion as of that date.

Other information

The legal representatives are responsible for the other information. The other information includes all information in the annual report except for the statement of assets and liabilities, the income statement, the other information specified in Annex I Schedule B of the InvFG 2011, and the audit report.

Our audit opinion does not cover this other information, and we provide no assurance whatsoever for this other information.

In the context of our review of the annual report, we are responsible for reading this other information and assessing whether the other information contains material inconsistencies with the annual report or with the information gathered by us during our audit, or appears to contain other manners of material misstatements.

Should we come to the conclusion on the basis of the work completed with the other information received before the date of the audit report that this other information contains a material misstatement, we are required to report about this fact. We have nothing to report in this regard.

Management and supervisory board responsibilities relating to the annual report

The legal representatives are responsible for preparing the annual report and for ensuring that this report provides a true and fair view of the assets and financial and earnings position of the fund in accordance with Austrian commercial law and the provisions of the InvFG 2011. The legal representatives are also responsible for implementing the internal controls that they deem necessary to facilitate the preparation of an annual report that is free from material misstatements due to error or fraud.

The supervisory board is responsible for monitoring the accounting process of the company as it applies to the fund under its management.

Responsibilities of the auditor in auditing the annual report

Our goals are to ascertain with sufficient certainty whether the annual report contains material misstatements due to error or fraud and to issue an audit certificate that includes our audit opinion. Sufficient certainty is a high degree of certainty but no guarantee that an audit conducted in accordance with the Austrian standards on good auditing, which require the application of the ISA, will always discover material misstatements that may be present. Misstatements can result from fraud or errors and are considered to be material when it can be reasonably expected that individual misstatements or a combination of misstatements can influence economic decisions made by readers on the basis of this annual report.

As part of an audit conducted in accordance with the Austrian standards on good auditing, which require the application of the ISA, we exercise professional judgement and maintain professional scepticism during the entire audit process.

In addition:

- We identify and assess the risks of material misstatements in the annual report due to error or fraud, plan audit steps in response to these risks, perform the planned audit steps, and collect audit evidence that is sufficient and suitable to form a basis for our audit opinion. The risk that a material misstatement resulting from fraud will remain undiscovered is greater than for misstatements resulting from error because fraudulent activity can include collusion, the falsification of documents, intentional incomplete or misleading representations, and the circumvention of internal controls.
- We familiarise ourselves with the internal control systems that are relevant for the audit to plan audit steps that
 are appropriate under the specific circumstances, but not so as to state an opinion on the effectiveness of the
 company's internal control system.

- We assess the appropriateness of the accounting methods applied by the legal representatives and the reasonableness of the estimates made by the legal representatives in the accounts and of the associated information.
- We assess the overall presentation, the structure, and the content of the annual report including the figures as well as whether the annual report depicts the underlying transactions and events in a manner that provides a true and fair view.
- We discuss the planned scope and scheduling of the audit and any material audit findings, including material defects that we discover in the internal control system during our audit, with the supervisory board, among other issues.

Vienna, 14 June 2024

Ernst & Young

Wirtschaftsprüfungsgesellschaft m.b.H.

Mag. Andrea Stippl m.p. (Certified Public Accountant)

MMag. Roland Unterweger m.p. (Certified Public Accountant)

* In the case of the publication or dissemination of the annual report in a form that deviates from the confirmed (unabridged German) version (e.g. an abridged version or translation), reference may not be made to the audit report or our audit without our approval.

Annex Sustainability-Related Information

Periodic disclosure for the financial products referred to in Article 8, paragraphs 1, 2 and 2a, of Regulation (EU) 2019/2088 and Article 6, first paragraph, of Regulation (EU) 2020/852

Product name: ERSTE STOCK TECHNO

Legal entity identifier: 529900LT57LYPF5EZF56

Sustainable investment means an investment in an economic activity that contributes to an environmental or social objective, provided that the investment does not significantly harm any environmental or social objective and that the investee companies follow good governance

The **EU Taxonomy** is a classification system laid down in Regulation (EU) 2020/852, establishing a list of **environmentally sustainable economic activities**. That Regulation does not lay down a list of socially sustainable economic activities. Sustainable investments with an

environmental objective might be aligned with the Taxonomy or not.

practices.

Environmental and/or social characteristics

For improved readability, for the purpose of this document, "Taxonomy Regulation" means Regulation (EU) 2020/852, "Disclosure Regulation" means Regulation (EU) 2019/2088, and "RTS" means Delegated Regulation (EU) 2022/1288.

Did this financial product have a sustainable investment objective?						
••	Yes	••	×	No		
	It made sustainable investments with an environmental objective : %	×	chara objec propo	moted Environmental/Social (E/S) acteristics and while it did not have as its tive a sustainable investment, it had a portion of 95.51 % of sustainable tments		
	in economic activities that qualify as environmentally sustainable under the EU Taxonomy		×	with an environmental objective in economic activities that qualify as environmentally sustainable under the EU Taxonomy		
	in economic activities that do not qualify as environmentally sustainable under the EU Taxonomy		×	with an environmental objective in economic activities that do not qualify as environmentally sustainable under the EU Taxonomy		
			×	with a social objective		
	It made sustainable investments with a social objective: $\%$			moted E/S characteristics, but did not e any sustainable investments		



To what extent were the environmental and/or social characteristics promoted by this financial product met?

Conformity with the environmental and social characteristics promoted by the Fund was ensured by the continuous application of the process described below:

Fund applies a broad interpretation of sustainability. Both environmental and social characteristics are promoted through the application of the Management Company's proprietary sustainability approach. This is ensured by the application of the Management Company's ESG toolbox as part of the investment process.

No derivatives have been used to meet the environmental and social characteristics.

A distinction must be made between direct investments in securities, investments in investment funds managed by the management company and investments in investment funds managed by external management companies.

Direct investments in securities and investments in investment funds (indirect investments) managed by the management company

Exclusion Criteria		ESG Analysis / Best in Class					act			
Minimum criteria	Exclusion criteria	Norm-based Screening	ESG Risk Analysis	Best in Class	Integration	Engagement	Voting	Thematic funds	Focused sustainability Impact	Fulfill Austrian ecolabel or FNG label criteria
✓	✓	✓	✓		✓	✓	✓	✓	Not app	olicable

At the level of the Fund, the Management Company is pursuing the objective of achieving improvements in the following key environmental and social aspects through its proprietary sustainability approach:

- The environmental footprint of the investments held by the Fund, in particular
 - the carbon footprint and the mitigation of climate change in general, and
 - the responsible use of the water as a resource.
- The avoidance of environmental risks
 - for the protection of biodiversity
 - the responsible management of waste and other emissions
- Social factors such as
 - the exclusion of any investments in companies that produce or deal in controversial weapons.
 - the promotion of human rights and exclusion of issuers complicit in human rights violations.
 - the promotion of good working conditions, for example in the areas workplace safety and training, and the exclusion of issuers that are complicit in labour law violations, in particular of the core standards of the ILO.
 - the promotion of diversity and the exclusion of issuers that practice discrimination.
 - the avoidance of corruption and fraud.
- The promotion of good corporate governance:
 - the independence of supervisory bodies
 - management remuneration
 - good accounting practices
 - the protection of shareholder rights

Investments in investment funds (indirect investments) managed by external management companies

All invested financial products managed by external management companies must be classified as either Art. 8 or Art. 9 under the Disclosure Regulation, or at least comply with good governance requirements. This does not apply to invested government bond funds.

Therefore the environmental and/or social characteristics promoted by these investment funds are those declared by their respective producer in compliance with the Disclosure Regulation.

Sustainability indicators measure how the environmental or social characteristics promoted by the financial product are attained.

How did the sustainability indicators perform?

Direct investments in securities and investments in investment funds (indirect investments) managed by the management company

Compliance with the social and environmental characteristics of the Fund is evaluated on the basis of the following indicators:

ESGenius score:

The ESGenius score depicts the ESG risk profile and quality of the ESG management of the issuer. It provides a holistic view of the performance of the analysed issuer in terms of the sustainability focuses listed above.

The minimum score required for the Fund and the average score of the investments held by the Fund are both considered.

Indicator 1: Compliance with the minimum score required for the Fund expressed in per cent of the fund assets

100% of the fund assets comply with the Fund's exclusion criteria.

Indicator 2: Average score of the investments held by the Fund 61.00 of 100 (As of 02/29/2024)

Exclusion criteria:

Continuous compliance with the Fund's exclusion criteria is assessed. This verification is performed daily by the Management Company's Risk Management department.

Indicator: Compliance with the Fund's exclusion criteria 100% of the fund assets comply with the Fund's exclusion criteria.

Sustainable Development Goals:

The Management Company assesses and reports to what degree the investments held by the Fund contribute to the 17 United Nations Sustainable Development Goals (SDGs). The contributions to the individual goals and the positive and negative overall contribution to the SDGs are reported.

Indicator 1: Share of the fund assets that makes a positive contribution to each of the 17 SDGs (As of 02/29/2024)

SDG	% fund volume
No Poverty #1	0.00
No Hunger #2	0.00
Good Health and Well Being #3	1.09
Quality Education #4	0.00
Gender Equality #5	0.00
Clean Water and Sanitation #6	0.00
Affordable and Clean Energy #7	2.35
Decent Work and Economic Growth #8	0.00
Industry, Innovation and Infrastructure #9	0.00
Reducing Inequality #10	0.00
Sustainable Cities and Communities #11	0.00
Responsible Consumption and Production #12	0.00
Climate Action #13	2.35
Life Below Water #14	0.00

Life on Land #15	0.00
Peace, Justice and Strong Institutions #16	4.81
Partnerships for the Goals #17	0.00

Indicator 2: Proportion of impacts/contributions to SDGs generated by the investment fund's investments that are positive in nature:

86.48 % of the generated impacts/contributions to SDGs are positive in nature as of 02/29/2024

Indicator 3: Proportion of impacts to SDGs generated by the investment fund's investments that are negative in nature:

13.52 % of the generated impacts to SDGs are negative in nature as of 02/29/2024

A comprehensive description of the indicators, the most important contributions to the SDGs broken down by issuer, and the methodology upon which the calculation is based can be viewed on the following website:

https://www.erste-am.at/en/private-investors/sustainability/publications-and-guidelines/green-pledge#sdg-report

Carbon footprint:

The Management Company calculates the Fund's carbon footprint based on the 12-month avarage of scope 1 + 2 greenhouse gas emissions.

Indicator: Carbon footprint

The carbon footprint of the Fund amounts to 16.79 tones per 1 million EURO sales (As of 02/29/2024)

A description of the indicators and the methodology upon which the calculation is based can be viewed on the following website:

https://www.erste-am.at/en/private-investors/sustainability/responsible#co2-footprint

Water footprint:

The Management Company calculates the Fund's water footprint annually based on securities held directly in the Fund. The footprint is calculated and reported separately based on the degree of water scarcitu in the regions in which the issuers in which the Fund invests consume water.

The indicator is calculated as far as there is sufficient data in the calculation systems.

Indicator: Water footprint relative to the overall global market, broken down by regions with low, medium, and high water scarcity as of O2/29/2024 (Unit of measurement: water withdrawal in m3 / thousand USD sales)

Region	Volume
High Stress Region	23.90
Medium Stress Region	175.31
Low Stress Region	29.16

In case of subfunds, these factors are tracked based upon available look-trough data. Tracking is only guaranteed for investment funds managed by the management company.

Investments in investment funds (indirect investments) managed by external management companies

All invested investment funds managed by external management companies must be classified as either Art. 8 or Art. 9 under the Disclosure Regulation or at least comply with the requirements for good corporate governance. This does not apply to invested government bond funds.

The environmental and/or social indicators used to measure the attainment of their respective environmental and social characteristics promoted by these financial products are those declared by their respective manufacturers in compliance with the regulation.

Apart from possible certification of the sustainability process, the sustainability indicators are neither confirmed by an auditor nor verified by third parties.

...and compared to previous periods?

The above indicators performed as follows in the previous periods:

ESGenius-Score

	23/24	22/23
Compliance with the minimum score required for the Fund	100.00 %	100.00 %
Average score of the investments held by the Fund (Unit: Score 0-100)	61.00	65.00

Exclusion criteria

	23/24	22/23
Compliance with the Fund's exclusion criteria	100.00 %	100.00 %

Sustainable Development Goals - Share of the fund assets that makes a positive contribution

	23/24	22/23
No Poverty #1	0.00 %	0.00 %
No Hunger #2	0.00 %	0.00 %
Good Health and Well Being #3	1.09 %	0.00 %
Quality Education #4	0.00 %	0.00 %
Gender Equality #5	0.00 %	0.00 %
Clean Water and Sanitation #6	0.00 %	0.00 %
Affordable and Clean Energy #7	2.35 %	20.00 %
Decent Work and Economic Growth #8	0.00 %	0.00 %
Industry, Innovation and Infrastructure #9	0.00 %	0.00 %
Reducing Inequality #10	0.00 %	0.00 %
Sustainable Cities and Communities #11	0.00 %	0.00 %
Responsible Consumption and Production #12	0.00 %	0.00 %
Climate Action #13	2.35 %	20.00 %
Life Below Water #14	0.00 %	0.00 %
Life on Land #15	0.00 %	0.00 %

Peace, Justice and Strong Institutions #16	4.81%	2.00 %
Partnerships for the Goals #17	0.00 %	0.00 %

Sustainable Development Goals - Proportion of impacts/contributions to SDGs generated by the investment fund's investments

	23/24	22/23
Proportion of impacts/contributions to SDGs generated by the investment fund's investments that are positive in nature	86.48 %	100.00 %
Proportion of impacts to SDGs generated by the investment fund's investments that are negative in nature	13.52 %	0.00 %
Carbon footprint		
	23/24	22/23
Carbon footprint	16.79	22.15
Units: tons per 1 million EURO sales		
Water footprint		

	23/24	22/23
High Stress Region	23.90	5.54
Medium Stress Region	175.31	29.82
Low Stress Region	29.16	3.67

Units: water withdrawal in m3 / thousand USD sales

What were the objectives of the sustainable investments that the financial product partially made and how did the sustainable investment contribute to such objectives?

The Taxonomy-Regulation (Art. 9) identifies environmentally sustainable activities based on their contribution to the following six environmental objectives:

- Climate change mitigation;
- Climate change adaptation;
- The sustainable use and protection of water and marine resources;
- The transition to a circular economy;
- Pollution prevention and control;

The protection and restoration of biodiversity and ecosystems. An economic activity is considered environmentally sustainable if it makes a significant contribution to one or more of the six environmental objectives, does not significantly compromise any of the environmental objectives, and is carried out in compliance with the minimum safeguards set forth in Art. 18 of the Taxonomy-Regulation.

The investment fund contributes to the objectives mentioned in Art. 9 of the Taxonomy-Regulation.

Due to the insufficient data situation, it is currently not possible to make a more differentiated allocation of the contribution of the sustainable facility to the stated goals.

In the past reporting period, sustainable investments were made with social objectives, among others

Their description is discussed above.

If the disclosure of the companies in which investments are made does not readily indicate the extent to which the investments are made in environmentally sustainable business activities, data, if available, from ESG research partners is used.

Direct investments in securities and investments in investment funds (indirect investments) managed by the management company

The social and environmental objectives of the investment fund correspond to the focuses presented above. The sustainable investment process of the investment fund ensures that no investments are made in issuers that violate these criteria. In addition, security selection taking the ESGenius score into account results in issuers being preferred for the portfolio that have a lower risk of adverse impacts on the environmental and social objectives of the fund, and that make a positive environmental and/or social contribution through their exemplary management of these risks.

All issuers in which the Fund invests are analysed and selected before acquisition on the basis of a predefined sustainability process. The proprietary ESGenius process provides a comprehensive ESG analysis of each issuer based on its specific ESG risk profile and the measures taken to mitigate these risks. Based on the results of this analysis, the ESGenius rating, only those issuers that achieve a score of at least 30 of 100 possible points are eligible for investment based on an ESG-risk-analysis approach. This minimum score can be higher depending on the sector of the economy in which the issuer is active. All issuers are also evaluated for violations of the Fund's exclusion criteria. The investment universe is assessed for compliance with these criteria at least once per quarter and updated as needed. Compliance with the eligible investment universe is verified daily. Securities from issuers that no longer meet the sustainability criteria of the Fund are sold while protecting Unit-holder interests.

Moreover, social, and environmental characteristics are promoted by applying exclusion criteria.

These are available on the following website:

https://www.erste-am.at/en/private-investors/sustainability/publications-and-quidelines

The Management Company also exercises an active ownership function. Through Commitment to Issuers and the Exercise of Voting Rights in the analysed investment universe, contributions are made to the improvement of the environmental and social performance of these companies.

The focus topics of the ESG analysis, selection process, and active ownership practices are adapted to the specific ESG risk profile of each issuer.

Investments in investment funds (indirect investments) managed by external management companies

All invested investment funds managed by external management companies shall be officially classified as Art. 8 or 9 in accordance with the Disclosure Regulation by their manufacturer or at least comply with good governance rules. This is not applicable to invested government bond funds.

Therefore the objectives of the sustainable investments that these investment funds partially intends to make and the ways the sustainable investment contribute to such objectives are those defined by their respective producers.

How did the sustainable investments that the financial product partially made not cause significant harm to any environmental or social sustainable investment objective?

Direct investments in securities and investments in investment funds (indirect investments) managed by the management company

The sustainable investments, which comprise part of this financial product, do no significant harm to the environmental or social sustainable investment objectives because this financial product invests solely in issuers that have been qualified as sustainable by the Management Company based on the sustainable investment process described above. This categorisation

Principal adverse impacts are the most significant negative impacts of investment decisions on sustainability factors relating to environmental, social

and employee matters, respect for human rights, antic orruption and antibribery matter s. sets forth that issuers may have no significant adverse impacts on environmental or social factors, as such a violation would preclude an investment based on the binding ESG characteristics of this investment process.

Investments in investment funds (indirect investments) managed by external management companies

All invested investment funds managed by external management companies shall be officially classified as Art. 8 or 9 in accordance with the Disclosure Regulation by their manufacturer or at least comply with good governance rules. This is not applicable to invested government bond funds.

The sustainable investments partially made with these investment funds and how the sustainable investments partially made with these investment funds do not cause significant harm to an environmental or social sustainable investment objective are defined by their respective manufacturers.

How were the indicators for adverse impacts on sustainability factors taken into account?

Direct investments in securities and investments in investment funds (indirect investments) managed by the management company

Consideration and reduction of key adverse impacts on sustainability factors ("Principle Adverse Impact - "PAI") was performed during the reporting period through the following procedures and methods: Application of social and environmental exclusion criteria.

These can be viewed on the following website: https://www.erste-am.at/en/private-investors/sustainability/publications-and-guidelines

All PAIs from Table 1 of the RTS, that apply to the investment fund were taken into account. The investment fund also takes the following PAIs from Tables 2 and 3, Annex I of the RTS into account:

- Indicator 8 (Table 2) Exposure to areas of high water stress (share of
 investments in investee companies with sites located in areas of high water
 stress without a water management policy)
- Indicator 14 (Table 3) Number of identified cases of severe human rights issues and incidents (number of cases of severe human rights issues and incidents connected to investee companies on a weighted average basis)

In addition, all issuers in which the Fund invests are analysed and selected before acquisition on the basis of a predefined sustainability process. The proprietary ESGenius process provides a comprehensive ESG analysis of each issuer based on its specific ESG risk profile and the measures taken to mitigate these risks. Based on the results of this analysis, the ESGenius rating, only those issuers that achieve at least an ESGenius score on the predefined minimum score are eligible for investment. This minimum score can be higher depending on the sector of the economy in which the issuer is active. For investments for which no ESGenius rating is available, the application of the good governance requirements ensures that PAI is taken into account on a fundamental level.

The investment universe is assessed for compliance with these criteria at least once per quarter and updated as needed. Compliance with the eligible investment universe is verified daily. Securities from issuers that no longer meet the sustainability criteria of the Fund are sold while protecting Unit-holder interests.

During the reporting period, this led to a significant reduction in the principal adverse impacts on sustainability factors from the investments held by the Fund.

Investments in investment funds (indirect investments) managed by external management companies

All invested investment funds managed by external management companies shall be officially classified as Art. 8 or Art. 9 in accordance with the Disclosure Regulation by their manufacturer or at least comply with good governance rules. This is not applicable to invested government bond funds.

The indicators for adverse impacts on the sustainability factors were therefore taken into account in the way they were defined by the respective manufacturers.

Were sustainable investments aligned with the OECD Guidelines for Multinational Enterprises and the UN Guiding Principles on Business and Human Rights? Details: Direct investments in securities and investments in investment funds (indirect investments) managed by the management company

Sustainable investments are made by applying the exclusion criteria described above and taking into account the ESG analysis of issuers following the OECD Guidelines for Multinational Enterprises and the United Nations Guiding Principles on Business and Human Rights. Details on the relevant criteria are available on the following website: https://www.erste-am.at/en/private-investors/sustainability/publications-and-guidelines

Investments in investment funds (indirect investments) managed by external management companies

All invested mutual funds managed by external management companies must be classified as either Art. 8 or 9 under the Disclosure Regulation or at least comply with the requirements for good corporate governance. This does not apply to invested government bond funds. How the sustainable investments comply with OECD Guidelines for Multinational Enterprises and the United Nations Guiding Principles on Business and Human Rights can be found in the documents of the external management companies.

The investment process described above was reviewed and adhered to throughout the reporting period.

The EU Taxonomy sets out a "do not significant harm" principle by which Taxonomy-aligned investments should not significantly harm EU Taxonomy objectives and is accompanied by specific Union criteria.

The "do no significant harm" principle applies only to those investments underlying the financial product that take into account the Union criteria for environmentally sustainable economic activities. The investments underlying the remaining portion of this financial product do not take into account the Union criteria for environmentally sustainable economic activities.

Any other sustainable investments must also not significantly harm any environmental or social objectives.



How did this financial product consider principal adverse impacts on sustainability factors?

Direct investments in securities and investments in investment funds (indirect investments) managed by the management company

The Management Company takes into account the principal adverse impacts (PAI) on sustainability factors in the investment strategy of this Fund.

The process described here was complied with throughout the reporting period.

All climate and other environment-related indicators and indicators for social and employee, respect for human rights, anti-corruption, and anti-bribery matters as set forth in Annex I of the RTS are taken into account in principle. However, it must be noted that not every indicator is relevant for every investment made by the Fund. The investment process ensures that all environmental, social, and

corporate governance criteria that are relevant for the assessment of the respective investment are taken into account in the assessment of that investment.

In addition to taking the above indicators into account, the investment process also employs the optional indicators from Tables 2 and 3 of Annex I to the RTS where sufficient data is available

The Management Company considers the avoidance of greenhouse gas emissions, the responsible use of water, and respecting human rights to be the most important PAI.

Fundamentally, the PAI are taken into account not using quantitative requirements, but through the structured inclusion of the respective criteria in the sustainability analysis that is part of the Fund's investment process.

The most important PAI of the Fund are taken into account through multiple elements of the investment process. The following table shows the key process elements where this occurs on the basis of the Management Company's ESG toolbox.

Erste Asset Management ESG-Toolbox - PAI Consideration

			Exclusion Criteria ESG Analysis / Best in Class						act	pel		
Principal Adverse Impacts (PAI)		Minimum Criteria	Exclusions	Normsbased Screening	ESG Risk Analysis	Best in Class	Integration	Integration Engagement	Voting	Themed Funds	Focused sustainability impact	Austrian ECO label / FNG label
	Greenhouse gas emissions	✓			√			√	√			
Social & employee Environment matters	Biodiversity	✓			✓			√	√			
	Water				✓			√	√			
	Waste				✓			√	√		not applicable	
	UN Global Compact		√	✓	√			√	✓		to to	2
	OECD Guidelines for Multinational Enterprise		√	✓	✓			√	✓			
	Gender equality		√	✓	✓			√	√			
	Controversial weapons	✓										

In this, measures including the following are taken:

- 1. GHG emissions
- 2. Carbon footprint
- 3. GHG intensity of investee companies
- 4. Exposure to companies active in the fossil fuel sector
- 5. Share of non-renewable energy consumption and production
- 6. Energy consumption intensity per high impact climate sector
- 7. Activities negatively affecting biodiversity-sensitive areas
- 8. Emissions to water
- 9. Hazardous waste and radioactive waste ratio
- 10. Violations of UN Global Compact principles and Organisation for Economic Cooperation and Development (OECD) Guidelines for Multinational Enterprises
- 11. Lack of processes and compliance mechanisms to monitor compliance with UN Global Compact principles and OECD Guidelines for Multinational Enterprises
- 12. Unadjusted gender pay gap
- 13. Board gender diversity
- 14. Exposure to controversial weapons (anti-personnel mines, cluster munitions, chemical weapons and biological weapons)

Investments in investment funds (indirect investments) managed by external management companies

All invested investment funds managed by external management companies shall be officially classified as Art. 8 or Art. 9 in accordance with the Disclosure Regulation by their manufacturer or at least comply with good governance rules. This is not applicable to invested government bond funds.

Therefore, the indicators for adverse impacts on the sustainability factors were taken into account, in the way, they were defined by the respective manufacturers.



The list includes the investments constituting the greatest proportion of investments of the financial product during the reference period which is:

What were the top investments of this financial product?

Largest investments	Sector	% Assets	Country
US67066G1040 - NVIDIA CORP. DL-,001	C - MANUFACTURING	8.11	US
US5949181045 - MICROSOFT DL-,00000625	J - INFORMATION AND COMMUNICATION	8.09	US
US0378331005 - APPLE INC.	G - WHOLESALE AND RETAIL TRADE; REPAIR OF MOTOR VEHICLES AND MOTORCYCLES	7.30	US
US30303M1027 - META PLATF. A DL-,000006	J - INFORMATION AND COMMUNICATION	6.70	US
US11135F1012 - BROADCOM INC. DL-,001	C - MANUFACTURING	4.20	US
USO2079K3059 - ALPHABET INC.CL.A DL-,001	J - INFORMATION AND COMMUNICATION	4.12	US
US02079K1079 - ALPHABET INC.CL C DL-,001	J - INFORMATION AND COMMUNICATION	3.69	US
IEOOB4BNMY34 - ACCENTURE A DL-,0000225	M - PROFESSIONAL, SCIENTIFIC AND TECHNICAL ACTIVITIES	2.61	ΙE
US79466L3024 - SALESFORCE INC. DL-,001	J - INFORMATION AND COMMUNICATION	2.56	US
NL0010273215 - ASML HOLDING E0 -,09	M - PROFESSIONAL, SCIENTIFIC AND TECHNICAL ACTIVITIES	2.54	NL
US4612021034 - INTUIT INC. DL-,01	J - INFORMATION AND COMMUNICATION	2.53	US
US00724F1012 - AD0BE INC.	J - INFORMATION AND COMMUNICATION	2.31	US
US4581401001 - INTEL CORP. DL-,001	C - MANUFACTURING	2.06	US
US68389X1054 - ORACLE CORP. DL-,01	J - INFORMATION AND COMMUNICATION	1.88	US
US17275R1023 - CISCO SYSTEMS DL-,001	C - MANUFACTURING	1.78	US

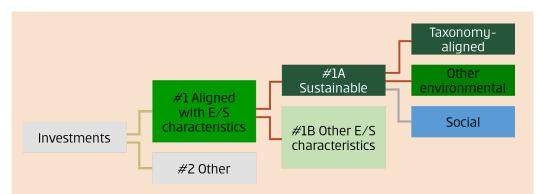


Asset allocation describes the share of

What was the proportion of sustainability-related investments?

What was the asset allocation?

investments in specific assets.



#1 Aligned with E/S characteristics includes the investments of the financial product used to attain the environmental or social characteristics promoted by the financial product.

#2 Other includes the remaining investments of the financial product which are neither aligned with the environmental or social characteristics, nor are qualified as sustainable investments.

The category #1 Aligned with E/S characteristics covers:

- The sub-category #1A Sustainable covers environmentally and socially sustainable investments.
- The sub-category **#1B Other E/S characteristics** covers investments aligned with the environmental or social characteristics that do not qualify as sustainable investments.

The investments of the financial product made to achieve the advertised environmental or social characteristics amounted to $97.48\,\%$.

During the reporting period, the Fund invested 95.51 % of the fund assets in sustainable investments in accordance with Art 2 no 17 of the Disclosure Regulation.

Of this, $10.05\,\%$ were environmentally sustainable investments in accordance with the Taxonomy-Regulation.

Other environmentally sustainable investments comprised 73.63 % of the fund assets.

95.51 % of the fund assets fulfil the characteristics of socially sustainable investments.

Investments that focus on environmental or social characteristics but are not classified as sustainable investments scored 1.97 %.

Other investments accounted for 2.52 %.

All investments must confirm with this sustainability approach at the time of purchase, and thus qualify as sustainable in the sense of the Disclosure Regulation. In the event that an investment is identified as no longer qualifying as sustainable during the regular update of the ESG analysis, it must be sold while protecting the interests of Unit-holders.

Apart from a possible certification of the sustainability process, compliance with the requirements for environmentally sustainable business activities set out in Art. 3 of the Taxonomy-Regulation is neither confirmed by an auditor nor verified by third parties.

The level of investment in environmentally sustainable business activities is measured in terms of sales revenue based on available data. This allows for better comparability (also for investors) with other indicators to show sustainability. The management company currently receives this data from third parties (research providers).

The asset allocation in previous periods was as follows:

	23/24	22/23
Environmental or social characteristics	97.48 %	97.49 %
Sustainable investments within the meaning of Article 2(17) of the Disclosure Regulation	95.51 %	96.96 %
Sustainable investments within the meaning of the Taxonomy Regulation	10.05 %	9.47 %
Other environmental sustainable investments	73.63 %	81.01 %
Socially sustainable investments	95.51 %	96.96 %
Environmental or social characteristics that are not categorised as sustainable investments	1.97 %	0.54 %
Other investments	2.52 %	2.51 %

In which economic sectors were the investments made?

Economic sectors	% Share
J - INFORMATION AND COMMUNICATION	47.81
C - MANUFACTURING	33.75
M - PROFESSIONAL, SCIENTIFIC AND TECHNICAL ACTIVITIES	7.95
G - WHOLESALE AND RETAIL TRADE; REPAIR OF MOTOR VEHICLES AND MOTORCYCLES	7.30
K - FINANCIAL AND INSURANCE ACTIVITIES	2.04
NA - NOT AVAILABLE	1.16



To what extent were the sustainable investments with an environmental objective aligned with the EU Taxonomy?

Did the financial product invest in fossil gas and/or nuclear energy related activities complying with the EU Taxonomy ?

	Yes		
		In fossil gas	In nuclear energ
X	No		

Sales from fossil gas and/or nuclear energy are not included in the taxonomy report. Only after the completion of the corresponding calculation methods by the European legislator and the complete availability of data, the disclosure of a possible share can be made.

To comply with the EU Taxonomy, the criteria for **fossil gas** include limitations on emissions and switching to renewable power or low-carbon fuels by the end of 2035. For **nuclear energy**, the criteria include comprehensivesafety and waste management rules.

Taxonomy-aligned activities are expressed as a share of:

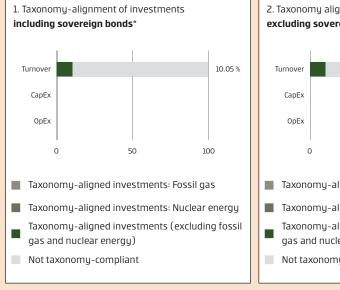
Fossil gas and/or nuclear related activities will only comply with the EU Taxonomy where they contribute to limiting climate change ("climate change mitigation") and do not significantly harm any EU Taxonomy objective - see explanatory note in the left hand margin. The full criteria for fossil gas and nuclear energy economic activities that comply with the EU Taxonomy are laid down in Commission Delegated Regulation (EU) 2022/1214.

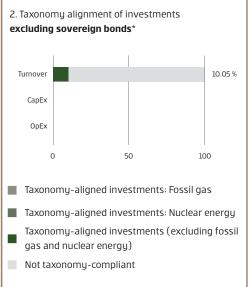
- turnover reflects the "greenness" of investee companies todau.
- capital expenditure
 (CapEx) shows the
 green investments
 made by investee
 companies,
 relevant for a
 transition to a
 green economy.
- operational expenditure (OpEx) reflects the green operational activities of investee companies.

Enabling activities directly enable other activities to make a substantial contribution to an environmental objective.

Transitional activities are activities for which low-carbon alternatives are not yet available and among others have greenhouse gas emission levels corresponding to the best performance.

The graphs below show in green the percentage of investments that were aligned with the EU Taxonomy. As there is no appropriate methodology to determine the taxonomy-alignment of sovereign bonds*, the first graph shows the Taxonomy alignment in relation to all the investments of the financial product including sovereign bonds, while the second graph shows the Taxonomy alignment only in relation to the investments of the financial product other than sovereign bonds.





* For the purpose of these graphs, 'sovereign bonds' consist of all sovereign exposures

Due to the insufficient data situation, it is currently not possible to make a more differentiated allocation of the contribution of the sustainable facility to the stated goals.

- What was the share of investments made in transitional and enabling activities?
 No data available.
- How did the percentage of investments that were aligned with the EU Taxonomy compare with previous reference periods?

The proportion of taxonomy-compliant investments in previous periods was as follows:

	23/24	22/23
Taxonomy-alignment of investments including sovereign bonds	10.05 %	9.47 %
Taxonomy alignment of investments excluding sovereign bonds	10.05 %	9.47 %

Apart from a possible certification of the sustainability process, compliance with the requirements for environmentally sustainable business activities set out in Art 3 of the Taxonomy-Regulation is neither confirmed by an auditor nor verified by third parties.

The level of investment in environmentally sustainable business activities is measured in terms of sales revenue based on available data. This allows for better comparability (also for investors)

are sustainable investments with an environmental objective that **do not take into account** the criteria for environmentally sustainable economic activities under Regulation (EU) 2020/852.

with other indicators to show sustainability. The management company currently receives this data from third parties (research providers).



What was the share of sustainable investments with an environmental objective not aligned with the EU Taxonomy?

Other environmentally sustainable investments comprised 73.63 % of the fund assets.

The Taxonomy-Regulation currently only takes into account ecologically sustainable products and services from environmental technologies that are offered commercially. Ecologically sustainable business activities in the production of goods of other economic sectors are not referenced.

The management company believes that any action should also be evaluated according to its positive or negative contribution, and that such positive contributions are essential in the transition to a climate-friendly and/or environmentally sustainable economy. The investment process of this investment fund analyzes the ecologically sustainable business conduct of all invested companies and selects those companies where an ecologically responsible economic activity is recognized, also outside of pure environmental technologies as defined by the Taxonomy-Regulation. These investments had to comply with this sustainability approach at the time of acquisition and can therefore be classified as ecologically sustainable within the meaning of the Disclosure Regulation, irrespective of their categorization as ecologically sustainable economic activities within the meaning of the Taxonomy-Regulation.



What was the share of socially sustainable investments?

95.51 % of the fund assets qualify as socially sustainable investments.



What investments were included under "other", what was their purpose and were there any minimum environmental or social safeguards?

Direct investments in securities and investments in investment funds (indirect investments) managed by the management company

Item #2 includes demand deposits, time deposits and derivatives, as well as any holdings in Article 6 investment funds eligible for investment in accordance with the Disclosure Regulation that do not correspond to the sustainable investment process of the investment fund. Demand deposits and time deposits refer to cash held as additional liquidity. Derivatives held by the investment fund are used for hedging purposes, liquidity management and as part of the investment strategy.

The achievement of the sustainable investment objective is not permanently impaired by these investments falling under item #2 and their use because these assets are currently considered either neutral from an environmental and social perspective or sustainability standards have been applied to ensure minimum social and environmental protection.

All other investments held in the Fund (# Item 1) must be qualified by the Management Company as sustainable on the basis of the predefined screening process at the time of acquisition. The application of social and environmental exclusion criteria and the proprietary ESG analysis along with the ESG-Risk-Analysis approach that is based on this analysis afford a minimum degree of comprehensive basic environmental and social protection for the entire Fund.

Investments in investment funds (indirect investments) managed by external management companies

The investment purpose of the investments included in Third Party Funds listed in Item #2 and any minimum environmental or social protections are those established and disclosed by their respective producers in accordance with the Disclosure Regulation.



What actions have been taken to meet the environmental and/or social characteristics during the reference period?

Direct investments in securities and investments in investment funds (indirect investments) managed by the management company

The investment process described above was applied in full. The ESG criteria were complied with continuously in terms of the environmental, social, and ethical exclusion criteria as well as the ESG analysis conducted via the Management Company's proprietary ESGenius model. This was ensured by the quarterly review and update of the investable universe by the responsible Responsible Investments team as well as a daily review of the investment fund by Risk Management.

The Fund is subject to the engagement policy that the Management Company has defined in accordance with Article 3g of Regulation (EU) 2007/36. This sets forth extensive focuses on environmental and social topics.

The complete engagement policy can be found on the Management Company's website: Stewardship_Policy_EN

All engagement activities undertaken by the Management Company are presented in the annual engagement reports.

These can be viewed on the following website:

https://www.erste-am.at/en/private-investors/sustainability/publications-and-quidelines#/active-ownership

The management company exercises its rights as a shareholder in accordance with its voting policy. This policy and the detailed voting behavior of the management company for the past calendar year are available on the following website:

https://cdn0.erstegroup.com/content/dam/at/eam/common/files/ESG/VotingPolicy/EAM_Voting_Policy_EN.pdf

Investments in investment funds (indirect investments) managed by external management companies

All invested investment funds managed by external management companies shall be officially classified as Art. 8 or Art. 9 in accordance with the Disclosure Regulation by their manufacturer or at least comply with good governance rules. This is not applicable to invested government bond funds.

The monitoring of environmental or social characteristics is ensured by the investment process described above as well as by the daily review of all investments in investment funds managed by external management companies by the risk management of the management company. It is assumed that the indirect investments held in investment funds managed by third party management companies are reviewed by the risk management processes of these management companies and therefore comply with all regulatory requirements.



Reference benchmarks are indexes to measure whether the financial product attains the environmental or social characteristics that they promote.

How did this financial product perform compared to the reference benchmark?

No index was assigned as a reference benchmark for the attainment of environmental and/or social characteristics.

- How does the reference benchmark differ from a broad market index?
 Not applicable
- How did this financial product perform with regard to the sustainability indicators to determine the alignment of the reference benchmark with the environmental or social characteristics promoted?

Not applicable

- How did this financial product perform compared with the reference benchmark?
 Not applicable
- How did this financial product perform compared with the broad market index?
 Not applicable

Fund Rules

ERSTE STOCK TECHNO

The Fund Rules for **ERSTE STOCK TECHNO**, jointly owned fund pursuant to the **Austrian Investment Fund Act** (**Investmentfondsgesetz**; **InvFG**) **2011** as **amended**, were approved by the Austrian Financial Market Authority (FMA).

The Fund is an undertaking for collective investment in transferable securities (UCITS) and is managed by Erste Asset Management GmbH (the "Management Company" in the following), which has its registered office in Vienna.

Article 1 Fund Units

The joint ownership of the fund assets is evidenced by certificates having the characteristics of a bearer unit.

The unit certificates are depicted in separate global certificates for each unit category. For this reason, individual unit certificates cannot be issued.

Article 2 Depositary Bank (Depositary)

The depositary bank (depositary) appointed for the Fund is Erste Group Bank AG, Vienna.

The payment offices for unit certificates are the depositary bank (depositary) and any other payment offices named in the prospectus.

Article 3 Investment Instruments and Principles

The following assets may be selected for the Fund in accordance with the InvFG.

The Fund invests predominantly, in other words at least 51% of its assets, in stocks from technology companies in the form of directly purchased individual instruments, in other words not indirectly or directly through investment funds or through derivatives.

There are no restrictions with regard to the location of the issuer's registered office. The Fund may purchase shares in companies with small market capitalisations or mid-sized market capitalisations as well as shares in large, strong, and important companies that are internationally known (blue chips).

The fund assets are invested in the following instruments in accordance with the investment focus described above.

The Fund may invest in units in investment funds with investment restrictions that deviate from those of the Fund in terms of the investment focus described above and the restrictions regarding investment instruments defined below. This will not impair compliance with the investment focus described above at any time.

a) Transferable securities

Transferable securities (including securities with embedded derivative financial instruments) comprise **at least 51**% of the fund assets.

b) Money market instruments

Money market instruments may comprise up to 49% of the fund assets.

c) Transferable securities and money market instruments

The Fund may purchase transferable securities and money market instruments that are not fully paid up as well as subscription rights for these types of instruments and other financial instruments that are not fully paid up amounting to a **maximum of 10%** of the fund assets.

Transferable securities and money market instruments may be purchased for the Fund when they meet the criteria regarding listing or trading on a regulated market or a securities exchange pursuant to the InvFG.

Transferable securities and money market instruments that do not meet the criteria described in the previous paragraph may comprise **up to 10%** of the fund assets **in total**.

d) Units in investment funds

Units in investment funds (UCITS, UCI) may comprise **up to 10**% of the fund assets per individual issue and may comprise **up to 10**% **in aggregate total**, provided that the target funds themselves (UCITS, UCI) do not invest more than **10**% of their fund assets in units of other investment funds.

e) Derivative financial instruments

Derivative financial instruments can be used as part of the investment strategy and for hedging purposes, and may comprise **up to 49**% of the fund assets.

f) Risk measurement method(s) of the Fund

The Fund applies the following risk measurement method: commitment approach

The commitment value is determined according to § 3 of the 4th FMA Regulation on Risk Calculation and Reporting of Derivative Instruments (4. Derivate-Risikoberechnungs- und MeldeV) as amended.

g) Demand deposits or deposits with the right to be withdrawn

Demand deposits and deposits with the right to be withdrawn with a maximum term of 12 months may comprise **up to 49**% of the fund assets.

There are no minimum bank balance requirements.

However, in the course of the restructuring of the fund portfolio and/or in the case of the justified expectation of impending losses experienced by transferable securities, the Fund can hold a proportion of transferable securities below the specified limit and a higher proportion of demand deposits or deposits with the right to be withdrawn with a maximum term of 12 months.

h) Acceptance of short-term loans

The Management Company may accept short-term loans for the account of the Fund **up to an amount of 10**% of the total fund assets.

i) Repurchase agreements

Does not apply.

j) Securities lending

Does not apply.

Investment instruments may only be purchased for the entire Fund and not for individual unit categories or groups of unit categories.

This does not apply to currency hedging transactions, however. Such transactions can also be concluded solely for a single unit category. Expenses and income resulting from currency hedging transactions shall be allocated solely to the respective unit category.

Article 4 Issue and Redemption Procedure

The unit value shall be calculated in the currency of the respective unit category.

The unit value is calculated at the same time as the issue and redemption price.

Issue of units and front-end surcharge

The issue price will be calculated and units issued on each Austrian exchange trading day with the exception of bank holidays.

The issue price shall be made up of the unit value plus a surcharge per unit amounting to **up to 4.0%** to cover the costs incurred by the Management Company in issuing the unit, rounded up to the next equivalent sub-unit of the currency unit specified for the respective unit category in the prospectus.

The Management Company shall be entitled to apply a sliding front-end surcharge scale at its own discretion.

There is no limit on the issue of units in principle. However, the Management Company reserves the right to temporarily or permanently suspend the issue of unit certificates.

Redemption of units and back-end commission

The redemption price will be calculated and units redeemed on each Austrian exchange trading day with the exception of bank holidays.

The redemption price is the unit value rounded down to the next equivalent sub-unit of the currency unit specified for the respective unit category in the prospectus. No back-end commission will be charged.

Upon request by the Unit-holder, his units shall be redeemed at the current redemption price in return for the unit certificate.

Article 5 Accounting Year

The accounting year of the Fund is from 15 March to 14 March.

Article 6 Unit Categories and Use of Earnings

The Fund features three different unit categories and the corresponding certificates: dividend-bearing units, non-dividend-bearing units with capital gains tax payment, and non-dividend-bearing units without capital gains tax payment, with certificates being issued for one unit each and also for fractional units.

Various unit categories may be issued for this Fund. The creation of unit categories and the issue of units of a specific category shall be decided at the discretion of the Management Company.

Use of earnings for dividend-bearing units

The earnings generated during the accounting year (interest and dividends) less all costs can be distributed as deemed appropriate by the Management Company. Dividend disbursement may be omitted in the interests of the Unit-holders. Dividends may also be disbursed at the discretion of the Management Company from earnings generated by the sale of fund assets, including subscription rights. Disbursements of fund assets and interim dividends may be paid.

The fund assets may in no case fall below the legally stipulated minimum volume for termination as a result of dividend disbursements.

The amounts shall be paid to the holders of dividend-bearing units **on or after 15 June** of the following accounting year. The remaining amount shall be carried forward.

An amount calculated in accordance with the InvFG must also be paid out **on or after 15 June** to cover the capital gains tax assessed by the tax authorities on the dividend-equivalent earnings from the fund units unless the Management Company provides suitable proof from the banks managing the corresponding securities accounts that the unit certificates can only be held by Unit-holders who are not subject to Austrian personal income tax or corporation tax or who meet the conditions for exemption from capital gains tax according to § 94 EStG at the time of payment.

Use of earnings for non-dividend-bearing units with capital gains tax payment (non-dividend-bearing units)

The earnings generated by the Fund during the accounting year less all costs will not be paid out. In the case of non-dividend-bearing units, an amount calculated in accordance with the InvFG must be paid out **on or after 15 June** to cover the capital gains tax assessed by the tax authorities on the dividend-equivalent earnings from the fund units unless the Management Company provides suitable proof from the banks managing the corresponding securities accounts that the unit certificates can only be held by Unit-holders who are not subject to Austrian personal income tax or corporation tax or who meet the conditions for exemption from capital gains tax according to § 94 EStG at the time of payment.

Use of earnings for non-dividend-bearing units without capital gains tax payment (KESt-exempt non-dividend-bearing units)

The earnings generated by the Fund during the accounting year less all costs will not be paid out. No payment pursuant to the InvFG will be made. The reference date for the exemption from KESt payment for the profit for the year for the purposes of the InvFG shall be **15 June** of the following accounting year.

The Management Company shall provide suitable proof from the banks managing the corresponding securities accounts that the unit certificates can only be held by Unit-holders who are not subject to Austrian personal income tax or corporation tax or who meet the conditions for exemption from capital gains tax according to § 94 of the Austrian Income Tax Act (Einkommensteuergesetz) at the time of payment.

If these requirements are not met at the time of payment, the amount calculated pursuant to the InvFG must be paid out by the credit institution managing the respective securities account.

Article 7 Management Fee, Compensation for Expenses, Liquidation Fee

- a) The Management Company shall receive an **annual** fee for its administrative activities amounting to **up to 1.80**% of the fund assets as calculated and accrued on the basis of the daily fund volume. The fee will be charged to the fund assets once per month.
- b) In addition to the fees to which the Management Company is entitled, an **annual fee amounting to up to 0.36**% of the fund assets as calculated and accrued on the basis of daily total fund assets can be paid from the fund assets for the services of a **third party appointed in accordance with § 28 InvFG**. The fee will be charged to the fund assets once per month.

The Management Company shall be entitled to compensation for all expenses incurred in the administration of the Fund.

The Management Company shall be entitled to apply a sliding management fee scale at its own discretion.

The costs for the introduction of new unit categories for existing investment funds shall be assessed against the unit price of the new unit categories.

Upon liquidation of the Fund, the party processing the liquidation shall receive a fee in the amount of **0.5**% of the fund assets.

Further information and details about this Fund can be found in the prospectus.

Annex to the Fund Rules

List of exchanges with official trading and organised markets

(As of October 2021)

1. Exchanges with official trading and organised markets in the Member States of the EEA as well as exchanges in European countries outside of the EEA considered to be equivalent to regulated markets

Every Member State must maintain a current list of the authorised markets within its territory. This list must be submitted to the other Member States and the Commission.

According to this provision, the Commission is required to publish a list of the regulated markets registered with it by the Member States once per year.

Because of lower entry barriers and specialisation in different trading segments, the list of "regulated markets" is subject to significant changes. For this reason, the Commission will publish an up-to-date version of the list on its official website in addition to the annual publication of a list in the Official Journal of the European Union.

1.1. The currently valid list of regulated markets can be found at

https://registers.esma.europa.eu/publication/searchRegister?core=esma_registers_upreg *

1.2. The following exchanges are included in the list of regulated markets:

1.2.1. Luxembourg: Euro MTF Luxembourg

1.3. Recognised markets in the EEA according to § 67 (2) 2 InvFG:

Markets in the EEA that have been classified as recognised markets by the competent supervisory authorities.

2. Exchanges in European countries outside of the EEA

2.1.	Bosnia and Herzegovina:	Sarajevo, Banja Luka
------	-------------------------	----------------------

2.2. Montenegro: Podgorica

2.3. Russia: Moscow Exchange

2.4. Switzerland: SIX Swiss Exchange AG, BX Swiss AG

2.5. Serbia: Belgrade

2.6. Turkey: Istanbul (only "National Market" on the stock market)

2.7. United Kingdom of Great Britain and Northern

Ireland:

Cboe Europe Equities Regulated Market – Integrated Book Segment, London Metal Exchange, Cboe Europe Equities Regulated Market – Reference Price Book Segment, Cboe Europe Equities Regulated Market – Off-Book Segment, London Stock Exchange Regulated Market (derivatives), NEX Exchange Main Board (non-equity), London Stock Exchange Regulated Market, NEX Exchange Main Board (equity), Euronext London Regulated Market, ICE FUTURES EUROPE, ICE FUTURES EUROPE – AGRICULTURAL PRODUCTS DIVISION, ICE FUTURES EUROPE – FINANCIAL PRODUCTS DIVISION, ICE FUTURES EUROPE – EQUITY PRODUCTS DIVISION, and Gibraltar Stock Exchange

3. Exchanges in non-European countries

3.1. Australia: Sydney, Hobart, Melbourne, Perth

3.2. Argentina: Buenos Aires

3.3. Brazil: Rio de Janeiro, Sao Paulo

3.4. Chile: Santiago

3.5. China: Shanghai Stock Exchange, Shenzhen Stock Exchange

3.6. Hongkong: Hongkong Stock Exchange3.7. India: Toronto, Vancouver, Montreal

3.8. Indonesia: Jakarta

^{*)} To open the list, select "Regulated market" under "Entity type" in the column on the left side of the page and then click "Search" (or "Show table columns" and "Update"). The link can be changed by the ESMA.

3.9.	Israel:	Tel Aviv
3.10.	Japan:	Tokyo, Osaka, Nagoya, Fukuoka, Sapporo
3.11.	Canada:	Toronto, Vancouver, Montreal
3.12.	Colombia:	Bolsa de Valores de Colombia
3.13.	Korea:	Korea Exchange (Seoul, Busan)
3.14.	Malaysia:	Kuala Lumpur, Bursa Malaysia Berhad
3.15.	Mexiko:	Mexiko City
3.16.	New Zealand:	•
3.17.		Wellington, Auckland Bolsa de Valores de Lima
3.18.	Peru:	
	Philippines:	Philippine Stock Exchange
3.19.	Singapore:	Singapore Stock Exchange
3.20.	South Africa:	Johannesburg
3.21.	Taiwan:	Taipei
3.22.	Thailand:	Bangkok
3.23.	USA:	New York, NYCE American, New York Stock Exchange (NYSE), Philadelphia, Chicago, Boston, Cincinnati, Nasdaq
3.24.	Venezuela:	Caracas
3.25.	Vereinigte Arab Emirates:	Abu Dhabi Securities Exchange (ADX)
_	sed markets in countries outside of the Eu	•
4.1.	Japan:	over the counter market
4.2.	Canada:	over the counter market
4.3.	Korea:	over the counter market
4.4.	Switzerland:	over the counter market of the members of the International Capital Market Association (ICMA), Zurich
4.5.	USA:	over the counter market (under the supervision of an authority such as the SEC, FINRA, etc.)
	nges with futures and options markets	
5.1.	Argentina:	Bolsa de Comercio de Buenos Aires
5.2.	Australia:	Australian Options Market, Australian Securities Exchange (ASX)
5.3.	Brazil:	Bolsa Brasiliera de Futuros, Bolsa de Mercadorias & Futuros, Rio de Janeiro Stock Exchange, Sao Paulo Stock Exchange
5.4.	Hong Kong:	Hong Kong Futures Exchange Ltd.
5.5.	Japan:	Osaka Securities Exchange, Tokyo International Financial Futures Exchange, Tokyo Stock Exchange
5.6.	Canada:	Montreal Exchange, Toronto Futures Exchange
5.7.	Korea:	Korea Exchange (KRX)
5.8.	Mexiko:	Mercado Mexicano de Derivados
5.9.	New Zealand:	New Zealand Futures & Options Exchange
5.10.	Philippines:	Manila International Futures Exchange
5.11.	Singapore:	The Singapore Exchange Limited (SGX)
5.12.	South Africa:	Johannesburg Stock Exchange (JSE), South African Futures Exchange (SAFEX)
5.13.	Turkey:	TurkDEX
5.14.	USA:	NYCE American, Chicago Board Options Exchange, Chicago Board of Trade, Chicago Mercantile Exchange, Comex, FINEX, ICE Future US Inc. New York, Nasdaq, New York Stock Exchange, Boston Options Exchange (BOX)

Note regarding the data used The sections Income Statement and Changes in Fund Assets, Statement of Assets and Liabilities and Details and Explanation of Tax Treatment in this annual report were prepared on the basis of data from the depositary bank for the Fund. The data and information provided by the depositary bank were collected with the greatest possible care and were checked solely for plausibility. Note for retail funds: Unless indicated otherwise, source: Erste Asset Management GmbH. Our languages of communication are German and English. The full prospectus as well as the complete Information for Investors pursuant to § 21 AIFMG (and any amendments to these documents) were published in accordance with the provisions of the InvFG 2011 and AIFMG in conjunction with the InvFG 2011, and the current versions can be accessed in the "Mandatory Publications" section of the website www.erste-am.com and are available free of charge at the registered office of the Investment Firm and at the head office of the depositary bank. The exact date of most recent publication of the prospectus and Information for Investors pursuant to § 21 AIFMG, the languages in which the key information documents are available, and any additional locations where the documents can be obtained can be viewed on the website www.erste-am.at.

www.erste-am.com

www.erste-am.at