



# IQAM Equity Europe RT / AT0000857750 / 085775 / IQAM Invest

Last 12/20/2024 <sup>1</sup>	Region		Branch			Type of yield	Туре	
227.64 EUR	Europe		Mixed Sectors			reinvestment	Equity Fund	d
■ IQAM Equity Europe RT—  ■ Benchmark: IX Aktien Europa E			0.3941	want of the state	20.0% 17.5% 15.0% 10.0% 7.5% 5.0% 2.5% -0.0% -2.5% -10.0% 12.5% 10.0% -7.5% -10.0% 12.5% -10.0% -7.5% -10.0% -7.5% -10.0% -7.5% -10.0% -7.5% -10.0% -7.5% -10.0% -7.5% -10.0% -7.5% -10.0% -7.5% -10.0% -7.5% -10.0% -7.5% -10.0%	Risk key figures SRI 1  Mountain-View Fund A A A A  Yearly Performa 2023 2022 2021 2020 2019	Δ	5 6 7  EDA <sup>3</sup> 74  +10.03% -18.69% +18.32% -14.22% +20.59%
Mostor data	2022		Conditions			Other figures		
Master data	Cina	ام در به ما	Conditions		F 00%	Other figures		LINTO
Fund type Category	Single fund Equity		Issue surcharge Planned administr. fee		0.00%	Minimum investment UN Savings plan		UNT 0
Sub category	Mixed S	. ,	Deposit fees			UCITS / OGAW		Yes
Fund domicile	Austria		<u> </u>			Performance fee		0.00%
Tranch volume	(12/20/2024) EUR 14.59 mill.		Ongoing charges			Redeployment fee		0.00%
Total volume	(12/20/2024) EUR 29.4		Dividends			Investment comp	pany	
Launch date	12/1	9/1989	03.07.2023		0.39 EUR			IQAM Invest
KESt report funds	Yes		01.07.2019		1.25 EUR	Franz-Josef-Straße 22, 5020, Salzbu		020, Salzburg
Business year start	01.11.		02.07.2018		1.86 EUR	Austri		Austria
Sustainability type	-		03.07.2017 1		1.14 EUR		https://v	www.iqam.com
Fund manager	Otmar Huber		01.07.2016		2.06 EUR			
Performance	1M	6	sM YTD	1Y		2Y 3Y	5Y	Since start
Performance	+1.49%	-0.24	1% +9.26%	+9.60%	+21.86	6% +0.68%	+0.30%	+495.65%
Performance p.a.	-			+9.57%	+10.3	7% +0.23%	+0.06%	+5.23%
Sharpe ratio	1.82	-0.	29 0.65	0.66	0	67 -0.20	-0.17	0.17
Volatility	9.26%	11.66	5% 10.31%	10.16%	11.2	1% 13.20%	16.27%	14.08%
Worst month	-	-2.96	6% -2.96%	-2.96%	-4.7	1% -10.12%	-22.44%	-22.44%
Best month	-	1.79		3.85%	7.5		8.52%	12.74%
Maximum loss	-2.76%	-7.37		-7.37%	-10.1		-38.12%	-

Austria, Germany, Czech Republic


<sup>1</sup> Important note on update status: The displayed date refers exclusively to the calculation of the NAV.
2 The Mountain-View Data Fund Rating calculates a computative ranking for funds using yield, volatility and trend data. For more information visit MVD Funds Rating
3 Displays the Ethical-Dynamical Ratio calculated according to standard criteria. The maximum value is 100. For more information visit EDA



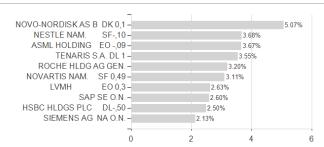


## IQAM Equity Europe RT / AT0000857750 / 085775 / IQAM Invest

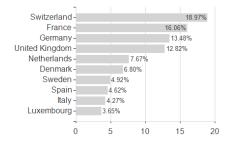
### Assessment Structure



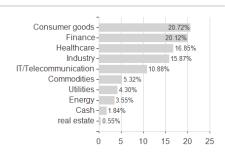
# Largest positions



## Countries Branches Currencies



20



100

