



Monega Euro-Bond / DE0005321061 / 532106 / Monega KAG

Last 10/02/2024 ¹	Region		Branch			Type of yield	Type		
46.72 EUR	Europe		Bonds: Focus F	Public Sector		paying dividend	aying dividend Fixed-Income Fund		
■ Monega Euro-Bond Bencumark: IX Anlainemeta	aaten vientiert EVIK. 0.38	M	0.27	Mary Mary Mary Mary Mary Mary Mary Mary	1% 0% -1% -2% -3% -4% -5% -6% -7% -8% -9% -10% -11% -12% -12% -15% -16% -17% -18% -19% -20%	Risk key figures SRI Mountain-View Funct A A A A A Yearly Performat 2023 2022 2021 2020 2019	Δ	5 6 7 EDA ³ 83 +4.87% -15.06% -3.77% +3.43% +4.34%	
2020	2021 2022		2023	2024	2170				
Master data			Conditions			Other figures			
Fund type	Single fund		Issue surcharge 4.00%		4.00%			UNT 0	
Category	Bonds		Planned administr. fee 0.00		0.00%	Savings plan		Yes	
Sub category	Bonds: Focus Public Sector		Deposit fees		0.05%			Yes	
Fund domicile	Germany				0.00%			0.00%	
Tranch volume	(10/02/2024) EUR 78.34 mill.		Ongoing charges		-			0.00%	
Total volume			Dividends			Investment comp	oany		
Launch date	12/4/2000		15.11.2023		79 EUR			Monega KAG	
KESt report funds			15.11.2022		0.27 EUR		Stolkgasse 25-45, 50667, Köln		
Business year start			11.11.2021	0.36 EUR				Germany	
Sustainability type			11.11.2020	0.03 EUR			https://wv	ww.monega.de	
Fund manager	Dr. Henning Schnu	Irbusch	14.11.2019	0.6	68 EUR				
Performance	1M	6	M YTD	1Y		2Y 3Y	5Y	Since start	
Performance	+1.54%	+3.27	7% +2.61%	+9.30%	+5.6	1% -9.60%	-11.00%	+64.23%	
Performance p.a.	-			+9.27%	+2.7	7% -3.31%	-2.30%	+2.10%	
Sharpe ratio	4.66	0.	86 0.06	1.47	-0	.09 -1.33	-1.27	-0.33	
Volatility	3.70%	3.93	3.88%	4.12%	5.0	2% 4.94%	4.37%	3.42%	
Worst month	-	-1.12	2% -1.12%	-1.12%	-2.9	9% -3.75%	-3.86%	-3.86%	
Best month	-	1.88	3.13%	3.13%	3.1	3% 3.21%	3.21%	3.25%	
Maximum loss	-0.52%	-1.39	9% -1.54%	-2.22%	-5.8	0% -17.92%	-20.01%	-	

Germany, Czech Republic

¹ Important note on update status: The displayed date refers exclusively to the calculation of the NAV.
2 The Mountain-View Data Fund Rating calculates a computative ranking for funds using yield, volatility and trend data. For more information visit MVD Funds Rating
3 Displays the Ethical-Dynamical Ratio calculated according to standard criteria. The maximum value is 100. For more information visit EDA

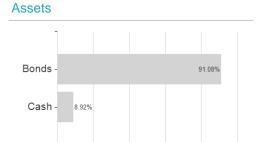


Monega Euro-Bond / DE0005321061 / 532106 / Monega KAG

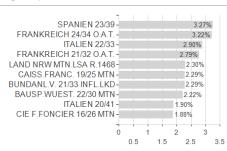
80

100

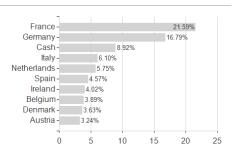
Assessment Structure



Largest positions



Countries



Issuer Duration Currencies

