



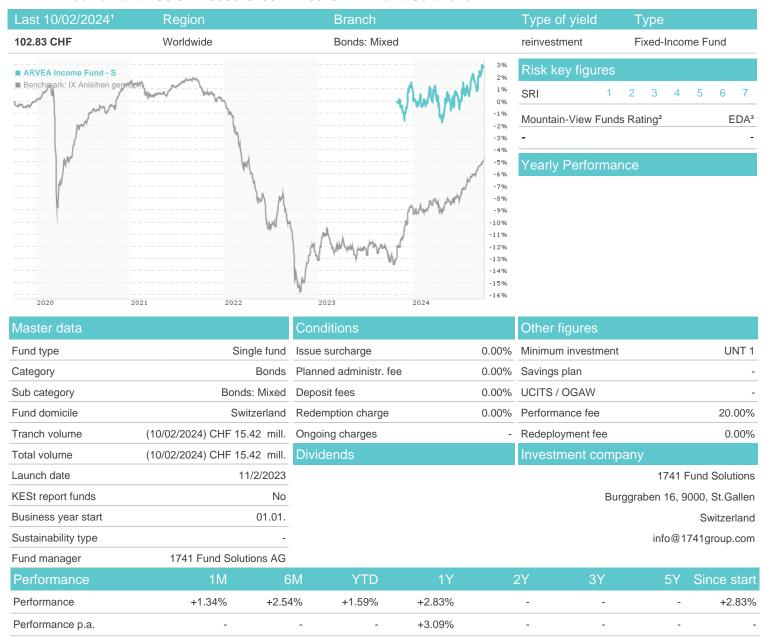
-0.03

4.47%

-2.64%

2.83%

### ARVEA Income Fund - S / CH1296082923 / ARV002 / 1741 Fund Solutions



### Distribution permission

Switzerland

Sharpe ratio

Worst month

Best month

Maximum loss

Volatility

3.48

4.30%

-0.61%

0.38

4.92%

-2.64%

1.32%

-2.28%

-0.24

4.59%

-2.64%

2.83%

-2.98%

0.00%

-2.64%

2.83%

0.00%

0.00%

0.00%

0.00%

0.00%

0.00%

0.00%

0.00%

0.00%

0.00%

0.00%

0.00%

0.00%

<sup>1</sup> Important note on update status: The displayed date refers exclusively to the calculation of the NAV.
2 The Mountain-View Data Fund Rating calculates a computative ranking for funds using yield, volatility and trend data. For more information visit MVD Funds Rating

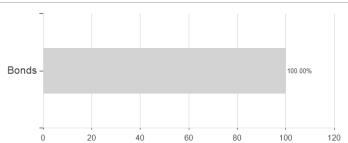
<sup>3</sup> Displays the Ethical-Dynamical Ratio calculated according to standard criteria. The maximum value is 100. For more information visit EDA




# ARVEA Income Fund - S / CH1296082923 / ARV002 / 1741 Fund Solutions

#### Assessment Structure





## Largest positions



## Countries Branches

