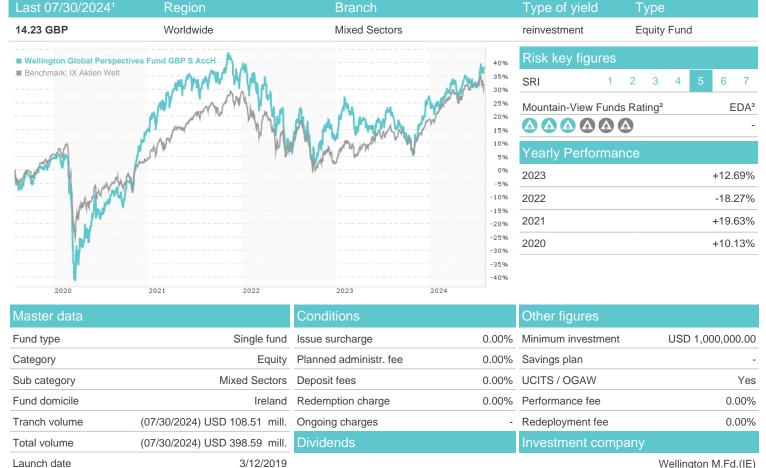




Wellington Global Perspectives Fund GBP S AccH / IE00BF8Q1123 / A2N8L6 / Wellington M.Fd.(IE)



Wellington M.Fd.(IE)

Cardinal Place, 80 Victoria Street, SW1E 5JL,

United Kingdom

https://www.wellingtonfunds.com

| Performance | 1M | 6M | YTD | 1Y | 2Y | 3Y | 5Y | Since start |
|------------------|--------|---------|--------|---------|---------|---------|---------|-------------|
| Performance | +5.58% | +10.31% | +8.89% | +11.88% | +16.04% | +4.36% | +37.43% | +42.26% |
| Performance p.a. | - | - | - | +11.88% | +7.73% | +1.43% | +6.56% | +6.76% |
| Sharpe ratio | 7.01 | 1.57 | 1.05 | 0.64 | 0.27 | -0.13 | 0.14 | 0.16 |
| Volatility | 13.46% | 11.56% | 11.72% | 12.87% | 15.20% | 16.57% | 20.70% | 20.17% |
| Worst month | - | -3.98% | -3.98% | -5.82% | -10.10% | -10.89% | -23.49% | -23.49% |
| Best month | - | 5.19% | 7.52% | 10.27% | 10.27% | 10.27% | 16.57% | 16.57% |
| Maximum loss | -2.45% | -5.44% | -5.44% | -14.54% | -17.07% | -28.49% | -44.40% | - |

Distribution permission

KESt report funds

Business year start

Sustainability type

Fund manager

Austria, Germany, Switzerland

Nο

01.01.

Kenny Abrams

¹ Important note on update status: The displayed date refers exclusively to the calculation of the NAV.
2 The Mountain-View Data Fund Rating calculates a computative ranking for funds using yield, volatility and trend data. For more information visit MVD Funds Rating

³ Displays the Ethical-Dynamical Ratio calculated according to standard criteria. The maximum value is 100. For more information visit EDA

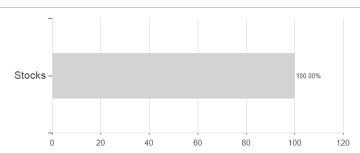




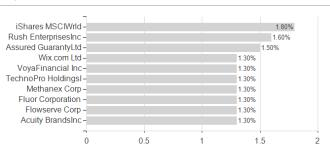
Wellington Global Perspectives Fund GBP S AccH / IE00BF8Q1123 / A2N8L6 / Wellington M.Fd.(IE)

Assessment Structure





Largest positions



Countries Branches

