



Wellington Global Credit ESG Fund CHF S AccH / IE00BYQRSR56 / A2AG1C / Wellington M.Fd.(IE)

| Last 07/03/20241 | Region | | Branch | | | Type of yield | Туре | |
|---|------------------------------|-----------------|-------------------------|--------|-----------------------------------|---|----------------|---------------------|
| 9.36 CHF | Worldwide | | Corporate Bond | s | | reinvestment | Fixed-Incor | ne Fund |
| ■ Wellington Global Credit ESG F ■ Benchmark: IX Anleihen Ettik/fbk | | | | | 8% 6% 4% | Risk key figures SRI 1 | 2 3 4 | 5 6 7 |
| Alexand N more | photogram prof | 4 | | | 2% | Mountain-View Funds | | EDA ³ 75 |
| Jan. | | 1 | | | 0% -2% | Yearly Performan | | |
| \frac{\frac{1}{2}}{2} | | - M | | Allery | -4% -6% -8% -10% -12% | 2023 | | +3.31% |
| | | M | | | | 2022 | | -16.80% |
| | | July | | | | 2021 | | -2.60% |
| | | | | | | 2020 | | +8.33% |
| | | | W. V. W. TWI TT | W | -14% | 2019 | | +8.09% |
| 2020 | 2021 20 | 022 | 2023 | 2024 | -16% | | | |
| Master data | | | Conditions | | | Other figures | | |
| Fund type | Sing | le fund | Issue surcharge | | 0.00% | Minimum investment | USD | 1,000,000.00 |
| Category | | Bonds | Planned administr. fee | | 0.00% | Savings plan | | - |
| Sub category | Corporate | Bonds | Deposit fees | | 0.00% | UCITS / OGAW | | Yes |
| Fund domicile | Ireland | | Redemption charge 0.00% | | 0.00% | Performance fee | | 0.00% |
| Tranch volume | (07/03/2024) USD 38.33 mill. | | Ongoing charges | | - | Redeployment fee | | 0.00% |
| Total volume | (07/03/2024) USD 1,1 | 138.13 mill. | Dividends | | | Investment compa | any | |
| Launch date | 12/1 | 9/2017 | | | | | | gton M.Fd.(IE) |
| KESt report funds | No | | | | | Cardinal Place, 80 Victoria Street, SW1E 5JL, London | | |
| Business year start | | 01.01. | | | | | Uı | nited Kingdom |
| Sustainability type | Ethics/e | cology | | | | https: | ://www.welling | gtonfunds.com |
| Fund manager | Louis Chabrier, Joe | Ramos | | | | | | |
| Performance | 1M | 6 | M YTD | 1Y | 4 | 2Y 3Y | 5Y | Since start |
| Performance | +0.15% | -0.26 | -0.81% | +2.45% | -3.1 | 9% -16.17% | -9.49% | -6.38% |
| Performance p.a. | - | | | +2.44% | -1.6 | 1% -5.72% | -1.97% | -1.00% |
| Sharpe ratio | -0.38 | -0. | 91 -1.14 | -0.24 | -0 | 88 -1.62 | -1.00 | -0.92 |
| Volatility | 4.99% | 4.66 | 4.66% | 5.37% | 6.0 | 7% 5.81% | 5.71% | 5.14% |
| Worst month | - | -2.25 | -2.25% | -2.50% | -4.9 | 9% -4.99% | -6.32% | -6.32% |
| Best month | - | 1.30 | 3.34% | 4.23% | 4.2 | 3% 4.23% | 5.57% | 5.57% |
| Maximum loss | -1.19% | -3.04 | -3.04% | -5.59% | -11.89 | 9% -22.70% | -22.83% | - |

Austria, Germany, Switzerland

¹ Important note on update status: The displayed date refers exclusively to the calculation of the NAV.
2 The Mountain-View Data Fund Rating calculates a computative ranking for funds using yield, volatility and trend data. For more information visit MVD Funds Rating

³ Displays the Ethical-Dynamical Ratio calculated according to standard criteria. The maximum value is 100. For more information visit EDA

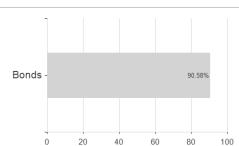


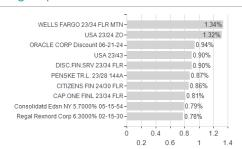


Wellington Global Credit ESG Fund CHF S AccH / IE00BYQRSR56 / A2AG1C / Wellington M.Fd.(IE)

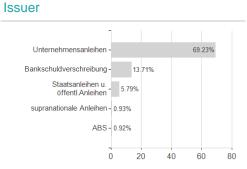


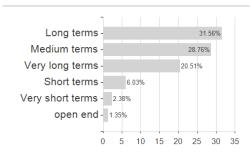
Duration

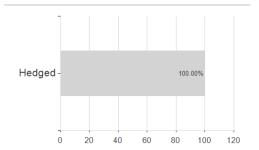












Currencies