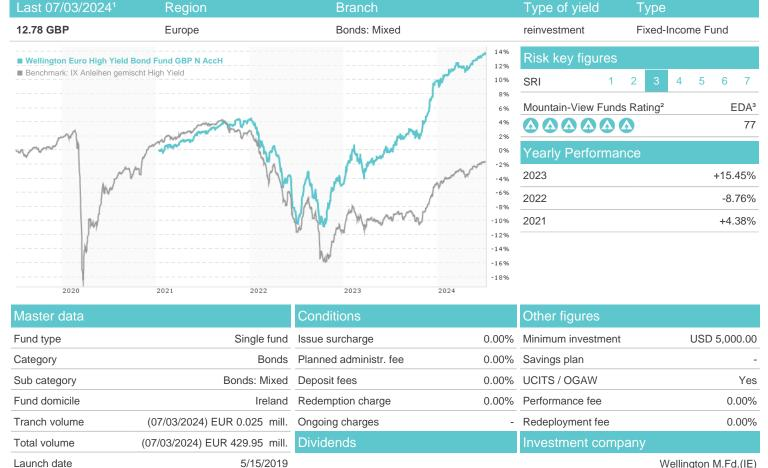




# Wellington Euro High Yield Bond Fund GBP N AccH / IE00BJLT0W07 / A2PLRD / Wellington M.Fd.(IE)



Wellington M.Fd.(IE)

Cardinal Place, 80 Victoria Street, SW1E 5JL,

United Kingdom

https://www.wellingtonfunds.com

Performance	1M	6M	YTD	1Y	2Y	3Y	5Y	Since star
Performance	+0.60%	+3.96%	+3.50%	+13.54%	+26.90%	+10.84%	-	+13.80%
Performance p.a.	-	-	-	+13.51%	+12.67%	+3.50%	-	+3.79%
Sharpe ratio	3.11	1.94	1.51	3.19	1.80	-0.04	-	0.02
Volatility	1.25%	2.26%	2.24%	3.08%	4.97%	4.88%	0.00%	4.59%
Worst month	-	-0.10%	-0.10%	-0.10%	-4.73%	-6.99%	0.00%	-6.99%
Best month	-	0.92%	2.86%	4.05%	5.78%	5.78%	0.00%	5.78%
Maximum loss	-0.18%	-1.13%	-1.13%	-1.28%	-8.05%	-14.67%	0.00%	-

## Distribution permission

KESt report funds

Business year start

Sustainability type

Fund manager

Austria, Germany, Switzerland

Nο

01.01.

Konstantin Leidman

<sup>1</sup> Important note on update status: The displayed date refers exclusively to the calculation of the NAV.
2 The Mountain-View Data Fund Rating calculates a computative ranking for funds using yield, volatility and trend data. For more information visit MVD Funds Rating


<sup>3</sup> Displays the Ethical-Dynamical Ratio calculated according to standard criteria. The maximum value is 100. For more information visit EDA





# Wellington Euro High Yield Bond Fund GBP N AccH / IE00BJLT0W07 / A2PLRD / Wellington M.Fd.(IE)


#### Assessment Structure



80

100

# Largest positions



### Countries



Issuer Duration Currencies

