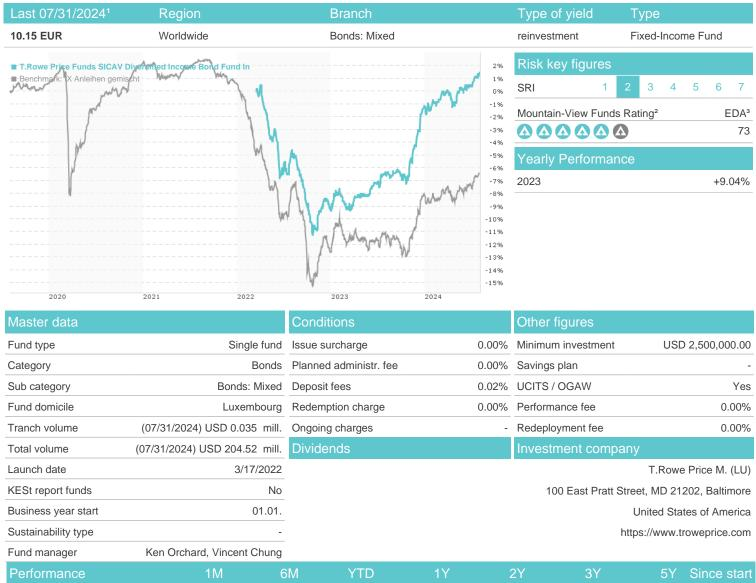




T.Rowe Price Funds SICAV Diversified Income Bond Fund In / LU1777971463 / A2JE2Y / T.Rowe Price M. (LU)



i dila managei	Neir Gronard, Vincent Griding							
Performance	1M	6M	YTD	1Y	2Y	3Y	5Y	Since start
Performance	+1.10%	+2.22%	+2.63%	+8.32%	+6.51%	-	-	+1.50%
Performance p.a.	-	-	-	+8.30%	+3.20%	-	-	+0.63%
Sharpe ratio	6.23	0.39	0.42	1.80	-0.15	-	-	-0.97
Volatility	1.69%	2.18%	2.29%	2.60%	2.81%	0.00%	0.00%	3.09%
Worst month	-	-1.00%	-1.00%	-1.00%	-2.62%	-2.90%	0.00%	-2.90%
Best month	-	1.01%	2.59%	3.21%	3.21%	3.21%	0.00%	3.21%
Maximum loss	-0.20%	-1.30%	-1.30%	-1.30%	-6.92%	0.00%	0.00%	-

Austria, Germany, Switzerland, Luxembourg

¹ Important note on update status: The displayed date refers exclusively to the calculation of the NAV.
2 The Mountain-View Data Fund Rating calculates a computative ranking for funds using yield, volatility and trend data. For more information visit MVD Funds Rating

³ Displays the Ethical-Dynamical Ratio calculated according to standard criteria. The maximum value is 100. For more information visit EDA





T.Rowe Price Funds SICAV Diversified Income Bond Fund In / LU1777971463 / A2JE2Y / T.Rowe Price M. (LU)



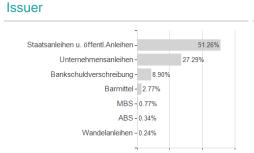
CHINA 24/29 -

USA 23/33 - 1.86%

1.99%

8

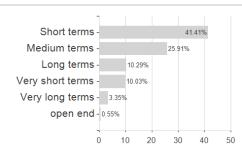
Currencies

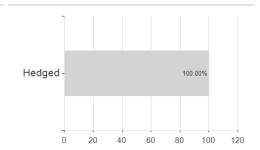


80

100

Duration





Mexico - 1.88%

10

20 30 40 50

Luxembourg - 1.63%