

baha WebStation

6

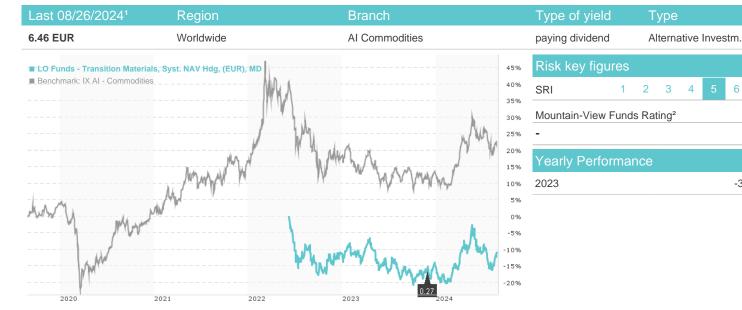
7

EDA³

-3.87%

-

LO Funds - Transition Materials, Syst. NAV Hdg, (EUR), MD / LU0866414450 / A1J957 / Lombard Odier F.(EU)



Master data		Conditions		Other figures		
Fund type	Single fund	Issue surcharge	5.00%	Minimum investment	EUR 3,000.00	
Category	Alternative Investments	Planned administr. fee	0.00%	Savings plan	-	
Sub category	AI Commodities	Deposit fees	0.00%	UCITS / OGAW		
Fund domicile	Luxembourg	Redemption charge	0.00%	Performance fee	0.00%	
Tranch volume	(08/26/2024) USD 0.156 mill.	Ongoing charges	-	Redeployment fee	0.00%	
Total volume	(08/26/2024) USD 130.18 mill.	Dividends		Investment company		
Launch date	4/25/2018	27.11.2023	0.27 EUR	Lombard Odier F.(EU)		
KESt report funds	Yes	291, route d'Arlon, L-1150, Luxembourg				
Business year start	01.10.				Luxembourg	
Sustainability type	-			https://ww	w.lombardodier.com	
Fund manager	M. Pellaud (Ph.D.), L. Joué					

Performance	1M	6M	YTD	1Y	2Y	3Y	5Y	Since start
Performance	+5.23%	+11.14%	+4.63%	+6.53%	-2.18%	-	-	-10.71%
Performance p.a.	-	-	-	+6.55%	-1.10%	-	-	-4.98%
Sharpe ratio	5.54	1.31	0.26	0.22	-0.34	-	-	-0.62
Volatility	14.21%	15.29%	14.20%	13.71%	13.45%	0.00%	0.00%	13.77%
Worst month	-	-4.05%	-4.05%	-4.05%	-7.02%	-7.02%	0.00%	-7.02%
Best month	-	6.34%	6.34%	6.34%	6.34%	6.34%	0.00%	6.34%
Maximum loss	-2.70%	-13.85%	-13.85%	-13.85%	-14.95%	0.00%	0.00%	-

Distribution permission

Austria, Germany, Switzerland, Luxembourg

1 Important note on update status: The displayed date refers exclusively to the calculation of the NAV. 2 The Mountain-View Data Fund Rating calculates a computative ranking for funds using yield, volatility and trend data. For more information visit <u>MVD Funds Rating</u>

3 Displays the Ethical-Dynamical Ratio calculated according to standard criteria. The maximum value is 100. For more information visit EDA

DISCLAIMER: The information on this page are for informational purposes only and should neither an offer to sell nor a solicitation for the purchase of the security or recommendation in favor of the security to be understood, baha GmbH assumes no liability despite thorough searches for the accuracy of the data. Funds data from: www.mountain-view.com. Fact Sheet created by: www.baha.com Created: 08/28/2024



LO Funds - Transition Materials, Syst. NAV Hdg, (EUR), MD / LU0866414450 / A1J957 / Lombard Odier F.(EU)

Investment strategy

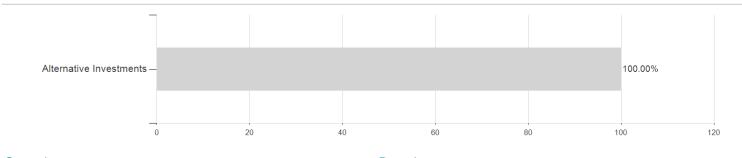
The Sub-Fund aims to replicate the performance of a proprietary index , which is a UCITS compliant index providing exposure to a broad and diversified basket of commodities. In particular, the strategy is exposed to those commodity-heavy themes that are believed to be at the forefront of the transition, such as electrification, green mobility, materials substitution as well as recycled materials. It does not invest into commodities adversely exposed to the transition such as fossil energy. The investment universe mostly includes technology related metals and biobased materials, some of which are not part of traditional benchmarks.

Investment goal

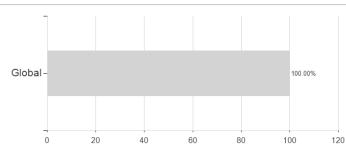
The Sub-Fund is actively managed. The Bloomberg Commodity is used for performance and internal risk indicators comparison, without implying any particular constraints to the sub-fund investments. In addition, the Bloomberg Industrial Metals Subindex Total Return may also be used for performance comparison as well as for internal risk monitoring purposes. The objective is to focus on the supply/demand chain opportunities driven by the net zero economy transition.

Assessment Structure

Assets



Countries



Branches

