



## ODDO BHF China Domestic Leaders GC / FR0011606359 / A2PEQH / ODDO BHF AM SAS

Last 11/07/2024 <sup>1</sup>	Country		Branch			Type of yield	Туре	
104.61 EUR	China		Mixed Sectors			reinvestment	Equity Fun	d
■ ODDO BHF China Dome ■ Benchmark: IX Aktien Chi	na )	M			50% 45% 40% 35% 30% 25% 10% 5% -5% -10% -15% -20% -25% -30% -35%	Risk key figures  SRI 1  Mountain-View Funds  A A A A A  Yearly Performar  2023  2022  2021  2020  2019	<b>A</b>	5 6 7  EDA <sup>3</sup> 74  -22.58% -20.03% +7.81% +5.42% +14.76%
2020	2021 2022			024		011		
Master data			Conditions			Other figures		
Fund type	Sing		Issue surcharge		4.00%	Minimum investment		EUR 100.00
Category	B.A	Equity	Planned administr. fee		0.00%	Savings plan		
Sub category	Mixed S		Deposit fees		0.00%	UCITS / OGAW		Yes
Fund domicile  Tranch volume	(11/07/2024) EUR 7.0		Redemption charge Ongoing charges		0.00%	Performance fee  Redeployment fee		0.00%
Total volume	(11/07/2024) EUR 7.0		Dividends		-	Investment comp	any	0.00%
Launch date		0/2014	Dividends			invesiment comp		BHF AM SAS
KESt report funds	9/3	No				12 Bd de la Madele		
Business year start		01.07.				12 Da de la Madel	51110, 70440, 1	France
Sustainability type		-					www.am	.oddo-bhf.com
Fund manager	Eastspring Investments (Si Limited, LU Jie, Hug	ngapore) hes Chris						
Performance	1M	61	M YTD	1Y		2Y 3Y	5Y	Since start
Performance	-5.62%	+4.00	% +9.17%	+1.58%	-15.8	9% -30.39%	-21.24%	+4.61%
Performance p.a.	-			+1.58%	-8.2	8% -11.37%	-4.66%	+0.45%
Sharpe ratio	-1.46	0.2	20 0.33	-0.06	-0	.55 -0.67	-0.38	-0.15
Volatility	36.71%	25.50	% 23.60%	22.75%	20.4	5% 21.44%	20.27%	17.46%
Worst month	-	-4.19	% -11.92%	-11.92%	-11.9	2% -11.92%	-15.77%	-15.77%
Best month	-	20.59	% 20.59%	20.59%	20.5	9% 20.59%	20.59%	20.59%
Maximum loss	-11.29%	-17.78	% -17.78%	-19.22%	-38.9	4% -46.83%	-49.09%	

Germany, Switzerland, Czech Republic


<sup>1</sup> Important note on update status: The displayed date refers exclusively to the calculation of the NAV.
2 The Mountain-View Data Fund Rating calculates a computative ranking for funds using yield, volatility and trend data. For more information visit MVD Funds Rating
3 Displays the Ethical-Dynamical Ratio calculated according to standard criteria. The maximum value is 100. For more information visit EDA



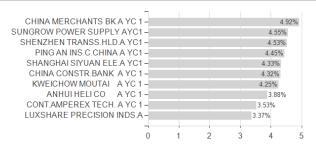


### ODDO BHF China Domestic Leaders GC / FR0011606359 / A2PEQH / ODDO BHF AM SAS

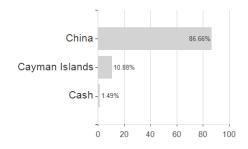
0



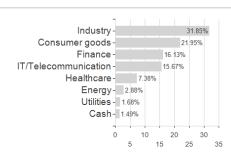
# Largest positions



Countries **Branches** Currencies



20



100

