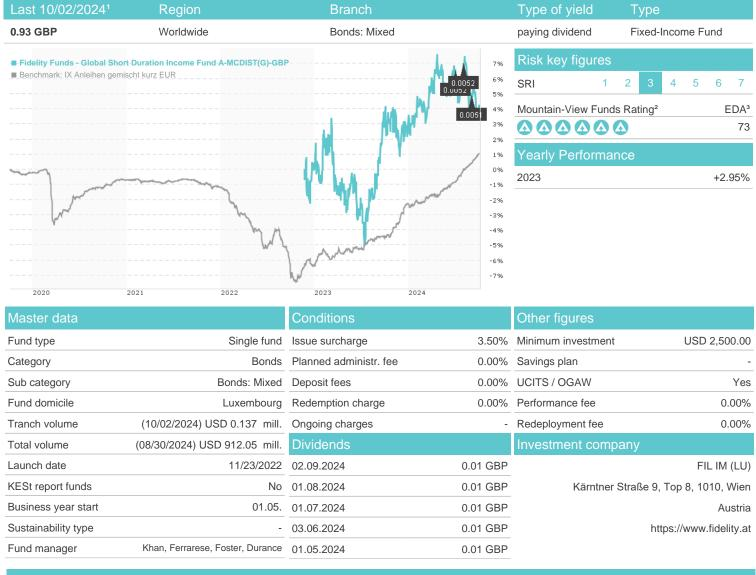




### Fidelity Funds - Global Short Duration Income Fund A-MCDIST(G)-GBP / LU2553062196 / FF0506 / FIL IM (LU)



Performance	1M	6M	YTD	1Y	2Y	3Y	5Y	Since start
Performance	-0.64%	-1.49%	+1.27%	+0.50%	-	-	-	+4.26%
Performance p.a.	-	-	-	+0.50%	-	-	-	+2.27%
Sharpe ratio	-2.25	-1.23	-0.31	-0.46	-	-	-	-0.14
Volatility	4.78%	5.03%	5.02%	5.96%	0.00%	0.00%	0.00%	7.21%
Worst month	-	-1.24%	-1.24%	-2.01%	-2.27%	0.00%	0.00%	-2.27%
Best month	-	1.38%	1.38%	1.38%	3.81%	0.00%	0.00%	3.81%
Maximum loss	-2.53%	-3.92%	-3.92%	-3.92%	0.00%	0.00%	0.00%	-

#### Distribution permission

Austria, Germany, Switzerland, Luxembourg, Czech Republic

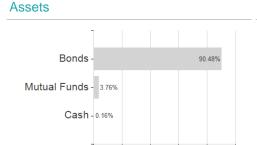
<sup>1</sup> Important note on update status: The displayed date refers exclusively to the calculation of the NAV.
2 The Mountain-View Data Fund Rating calculates a computative ranking for funds using yield, volatility and trend data. For more information visit MVD Funds Rating

<sup>3</sup> Displays the Ethical-Dynamical Ratio calculated according to standard criteria. The maximum value is 100. For more information visit EDA



## Fidelity Funds - Global Short Duration Income Fund A-MCDIST(G)-GBP / LU2553062196 / FF0506 / FIL IM (LU)



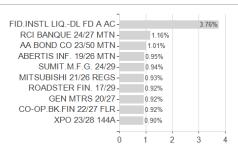


40

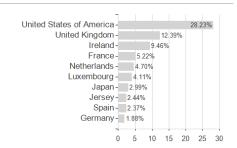
80

100

### Largest positions



#### Countries



# Issuer Duration Currencies

