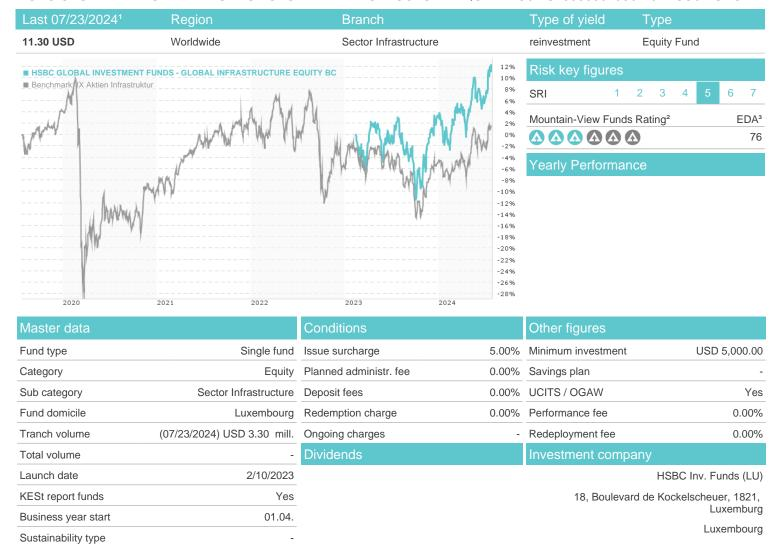




www.assetmanagement.hsbc.lu

HSBC GLOBAL INVESTMENT FUNDS - GLOBAL INFRASTRUCTURE EQUITY BC / LU2533096108 / A3D1US / HSBC



Performance	1M	6M	YTD	1Y	2Y	3Y	5Y	Since start
Performance	+4.13%	+13.25%	+7.86%	+8.61%	-	-	-	+11.25%
Performance p.a.	-	-	-	+8.61%	-	-	-	+7.68%
Sharpe ratio	5.41	2.14	0.94	0.36	-	-	-	0.30
Volatility	11.59%	11.52%	11.54%	13.69%	0.00%	0.00%	0.00%	13.21%
Worst month	-	-1.77%	-1.77%	-4.86%	-6.78%	0.00%	0.00%	-6.78%
Best month	-	4.78%	4.78%	9.23%	9.23%	0.00%	0.00%	9.23%
Maximum loss	-1.12%	-5.45%	-6.21%	-14.08%	0.00%	0.00%	0.00%	_

Distribution permission

Fund manager

Austria, Germany, Switzerland, Luxembourg

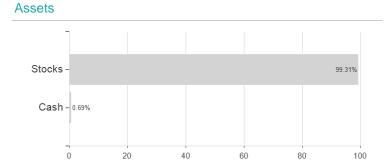
HSBC Index and Systematic Equity Portfolio Management Team

¹ Important note on update status: The displayed date refers exclusively to the calculation of the NAV.
2 The Mountain-View Data Fund Rating calculates a computative ranking for funds using yield, volatility and trend data. For more information visit MVD Funds Rating

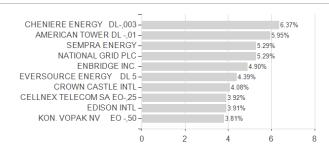
³ Displays the Ethical-Dynamical Ratio calculated according to standard criteria. The maximum value is 100. For more information visit EDA



HSBC GLOBAL INVESTMENT FUNDS - GLOBAL INFRASTRUCTURE EQUITY BC / LU2533096108 / A3D1US / HSBC



Largest positions



Countries **Branches** Currencies

