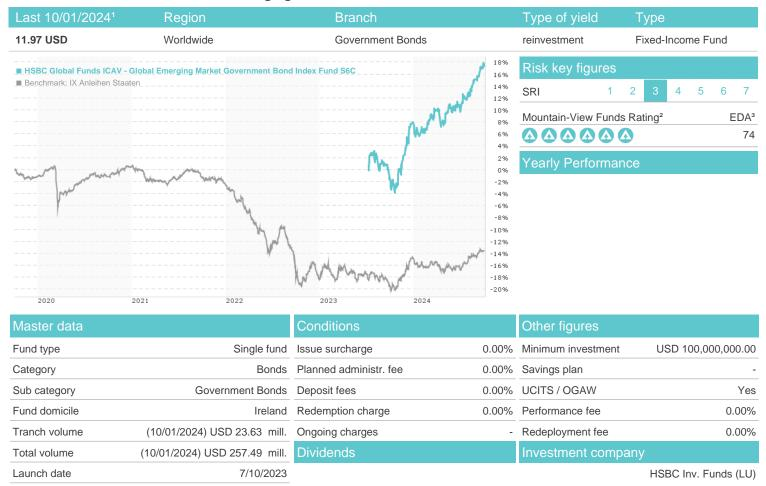




18, Boulevard de Kockelscheuer, 1821,

HSBC Global Funds ICAV - Global Emerging Market Government Bond Index Fund S6C / IE000SNDEPI0 / A3ET87 /



| Business year start | 01.01. | |
|---------------------|---------------------------|--|
| Sustainability type | _ | |
| - Custamasinty type | | |
| Fund manager | HSBC Passive Fixed Income | |

Nο

| | | Team | | | | | | |
|------------------|--------|--------|--------|---------|--------|-------|-------|-------------|
| Performance | 1M | 6M | YTD | 1Y | 2Y | 3Y | 5Y | Since start |
| Performance | +2.35% | +7.04% | +9.04% | +19.85% | - | - | - | +17.75% |
| Performance p.a. | - | - | - | +19.85% | - | - | - | +14.21% |
| Sharpe ratio | 8.35 | 2.11 | 1.67 | 2.56 | - | - | - | 1.65 |
| Volatility | 3.83% | 5.41% | 5.39% | 6.51% | 0.00% | 0.00% | 0.00% | 6.65% |
| Worst month | - | -2.06% | -2.06% | -2.06% | -2.61% | 0.00% | 0.00% | -2.61% |
| Best month | - | 2.36% | 4.17% | 6.21% | 6.21% | 0.00% | 0.00% | 6.21% |
| Maximum loss | -0.38% | -2.78% | -2.78% | -2.78% | 0.00% | 0.00% | 0.00% | - |

Distribution permission

KESt report funds

Austria, Germany, Switzerland

¹ Important note on update status: The displayed date refers exclusively to the calculation of the NAV.
2 The Mountain-View Data Fund Rating calculates a computative ranking for funds using yield, volatility and trend data. For more information visit MVD Funds Rating

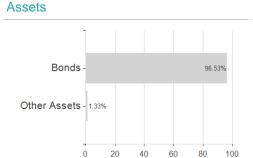
³ Displays the Ethical-Dynamical Ratio calculated according to standard criteria. The maximum value is 100. For more information visit EDA



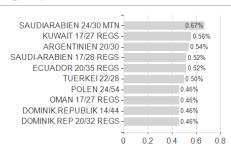


HSBC Global Funds ICAV - Global Emerging Market Government Bond Index Fund S6C / IE000SNDEPI0 / A3ET87 /

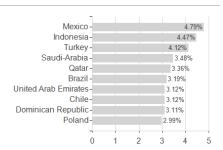
Assessment Structure



Largest positions



Countries



Issuer Duration Currencies

