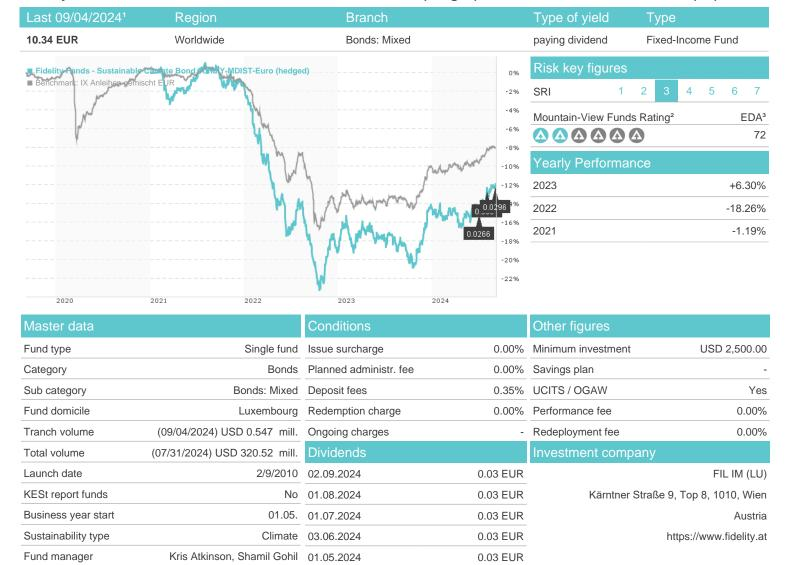




## Fidelity Funds - Sustainable Climate Bond Fund Y-MDIST-Euro (hedged) / LU0479691668 / FF0518 / FIL IM (LU)



Performance	1M	6M	YTD	1Y	2Y	3Y	5Y	Since start
Performance	+0.78%	+3.95%	+2.65%	+7.59%	+6.52%	-12.23%	-	-11.86%
Performance p.a.	-	-	-	+7.57%	+3.21%	-4.26%	-	-3.38%
Sharpe ratio	1.59	0.99	0.11	0.79	-0.04	-1.30	-	-1.23
Volatility	4.01%	4.61%	4.76%	5.21%	5.90%	5.94%	0.00%	5.56%
Worst month	-	-2.20%	-2.20%	-2.20%	-3.67%	-4.71%	0.00%	-4.71%
Best month	-	1.46%	3.63%	3.92%	4.02%	4.02%	0.00%	4.02%
Maximum loss	-0.78%	-2.54%	-3.06%	-3.32%	-7.23%	-23.86%	0.00%	-

### Distribution permission

Austria, Germany, Switzerland

<sup>1</sup> Important note on update status: The displayed date refers exclusively to the calculation of the NAV.
2 The Mountain-View Data Fund Rating calculates a computative ranking for funds using yield, volatility and trend data. For more information visit MVD Funds Rating

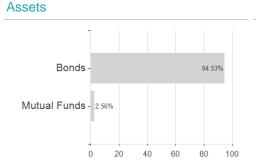
<sup>3</sup> Displays the Ethical-Dynamical Ratio calculated according to standard criteria. The maximum value is 100. For more information visit EDA



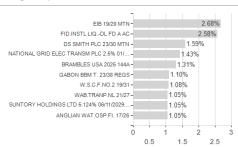
# Fidelity Funds - Sustainable Climate Bond Fund Y-MDIST-Euro (hedged) / LU0479691668 / FF0518 / FIL IM (LU)

#### Assessment Structure

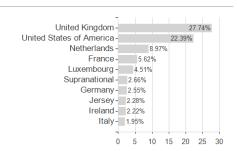
#### riococomoni Giracian



## Largest positions



### Countries



### Issuer Duration Currencies

