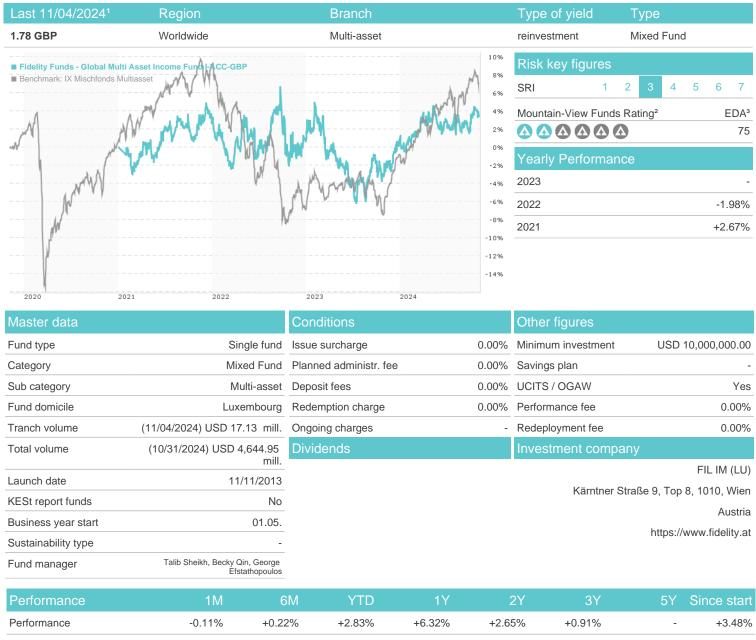




Fidelity Funds - Global Multi Asset Income Fund I-ACC-GBP / LU0987487849 / FF0498 / FIL IM (LU)



| Performance | 1M | 6M | YTD | 1Y | 2Y | 3Y | 5Y | Since start |
|------------------|--------|--------|--------|--------|---------|---------|-------|-------------|
| Performance | -0.11% | +0.22% | +2.83% | +6.32% | +2.65% | +0.91% | - | +3.48% |
| Performance p.a. | - | - | - | +6.34% | +1.31% | +0.30% | - | +0.90% |
| Sharpe ratio | -0.90 | -0.48 | 0.05 | 0.60 | -0.25 | -0.34 | - | -0.29 |
| Volatility | 4.86% | 5.52% | 5.37% | 5.47% | 7.03% | 8.07% | 0.00% | 7.56% |
| Worst month | - | -1.06% | -1.06% | -1.06% | -1.95% | -7.24% | 0.00% | -7.24% |
| Best month | - | 2.05% | 2.85% | 2.85% | 2.85% | 3.70% | 0.00% | 3.70% |
| Maximum loss | -1.06% | -3.00% | -3.00% | -3.00% | -10.56% | -12.02% | 0.00% | - |

Distribution permission

Austria, Germany, Switzerland, Luxembourg, Czech Republic

¹ Important note on update status: The displayed date refers exclusively to the calculation of the NAV.

² The Mountain-View Data Fund Rating calculates a computative ranking for funds using yield, volatility and trend data. For more information visit MVD Funds Rating



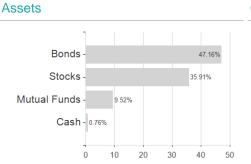


Fidelity Funds - Global Multi Asset Income Fund I-ACC-GBP / LU0987487849 / FF0498 / FIL IM (LU)

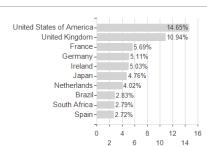
3 Displays the Ethical-Dynamical Ratio calculated according to standard criteria. The maximum value is 100. For more information visit EDA

Assessment Structure

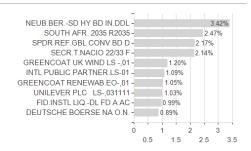




Countries



Largest positions



Issuer Duration Currencies

