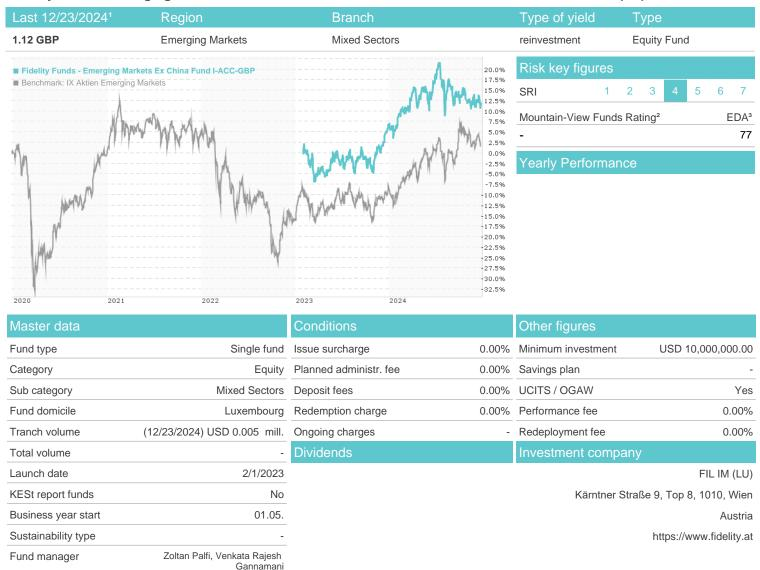




Fidelity Funds - Emerging Markets Ex China Fund I-ACC-GBP / LU2577109718 / A3D6GD / FIL IM (LU)



| Performance | 1M | 6M | YTD | 1Y | 2Y | 3Y | 5Y | Since start |
|------------------|--------|---------|---------|---------|--------|-------|-------|-------------|
| Performance | -1.84% | -4.03% | +4.97% | +5.57% | - | - | - | +11.90% |
| Performance p.a. | - | - | - | +5.60% | - | - | - | +6.12% |
| Sharpe ratio | -2.04 | -0.84 | 0.19 | 0.24 | - | - | - | 0.29 |
| Volatility | 11.92% | 12.73% | 12.03% | 11.97% | 0.00% | 0.00% | 0.00% | 11.65% |
| Worst month | - | -3.20% | -3.20% | -3.20% | -3.93% | 0.00% | 0.00% | -3.93% |
| Best month | - | 6.26% | 6.26% | 6.26% | 6.26% | 0.00% | 0.00% | 6.26% |
| Maximum loss | -2.81% | -10.21% | -10.21% | -10.21% | 0.00% | 0.00% | 0.00% | - |

Distribution permission

Austria, Switzerland, Luxembourg

¹ Important note on update status: The displayed date refers exclusively to the calculation of the NAV.

² The Mountain-View Data Fund Rating calculates a computative ranking for funds using yield, volatility and trend data. For more information visit MVD Funds Rating

³ Displays the Ethical-Dynamical Ratio calculated according to standard criteria. The maximum value is 100. For more information visit EDA





Fidelity Funds - Emerging Markets Ex China Fund I-ACC-GBP / LU2577109718 / A3D6GD / FIL IM (LU)

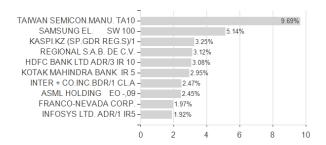
Assessment Structure

Assets

Stocks - 96.81% Cash - 2.49% Mutual Funds - 0.70%

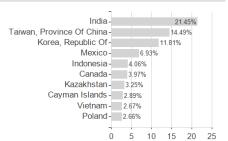
40

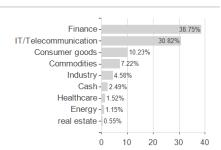
Largest positions



Currencies

Countries





100

Branches

