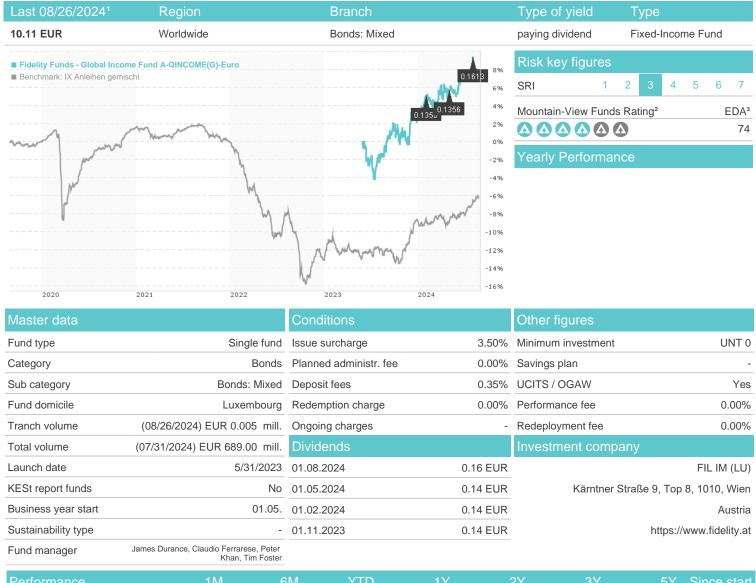




Fidelity Funds - Global Income Fund A-QINCOME(G)-Euro / LU2628386414 / FF0421 / FIL IM (LU)



| Performance | 1M | 6M | YTD | 1Y | 2Y | 3Y | 5Y | Since start |
|------------------|--------|--------|--------|--------|--------|-------|-------|-------------|
| Performance | -0.89% | +2.71% | +3.87% | +7.29% | - | - | - | +6.85% |
| Performance p.a. | - | - | - | +7.31% | - | - | - | +5.48% |
| Sharpe ratio | -2.39 | 0.42 | 0.52 | 0.69 | - | - | - | 0.35 |
| Volatility | 5.65% | 4.71% | 4.78% | 5.54% | 0.00% | 0.00% | 0.00% | 5.64% |
| Worst month | - | -1.75% | -1.75% | -1.75% | -2.10% | 0.00% | 0.00% | -2.10% |
| Best month | - | 2.07% | 2.07% | 2.07% | 2.07% | 0.00% | 0.00% | 2.07% |
| Maximum loss | -2.42% | -2.42% | -2.42% | -2.42% | 0.00% | 0.00% | 0.00% | - |

Distribution permission

Austria, Germany, Switzerland, Luxembourg

¹ Important note on update status: The displayed date refers exclusively to the calculation of the NAV.
2 The Mountain-View Data Fund Rating calculates a computative ranking for funds using yield, volatility and trend data. For more information visit MVD Funds Rating

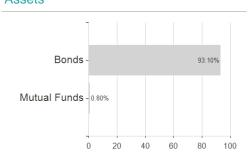
³ Displays the Ethical-Dynamical Ratio calculated according to standard criteria. The maximum value is 100. For more information visit EDA

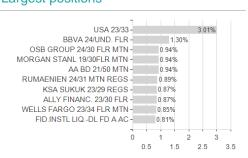


Fidelity Funds - Global Income Fund A-QINCOME(G)-Euro / LU2628386414 / FF0421 / FIL IM (LU)

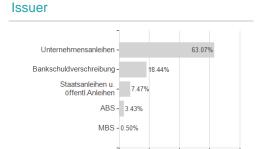
Assessment Structure Assets Largest positions Countries

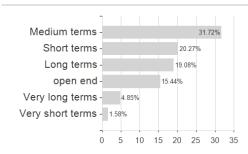
Duration

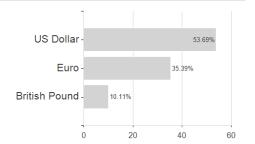












Currencies