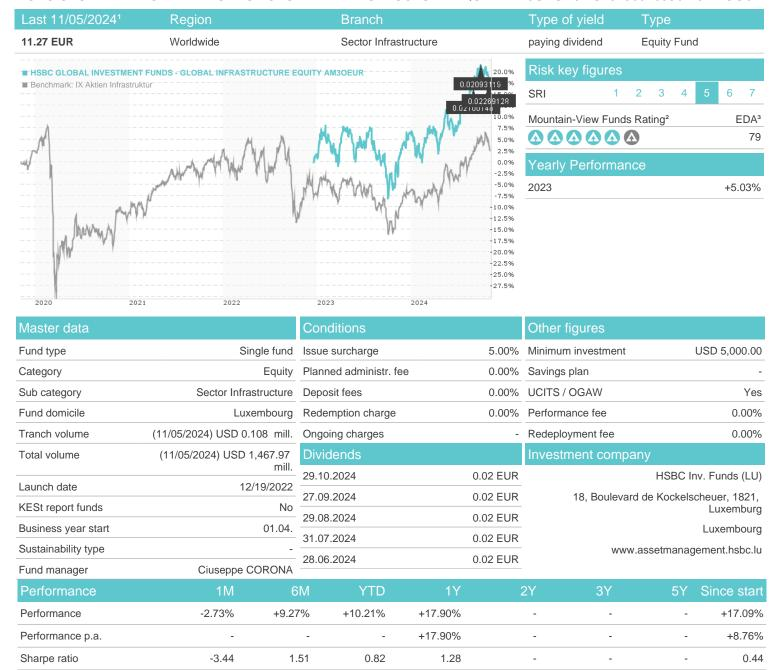




HSBC GLOBAL INVESTMENT FUNDS - GLOBAL INFRASTRUCTURE EQUITY AM30EUR / LU2545637659 / A3EMGG /



Distribution permission

Volatility

Worst month

Best month

Maximum loss

Austria, Germany, Switzerland, Czech Republic

9.43%

-3.52%

10.80%

-2.47%

6.03%

-5.20%

11.11%

-2.47%

6.03%

-6.48%

11.60%

-2.47%

8.87%

-6.48%

0.00%

-7.05%

8.87%

0.00%

0.00%

0.00%

0.00%

0.00%

0.00%

0.00%

0.00%

0.00%

12.89%

-7.05%

8.87%

¹ Important note on update status: The displayed date refers exclusively to the calculation of the NAV.
2 The Mountain-View Data Fund Rating calculates a computative ranking for funds using yield, volatility and trend data. For more information visit MVD Funds Rating

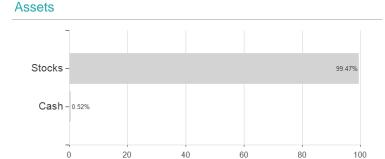
³ Displays the Ethical-Dynamical Ratio calculated according to standard criteria. The maximum value is 100. For more information visit EDA



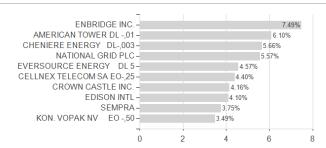


HSBC GLOBAL INVESTMENT FUNDS - GLOBAL INFRASTRUCTURE EQUITY AM30EUR / LU2545637659 / A3EMGG /

Assessment Structure



Largest positions



Countries Branches Currencies

