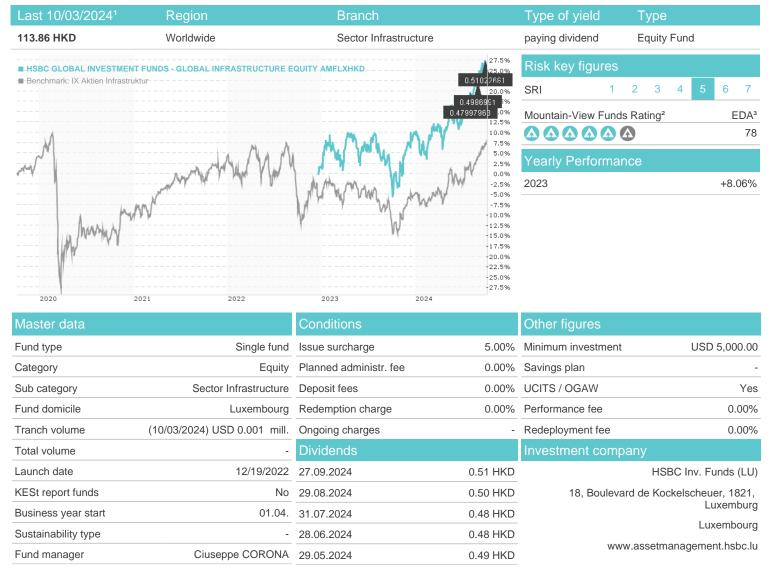




HSBC GLOBAL INVESTMENT FUNDS - GLOBAL INFRASTRUCTURE EQUITY AMFLXHKD / LU2495998671 / A3EMLF /



Performance	1M	6M	YTD	1Y	2Y	3Y	5Y	Since start
Performance	+1.84%	+12.69%	+14.35%	+31.56%	-	-	-	+25.46%
Performance p.a.	-	-	-	+31.46%	-	-	-	+13.52%
Sharpe ratio	2.10	2.09	1.44	2.17	-	-	-	0.79
Volatility	10.31%	11.35%	11.25%	13.04%	0.00%	0.00%	0.00%	13.01%
Worst month	-	-1.38%	-1.73%	-1.76%	-7.10%	0.00%	0.00%	-7.10%
Best month	-	6.27%	6.27%	8.95%	8.95%	0.00%	0.00%	8.95%
Maximum loss	-1.71%	-4.96%	-6.16%	-6.16%	0.00%	0.00%	0.00%	-

Distribution permission

Austria, Germany, Switzerland, Czech Republic

¹ Important note on update status: The displayed date refers exclusively to the calculation of the NAV.
2 The Mountain-View Data Fund Rating calculates a computative ranking for funds using yield, volatility and trend data. For more information visit MVD Funds Rating

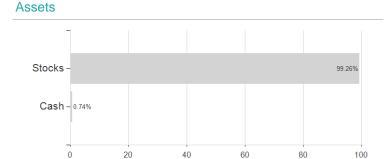
³ Displays the Ethical-Dynamical Ratio calculated according to standard criteria. The maximum value is 100. For more information visit EDA



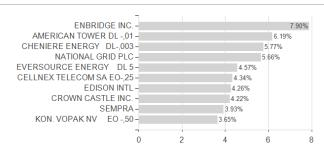


HSBC GLOBAL INVESTMENT FUNDS - GLOBAL INFRASTRUCTURE EQUITY AMFLXHKD / LU2495998671 / A3EMLF /

Assessment Structure



Largest positions



Countries Branches Currencies

