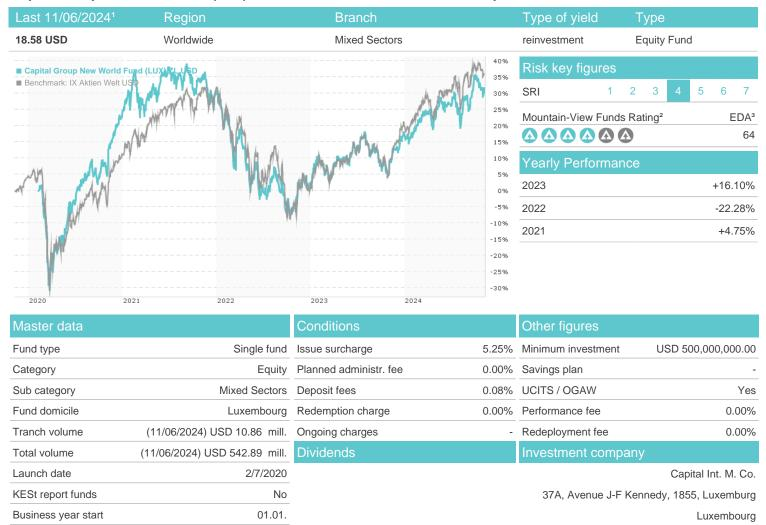




https://www.capitalgroup.com

Capital Group New World Fund (LUX) ZL USD / LU2099831849 / A2PZJR / Capital Int. M. Co.



Performance	1M	6M	YTD	1Y	2Y	3Y	5Y	Since start
Performance	-3.18%	+4.44%	+11.06%	+19.72%	+33.86%	-3.43%	-	+31.12%
Performance p.a.	-	-	-	+19.66%	+15.70%	-1.16%	-	+5.87%
Sharpe ratio	-3.23	0.47	0.86	1.46	1.04	-0.27	-	0.16
Volatility	11.02%	12.52%	11.73%	11.39%	12.23%	15.40%	0.00%	17.31%
Worst month	-	-4.19%	-4.19%	-4.19%	-4.19%	-8.46%	-15.38%	-15.38%
Best month	-	4.14%	4.56%	7.53%	10.71%	10.71%	12.09%	12.09%
Maximum loss	-4.64%	-8.39%	-8.39%	-8.39%	-11.72%	-32.58%	0.00%	-

Distribution permission

Sustainability type

Fund manager

Austria, Germany, Switzerland, Czech Republic

Freer, Hochstetler, Justus, Kawaja, Kwan, Lovelace, Phanaphat, Shiraishi, Spence, Tani,

Thompson. Thomsen

¹ Important note on update status: The displayed date refers exclusively to the calculation of the NAV.
2 The Mountain-View Data Fund Rating calculates a computative ranking for funds using yield, volatility and trend data. For more information visit MVD Funds Rating





Capital Group New World Fund (LUX) ZL USD / LU2099831849 / A2PZJR / Capital Int. M. Co.

Investment strategy

The fund invests primarily in common stocks of companies with significant exposure to countries with developing economies and/or markets. Many of these countries may be referred to as emerging countries or emerging markets. The fund may also invest in debt securities of issuers, including issuers of lower rated bonds (rated Ba1 or below and BB+ or below by Nationally Recognized Statistical Ratings Organizations designated by the investment adviser or unrated but determined by the investment adviser to be of equivalent quality), with exposure to these countries.

Investment goal

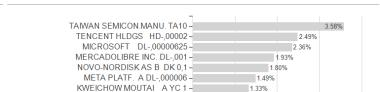
Countries

The fund's investment objective is long-term capital appreciation.

Assessment Structure

Assets

Stocks - 93.33% Cash - 3.34% Bonds - 2.92% 0 20 40 60 80 100



DI - 001


BROADCOM INC. DL-,001 -

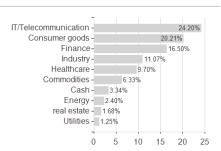
NU HLDGS CL.A DL-.000066 -

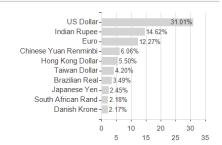
NVIDIA CORP

Branches Currencies

Largest positions







1.30%

1.28%

1 28%