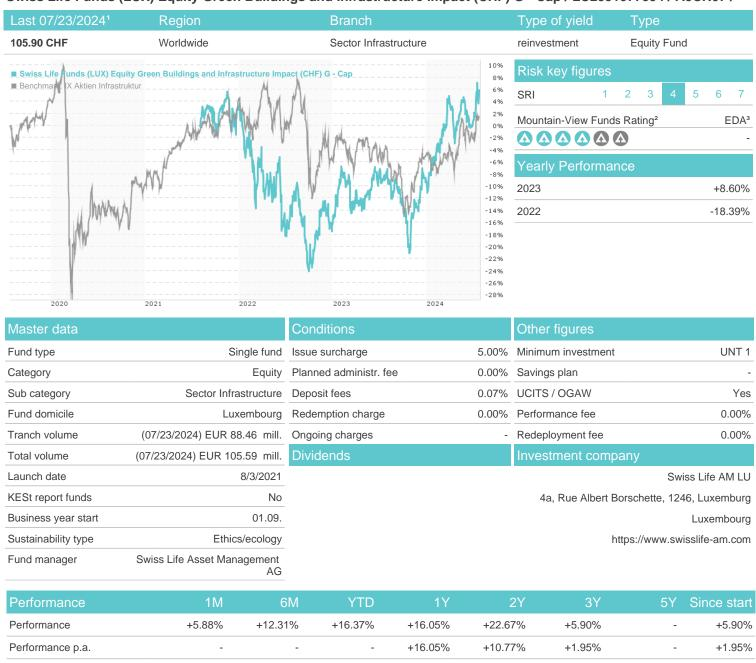




# Swiss Life Funds (LUX) Equity Green Buildings and Infrastructure Impact (CHF) G - Cap / LU2351077594 / A3CR07 /



| Performance      | 1M     | 6M      | YTD     | 1Y      | 2Y      | 3Y      | 5Y    | Since start |
|------------------|--------|---------|---------|---------|---------|---------|-------|-------------|
| Performance      | +5.88% | +12.31% | +16.37% | +16.05% | +22.67% | +5.90%  | -     | +5.90%      |
| Performance p.a. | -      | -       | -       | +16.05% | +10.77% | +1.95%  | -     | +1.95%      |
| Sharpe ratio     | 7.36   | 1.78    | 2.21    | 0.93    | 0.49    | -       | -     | -0.11       |
| Volatility       | 13.79% | 12.65%  | 12.53%  | 13.35%  | 14.50%  | 0.00%   | 0.00% | 16.16%      |
| Worst month      | -      | -4.22%  | -4.22%  | -7.59%  | -10.67% | -11.35% | 0.00% | -11.35%     |
| Best month       | -      | 6.90%   | 6.90%   | 6.90%   | 8.53%   | 8.53%   | 0.00% | 8.53%       |
| Maximum loss     | -3.17% | -7.53%  | -7.53%  | -14.98% | -16.14% | 0.00%   | 0.00% | -           |

Germany, Switzerland, Luxembourg

<sup>1</sup> Important note on update status: The displayed date refers exclusively to the calculation of the NAV.
2 The Mountain-View Data Fund Rating calculates a computative ranking for funds using yield, volatility and trend data. For more information visit MVD Funds Rating



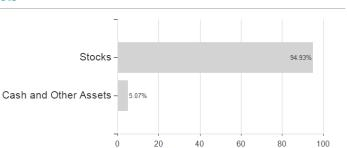


# Swiss Life Funds (LUX) Equity Green Buildings and Infrastructure Impact (CHF) G - Cap / LU2351077594 / A3CR07 /

3 Displays the Ethical-Dynamical Ratio calculated according to standard criteria. The maximum value is 100. For more information visit EDA

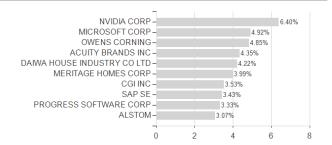
### Assessment Structure

## Assets



# Largest positions

**Branches** 



## Countries

