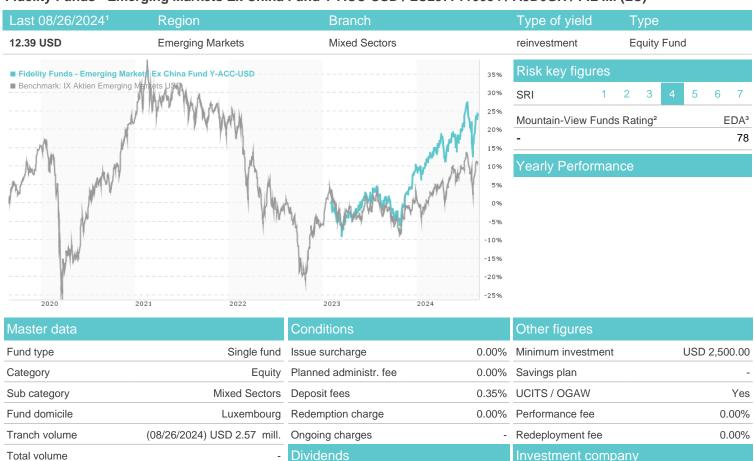




Fidelity Funds - Emerging Markets Ex China Fund Y-ACC-USD / LU2577110054 / A3D6GH / FIL IM (LU)



	FIL IM (LU)
Kärntner Straße 9, Top 8	, 1010, Wien

Austria

https://www.fidelity.at

Performance	1M	6M	YTD	1Y	2Y	3Y	5Y	Since start
Performance	+2.40%	+9.74%	+12.53%	+23.04%	-	-	-	+23.90%
Performance p.a.	-	-	-	+23.11%	-	-	-	+14.65%
Sharpe ratio	1.30	1.15	1.18	1.45	-	-	-	0.85
Volatility	22.01%	14.74%	13.89%	13.54%	0.00%	0.00%	0.00%	13.13%
Worst month	-	-1.45%	-1.45%	-4.65%	-4.65%	0.00%	0.00%	-4.65%
Best month	-	5.46%	6.27%	10.37%	10.37%	0.00%	0.00%	10.37%
Maximum loss	-7.62%	-11.53%	-11.53%	-11.53%	0.00%	0.00%	0.00%	-

Distribution permission

Launch date

KESt report funds

Business year start

Sustainability type

Fund manager

Austria, Switzerland, Luxembourg

2/1/2023

Yes

01.05.

Pearce

Zoltan Palfi, Mohit Mandhana, Rob

Important note on update status: The displayed date refers exclusively to the calculation of the NAV.

² The Mountain-View Data Fund Rating calculates a computative ranking for funds using yield, volatility and trend data. For more information visit MVD Funds Rating

³ Displays the Ethical-Dynamical Ratio calculated according to standard criteria. The maximum value is 100. For more information visit EDA

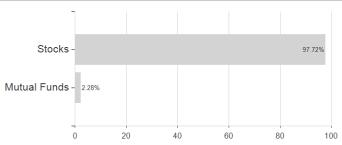



Fidelity Funds - Emerging Markets Ex China Fund Y-ACC-USD / LU2577110054 / A3D6GH / FIL IM (LU)

Assessment Structure

riososomoni Strastan







Countries Branches Currencies

