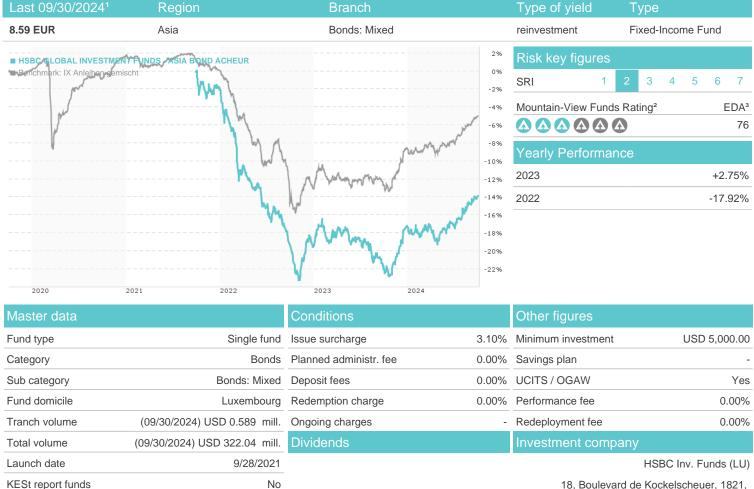




HSBC GLOBAL INVESTMENT FUNDS - ASIA BOND ACHEUR / LU1436995879 / HGIF47 / HSBC Inv. Funds (LU)



			`	′
Paulovard a	٦,	Vaalralaahauar	1001	

18, Boulevard de Kockelscheuer, 1821, Luxemburg

Luxembourg

www.assetmanagement.hsbc.lu

Performance	1M	6M	YTD	1Y	2Y	3Y	5Y	Since start
Performance	+1.03%	+4.54%	+4.07%	+10.89%	+7.01%	-13.81%	-	-13.84%
Performance p.a.	-	-	-	+10.95%	+3.46%	-4.83%	-	-4.83%
Sharpe ratio	3.44	1.71	0.60	1.95	0.03	-1.73	-	-1.73
Volatility	2.78%	3.53%	3.64%	3.93%	4.48%	4.71%	0.00%	4.71%
Worst month	-	-2.10%	-2.10%	-2.10%	-4.74%	-4.74%	0.00%	-4.74%
Best month	-	1.53%	2.94%	3.83%	3.83%	3.83%	0.00%	3.83%
Maximum loss	-0.30%	-2.02%	-2.74%	-2.74%	-7.64%	-23.30%	0.00%	-

Distribution permission

Business year start

Sustainability type

Fund manager

Austria, Germany, Switzerland, Luxembourg, Czech Republic

01.04.

Alfred Mui, Ming Leap

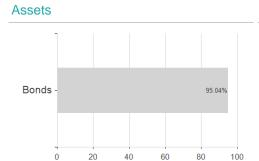
¹ Important note on update status: The displayed date refers exclusively to the calculation of the NAV.
2 The Mountain-View Data Fund Rating calculates a computative ranking for funds using yield, volatility and trend data. For more information visit MVD Funds Rating

³ Displays the Ethical-Dynamical Ratio calculated according to standard criteria. The maximum value is 100. For more information visit EDA




HSBC GLOBAL INVESTMENT FUNDS - ASIA BOND ACHEUR / LU1436995879 / HGIF47 / HSBC Inv. Funds (LU)

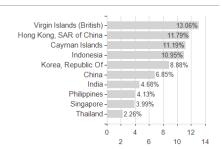
Assessment Structure



Largest positions



Countries



Issuer Duration Currencies

