



10, rue Edward Steichen, 2540, Luxemburg

https://www.bnpparibas-am.com

0.00%

Luxemboura

AMSelect Robeco Gl.Cred.Inc.P. / LU2412112661 / A3DLC0 / BNP PARIBAS AM (LU)

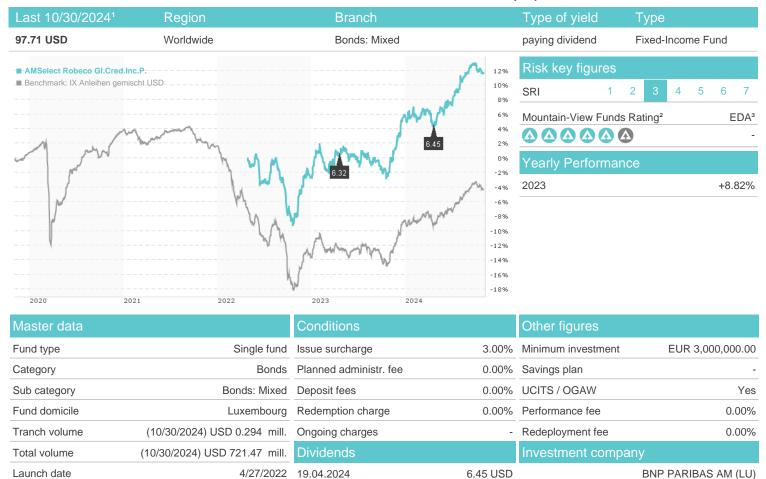
No

-1.22%

01.01.

WATTS Nick

18.04.2023



| Performance | 1M | 6M | YTD | 1Y | 2Y | 3Y | 5Y | Since start |
|------------------|--------|--------|--------|---------|---------|--------|-------|-------------|
| Performance | -0.91% | +6.71% | +5.45% | +13.92% | +21.15% | - | - | +11.74% |
| Performance p.a. | - | - | - | +13.88% | +10.07% | - | - | +4.52% |
| Sharpe ratio | -5.26 | 3.05 | 0.90 | 2.40 | 1.36 | - | - | 0.27 |
| Volatility | 2.59% | 3.52% | 3.97% | 4.53% | 5.16% | 0.00% | 0.00% | 5.43% |
| Worst month | - | -1.86% | -1.86% | -1.86% | -2.42% | -5.64% | 0.00% | -5.64% |
| Best month | - | 2.20% | 3.51% | 4.33% | 4.77% | 4.77% | 0.00% | 4.77% |

-2.48%

-2.48%

6.32 USD

-4.64%

0.00%

Distribution permission

KESt report funds

Business year start

Sustainability type

Fund manager

Maximum loss

Germany, Switzerland, Luxembourg, Czech Republic

-1.15%

¹ Important note on update status: The displayed date refers exclusively to the calculation of the NAV.
2 The Mountain-View Data Fund Rating calculates a computative ranking for funds using yield, volatility and trend data. For more information visit MVD Funds Rating

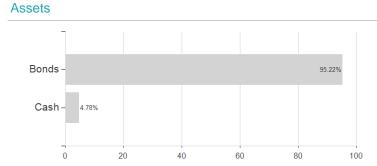
³ Displays the Ethical-Dynamical Ratio calculated according to standard criteria. The maximum value is 100. For more information visit EDA



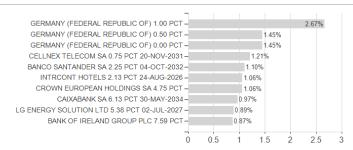


AMSelect Robeco Gl.Cred.Inc.P. / LU2412112661 / A3DLC0 / BNP PARIBAS AM (LU)





Largest positions



Countries Rating Currencies

