



# Evergreen Sust.Wo.St.E / DE000A3DQ2Z2 / A3DQ2Z / Universal-Investment



| Master data         |                             | Conditions             |       | Other figures      |                     |  |
|---------------------|-----------------------------|------------------------|-------|--------------------|---------------------|--|
| Fund type           | Single fund                 | Issue surcharge        | 3.00% | Minimum investment | UNT 0               |  |
| Category            | Equity                      | Planned administr. fee | 0.00% | Savings plan       | -                   |  |
| Sub category        | Mixed Sectors               | Deposit fees           | 0.04% | UCITS / OGAW       | Yes                 |  |
| Fund domicile       | Germany                     | Redemption charge      | 0.00% | Performance fee    | 0.00%               |  |
| Tranch volume       | (08/26/2024) EUR 2.85 mill. | Ongoing charges        | -     | Redeployment fee   | 0.00%               |  |
| Total volume        | (08/26/2024) EUR 2.87 mill. | Dividends              |       | Investment company |                     |  |
| Launch date         | 11/30/2022                  |                        |       | U                  | niversal-Investment |  |
| KESt report funds   | No                          |                        |       |                    |                     |  |
| Business year start | 01.10.                      |                        |       | Main               |                     |  |

| -                   |                |
|---------------------|----------------|
| Sustainability type | Ethics/ecology |
|                     |                |
| Fund manager        | -              |

| Performance      | 1M     | 6M     | YTD     | 1Y      | 2Y     | 3Y    | 5Y    | Since start |
|------------------|--------|--------|---------|---------|--------|-------|-------|-------------|
| Performance      | +0.88% | +5.92% | +13.61% | +21.77% | -      | -     | -     | +30.21%     |
| Performance p.a. | -      | -      | -       | +21.84% | -      | -     | -     | +16.39%     |
| Sharpe ratio     | 0.35   | 0.72   | 1.57    | 1.66    | -      | -     | -     | 1.14        |
| Volatility       | 21.05% | 12.03% | 11.61%  | 11.08%  | 0.00%  | 0.00% | 0.00% | 11.27%      |
| Worst month      | -      | -3.25% | -3.25%  | -3.33%  | -6.71% | 0.00% | 0.00% | -6.71%      |
| Best month       | -      | 4.86%  | 4.86%   | 8.17%   | 8.17%  | 0.00% | 0.00% | 8.17%       |
| Maximum loss     | -7.29% | -8.68% | -8.68%  | -8.68%  | 0.00%  | 0.00% | 0.00% | -           |

Germany

<sup>1</sup> Important note on update status: The displayed date refers exclusively to the calculation of the NAV.
2 The Mountain-View Data Fund Rating calculates a computative ranking for funds using yield, volatility and trend data. For more information visit MVD Funds Rating


<sup>3</sup> Displays the Ethical-Dynamical Ratio calculated according to standard criteria. The maximum value is 100. For more information visit EDA



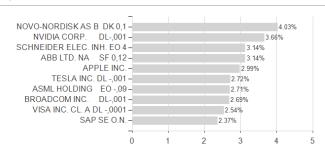


# Evergreen Sust.Wo.St.E / DE000A3DQ2Z2 / A3DQ2Z / Universal-Investment

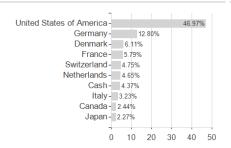
#### Assessment Structure



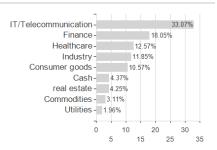
# Largest positions



Countries Branches Currencies



20



100

