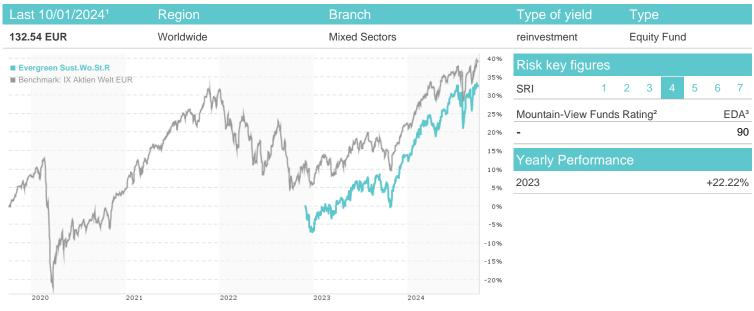




Germany

Evergreen Sust.Wo.St.R / DE000A3DQ2Y5 / A3DQ2Y / Universal-Investment



2020	2021 2022	2023	2024		
Master data		Conditions		Other figures	
Fund type	Single fund	Issue surcharge	3.00%	Minimum investment	UNT 0
Category	Equity	Planned administr. fee	0.00%	Savings plan	-
Sub category	Mixed Sectors	Deposit fees	0.04%	UCITS / OGAW	Yes
Fund domicile	Germany	Redemption charge	0.00%	Performance fee	0.00%
Tranch volume	(10/01/2024) EUR 0.021 mill.	Ongoing charges	-	Redeployment fee	0.00%
Total volume	(10/01/2024) EUR 3.28 mill.	Dividends		Investment company	
Launch date	11/30/2022				Universal-Investment
KESt report funds	No			Theodor-Heuss-Allee 70,	*
Business year start	01.10.				Main

Sustainability type	Ethics/ecology	Germany
Fund manager	-	https://www.universal-investment.com

Performance p.a. - - +26.75% - - - +16.56% Sharpe ratio 0.33 0.98 1.61 2.06 - - - - 1.1 Volatility 14.72% 12.92% 11.88% 11.45% 0.00% 0.00% 0.00% 11.41% Worst month - -2.81% -2.81% -3.12% -6.76% 0.00% 0.00% -6.76%	Performance	1M	6M	YTD	1Y	2Y	3Y	5Y	Since start
Sharpe ratio 0.33 0.98 1.61 2.06 - - - 1.1 Volatility 14.72% 12.92% 11.88% 11.45% 0.00% 0.00% 0.00% 11.41% Worst month - -2.81% -2.81% -3.12% -6.76% 0.00% 0.00% -6.76% Best month - 3.78% 4.81% 8.12% 8.12% 0.00% 0.00% 8.12%	Performance	+0.62%	+7.64%	+16.30%	+26.75%	-	-	-	+32.54%
Volatility 14.72% 12.92% 11.88% 11.45% 0.00% 0.00% 0.00% 11.41% Worst month - -2.81% -2.81% -3.12% -6.76% 0.00% 0.00% -6.76% Best month - 3.78% 4.81% 8.12% 8.12% 0.00% 0.00% 8.12%	Performance p.a.	-	-	-	+26.75%	-	-	-	+16.56%
Worst month - -2.81% -2.81% -3.12% -6.76% 0.00% 0.00% -6.76% Best month - 3.78% 4.81% 8.12% 8.12% 0.00% 0.00% 8.12%	Sharpe ratio	0.33	0.98	1.61	2.06	-	-	-	1.17
Best month - 3.78% 4.81% 8.12% 8.12% 0.00% 0.00% 8.12%	Volatility	14.72%	12.92%	11.88%	11.45%	0.00%	0.00%	0.00%	11.41%
	Worst month	-	-2.81%	-2.81%	-3.12%	-6.76%	0.00%	0.00%	-6.76%
Maximum loss -4.30% -8.73% -8.73% 0.00% 0.00% 0.00%	Best month	-	3.78%	4.81%	8.12%	8.12%	0.00%	0.00%	8.12%
	Maximum loss	-4.30%	-8.73%	-8.73%	-8.73%	0.00%	0.00%	0.00%	

Distribution permission

Germany, Czech Republic

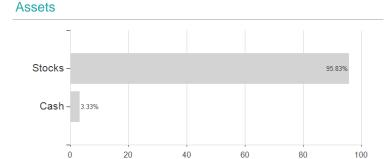
¹ Important note on update status: The displayed date refers exclusively to the calculation of the NAV.
2 The Mountain-View Data Fund Rating calculates a computative ranking for funds using yield, volatility and trend data. For more information visit MVD Funds Rating

³ Displays the Ethical-Dynamical Ratio calculated according to standard criteria. The maximum value is 100. For more information visit EDA

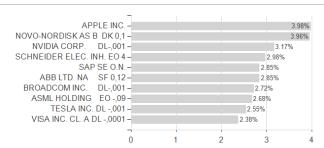


Evergreen Sust.Wo.St.R / DE000A3DQ2Y5 / A3DQ2Y / Universal-Investment

Assessment Structure



Largest positions



Countries Branches Currencies

