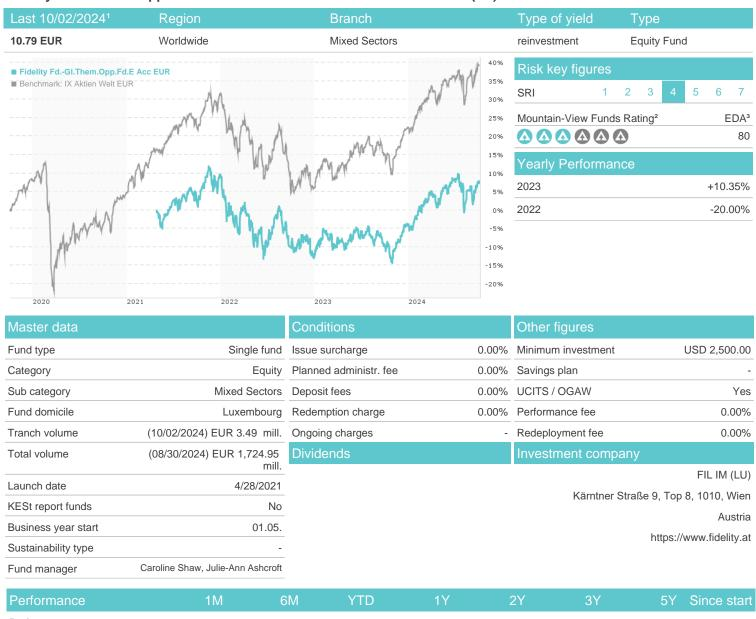




Fidelity Fd.-GI.Them.Opp.Fd.E Acc EUR / LU2334583098 / FF0284 / FIL IM (LU)



Performance	1M	6M	YTD	1Y	2Y	3Y	5Y	Since start
Performance	+1.22%	+3.75%	+12.23%	+19.17%	+20.28%	+6.83%	-	+7.90%
Performance p.a.	-	-	-	+19.12%	+9.67%	+2.23%	-	+2.24%
Sharpe ratio	0.90	0.34	1.13	1.39	0.54	-0.07	-	-0.07
Volatility	13.99%	12.81%	11.83%	11.49%	11.88%	14.18%	0.00%	13.85%
Worst month	-	-2.38%	-2.38%	-4.47%	-5.59%	-7.44%	0.00%	-7.44%
Best month	-	3.83%	4.55%	6.01%	6.01%	8.83%	0.00%	8.83%
Maximum loss	-4.69%	-9.51%	-9.51%	-9.51%	-10.35%	-23.36%	0.00%	-

Austria, Germany, Switzerland, Luxembourg, Czech Republic

¹ Important note on update status: The displayed date refers exclusively to the calculation of the NAV.
2 The Mountain-View Data Fund Rating calculates a computative ranking for funds using yield, volatility and trend data. For more information visit MVD Funds Rating



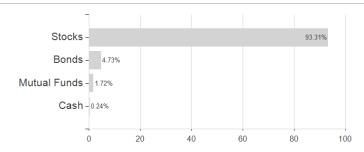



Fidelity Fd.-GI.Them.Opp.Fd.E Acc EUR / LU2334583098 / FF0284 / FIL IM (LU)

3 Displays the Ethical-Dynamical Ratio calculated according to standard criteria. The maximum value is 100. For more information visit EDA



Assets Largest positions





Countries Branches Currencies



