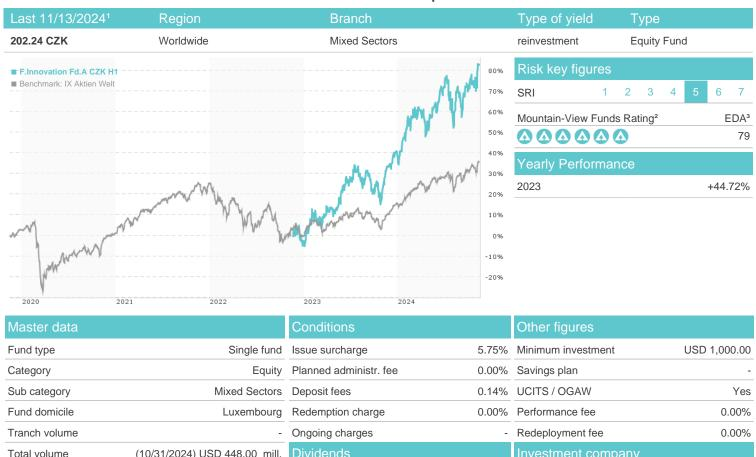




https://www.franklintempleton.at

F.Innovation Fd.A CZK H1 / LU2125249990 / A2P0XG / Franklin Templeton



Total volume	(10/31/2024) USD 448.00 mill.	Dividends	Investment company
Launch date	3/9/2020		Franklin Templeton
KESt report funds	No		Schottenring 16, 2.OG, 1010, Wien
Business year start	01.07.		Austria

Fund manager	Matthew Moberg							
Performance	1M	6M	YTD	1Y	2Y	3Y	5Y	Since start
Performance	+2.68%	+16.26%	+29.73%	+42.71%	+82.91%	-	-	+82.91%
Performance p.a.	-	-	-	+42.58%	+35.64%	-	-	+35.64%
Sharpe ratio	1.69	1.44	1.51	1.96	-	-	-	1.59
Volatility	20.64%	22.04%	21.24%	20.28%	0.00%	0.00%	0.00%	20.54%
Worst month	-	-2.96%	-5.10%	-5.10%	-7.39%	0.00%	0.00%	-7.39%
Best month	-	7.44%	8.47%	13.47%	13.47%	0.00%	0.00%	13.47%
Maximum loss	-4.43%	-14.21%	-14.21%	-14.21%	0.00%	0.00%	0.00%	-

Sustainability type


Austria, Germany, Switzerland, Luxembourg, Czech Republic

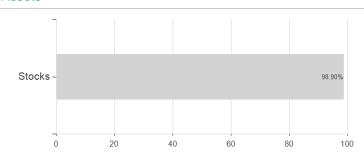
¹ Important note on update status: The displayed date refers exclusively to the calculation of the NAV.
2 The Mountain-View Data Fund Rating calculates a computative ranking for funds using yield, volatility and trend data. For more information visit MVD Funds Rating

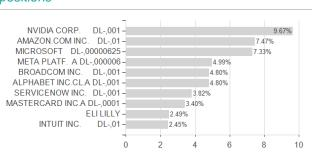
³ Displays the Ethical-Dynamical Ratio calculated according to standard criteria. The maximum value is 100. For more information visit EDA



F.Innovation Fd.A CZK H1 / LU2125249990 / A2P0XG / Franklin Templeton







Countries **Branches** Currencies

