



JSS Investmentf.II Sust.Eq.GI.Mul.Y USD / LU1859216118 / A2PAXW / J.S.Sarasin Fd.M. LU

Last 10/02/20241	Region		Branch			Type of yield	Type	
177.39 USD	Worldwide		Mixed Sectors			reinvestment	Equity Fund	d
■ JSS Investmentf.II Sust.Eq.	SD MAN	\\\\\\\\\\\\\\\\\\\\\\\\\\\\\\\\\\\\\\	War w	mary may	70% 60% 50% 40% 30% 20% 10% -10% -20% -30%	Risk key figures SRI 1 Mountain-View Fund A A A A Yearly Performa 2023 2022 2021 2020 2019	Δ	5 6 7 EDA ³ 73 +17.69% -17.66% +21.51% +19.41% +23.09%
Macter data	2021 2022		Conditions	2024		Other figures		
Master data	Single				0.00%	Other figures Minimum investment		UNT 0
Fund type Category			Issue surcharge Planned administr. fee		0.00%	Savings plan		-
Sub category	Mixed Se		Deposit fees		0.00%	UCITS / OGAW		Yes
Fund domicile	Luxeml	oourg	Redemption charge		0.00%	Performance fee		0.00%
Tranch volume	(10/02/2024) USD 101.02	mill.	Ongoing charges		-	Redeployment fee		0.00%
Total volume	(08/30/2024) USD 183.15	mill.	Dividends			Investment comp	oany	
Launch date	11/27/	/2018					J.S.Sar	asin Fd.M. LU
KESt report funds		Yes				17–21, Boulevard	Joseph II, 184	10, Luxemburg
Business year start	C	1.05.						Luxembourg
Sustainability type	Ethics/ec	ology				http://ww	w.jsafrasarasir	n.lu/internet/lu/
Fund manager	Mathilde Frai	nscini						
Performance	1M	61	M YTD	1Y		2Y 3Y	5Y	Since start
Performance	+2.11%	+5.589	% +11.70%	+25.05%	+43.4	6% +15.89%	+74.96%	+77.39%
Performance p.a.	-			+24.98%	+19.7	8% +5.04%	+11.82%	+10.29%
Sharpe ratio	2.33	0.6	8 1.12	1.86	1	.32 0.12	0.47	0.40
Volatility	11.51%	12.05	% 11.30%	11.69%	12.5	2% 14.81%	18.26%	17.56%
Worst month	-	-4.73	% -4.73%	-4.73%	-4.7	3% -8.97%	-16.36%	-16.36%
Best month	-	3.25	% 5.15%	9.64%	9.6	4% 9.64%	13.17%	13.17%
Maximum loss	-2.14%	-7.41	% -7.41%	-7.41%	-11.3	8% -26.71%	-37.43%	-


Austria, Germany, Switzerland, Czech Republic

¹ Important note on update status: The displayed date refers exclusively to the calculation of the NAV.
2 The Mountain-View Data Fund Rating calculates a computative ranking for funds using yield, volatility and trend data. For more information visit MVD Funds Rating
3 Displays the Ethical-Dynamical Ratio calculated according to standard criteria. The maximum value is 100. For more information visit EDA

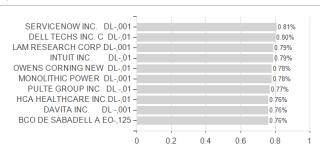


JSS Investmentf.II Sust.Eq.GI.Mul.Y USD / LU1859216118 / A2PAXW / J.S.Sarasin Fd.M. LU

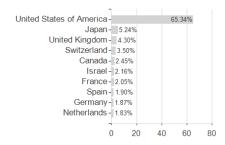




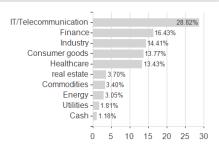
Largest positions



Countries Branches Currencies



20



100

