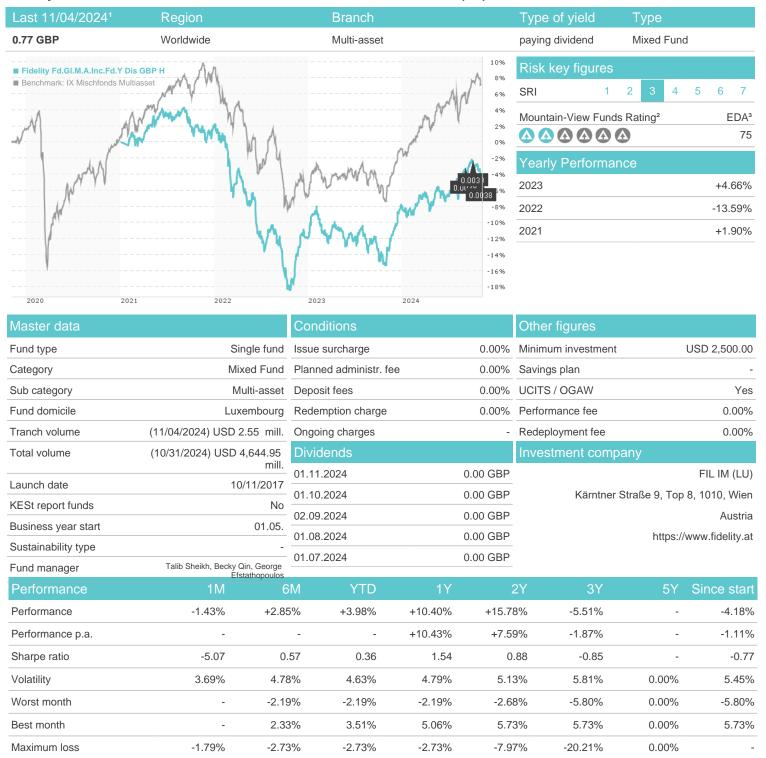




Fidelity Fd.GI.M.A.Inc.Fd.Y Dis GBP H / LU1698187975 / FF0098 / FIL IM (LU)



Distribution permission

Austria, Germany, Switzerland, Czech Republic

¹ Important note on update status: The displayed date refers exclusively to the calculation of the NAV.
2 The Mountain-View Data Fund Rating calculates a computative ranking for funds using yield, volatility and trend data. For more information visit MVD Funds Rating

³ Displays the Ethical-Dynamical Ratio calculated according to standard criteria. The maximum value is 100. For more information visit EDA



Fidelity Fd.GI.M.A.Inc.Fd.Y Dis GBP H / LU1698187975 / FF0098 / FIL IM (LU)

40

50

Assessment Structure

Assets Bonds - 47.16% Stocks - 35.91% Mutual Funds - 9.52% Cash - 0.76%

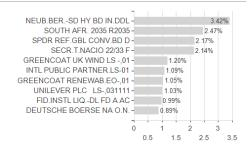


United States of America United Kingdom 10.94% France 5.69% Germany 5.11% Ireland 5.03% Japan 4.76% Netherlands 4.02% Brazil 2.83% South Africa 2.79% Spain 2.72%

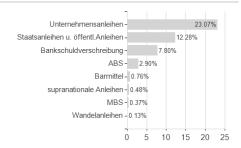
10

6

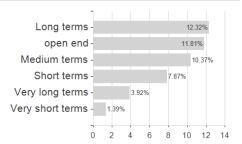
Largest positions



Issuer



Duration



Currencies

