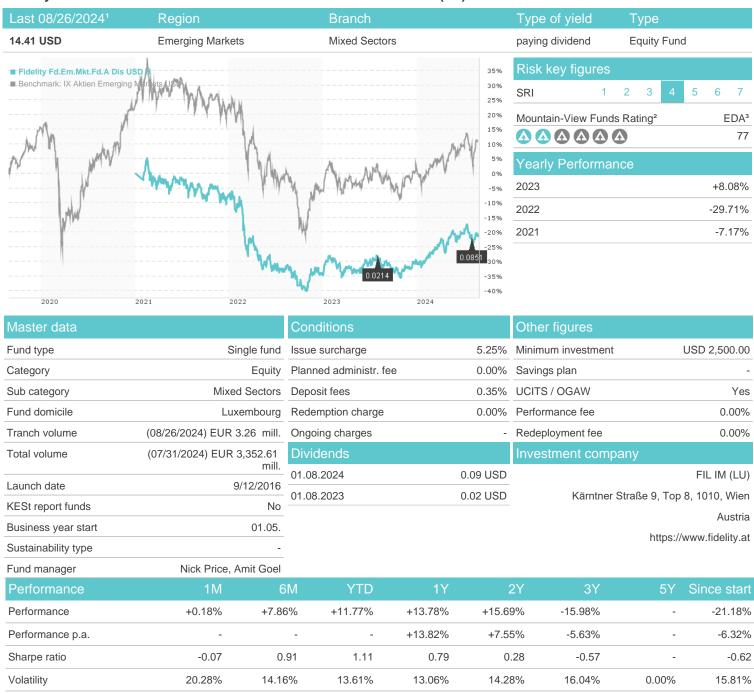




## Fidelity Fd.Em.Mkt.Fd.A Dis USD H / LU1481012133 / FF0068 / FIL IM (LU)



Worst month

Best month

Maximum loss

Austria, Germany, Switzerland, Luxembourg, Czech Republic

-6.65%

-0.75%

4.93%

-10.64%

-1.23%

4.93%

-10.64%

-4.81%

5.64%

-10.64%

-6.78%

11.95%

-12.03%

-8.21%

11.95%

-38.01%

0.00%

0.00%

0.00%

-8.21%

11.95%

<sup>1</sup> Important note on update status: The displayed date refers exclusively to the calculation of the NAV.
2 The Mountain-View Data Fund Rating calculates a computative ranking for funds using yield, volatility and trend data. For more information visit MVD Funds Rating

<sup>3</sup> Displays the Ethical-Dynamical Ratio calculated according to standard criteria. The maximum value is 100. For more information visit EDA





# Fidelity Fd.Em.Mkt.Fd.A Dis USD H / LU1481012133 / FF0068 / FIL IM (LU)

### Investment strategy

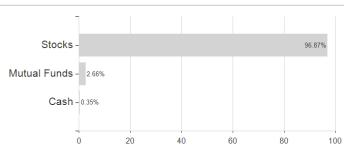
May invest in assets directly or achieve exposure indirectly through other eligible means including derivatives. Can use derivatives with the aim of risk or cost reduction or to generate additional capital or income, including for investment purposes, in line with the fund's risk profile. The fund has discretion in its choices of investments within its objectives and policies. Income is accumulated in the share price. Shares can usually be bought and sold each business day of the fund. This fund may not be appropriate for investors who plan to sell their shares in the fund within 5 years. Investment in the fund should be regarded as a long-term investment.

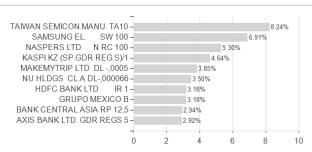
Aims to provide long-term capital growth with the level of income expected to be low. At least 70% invested in company shares in countries in areas experiencing rapid economic growth including Latin America, South East Asia, Africa, Eastern Europe (including Russia) and the Middle East. The fund may invest its net assets directly in China A and B shares. Has the freedom to invest outside the fund's principal geographies, market sectors, industries or asset classes.

## Assessment Structure



### Largest positions





Countries **Branches** 

### Currencies

