



-10.88%

15.86%

-25.76%

-10.88%

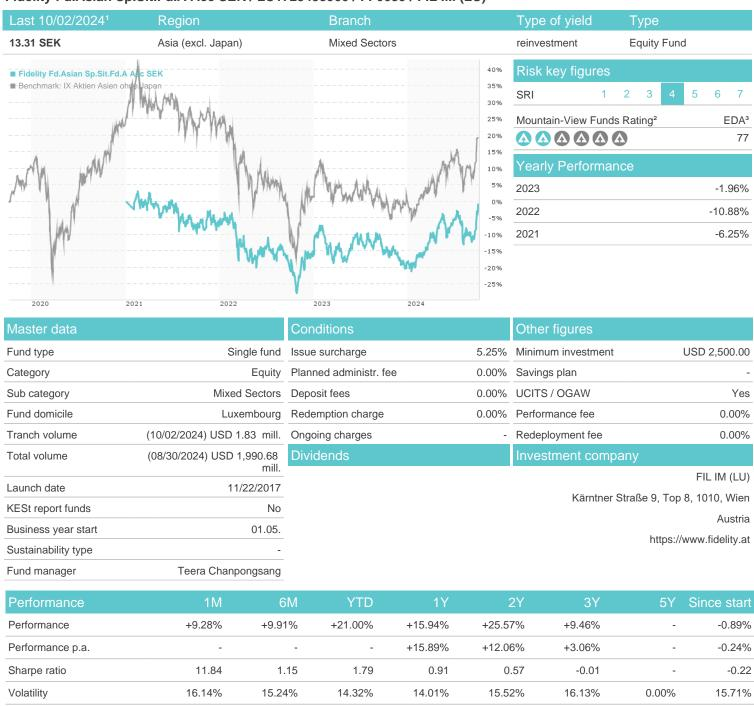
15.86%

0.00%

0.00%

0.00%

Fidelity Fd.Asian Sp.Sit.Fd.A Acc SEK / LU1723455900 / FF0039 / FIL IM (LU)



Worst month

Best month

Maximum loss

Austria, Germany, Switzerland, Luxembourg

-3.12%

-3.48%

6.01%

-10.41%

-3.48%

6.49%

-10.41%

-3.48%

6.49%

-10.41%

-10.88%

15.86%

-14.84%

¹ Important note on update status: The displayed date refers exclusively to the calculation of the NAV.
2 The Mountain-View Data Fund Rating calculates a computative ranking for funds using yield, volatility and trend data. For more information visit MVD Funds Rating

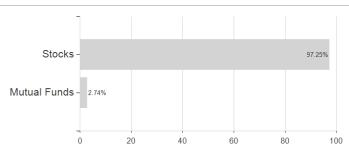


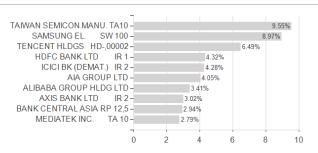
Fidelity Fd.Asian Sp.Sit.Fd.A Acc SEK / LU1723455900 / FF0039 / FIL IM (LU)

3 Displays the Ethical-Dynamical Ratio calculated according to standard criteria. The maximum value is 100. For more information visit EDA









Countries Branches Currencies

