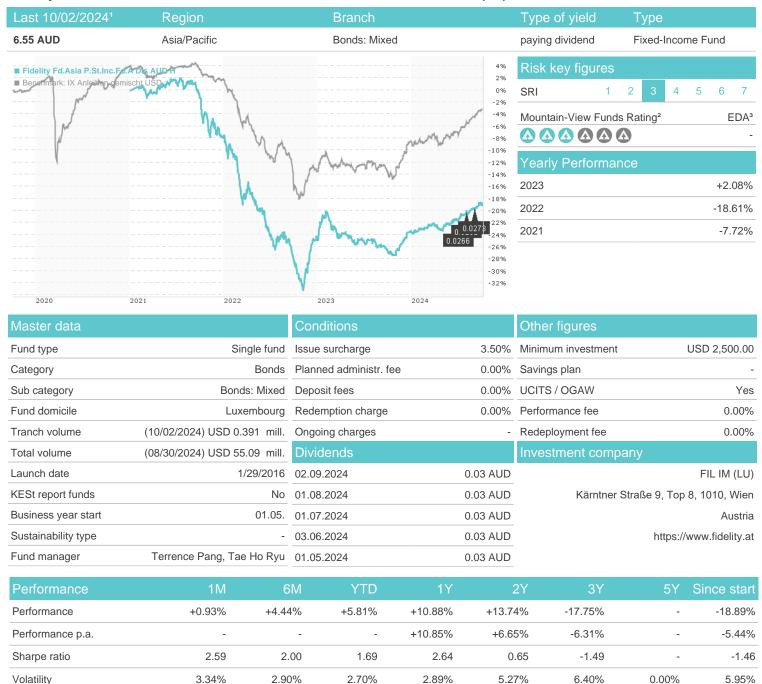




Fidelity Fd.Asia P.St.Inc.Fd.A Dis AUD H / LU1345484106 / A2JP8F / FIL IM (LU)



Distribution permission

Worst month

Best month

Maximum loss

Austria, Germany, Switzerland, Luxembourg, Czech Republic

-0.53%

-1.35%

1.40%

-1.29%

-1.35%

2.26%

-1.59%

-1.35%

3.04%

-1.59%

-6.54%

5.48%

-9.11%

-6.54%

5.48%

-32.25%

0.00%

0.00%

0.00%

-6.54% 5.48%

¹ Important note on update status: The displayed date refers exclusively to the calculation of the NAV.
2 The Mountain-View Data Fund Rating calculates a computative ranking for funds using yield, volatility and trend data. For more information visit MVD Funds Rating

³ Displays the Ethical-Dynamical Ratio calculated according to standard criteria. The maximum value is 100. For more information visit EDA

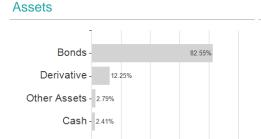


Fidelity Fd.Asia P.St.Inc.Fd.A Dis AUD H / LU1345484106 / A2JP8F / FIL IM (LU)

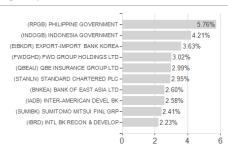
80

100

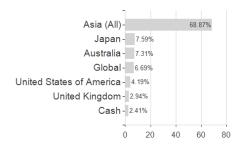
Assessment Structure



Largest positions



Countries



Rating Currencies Branches

