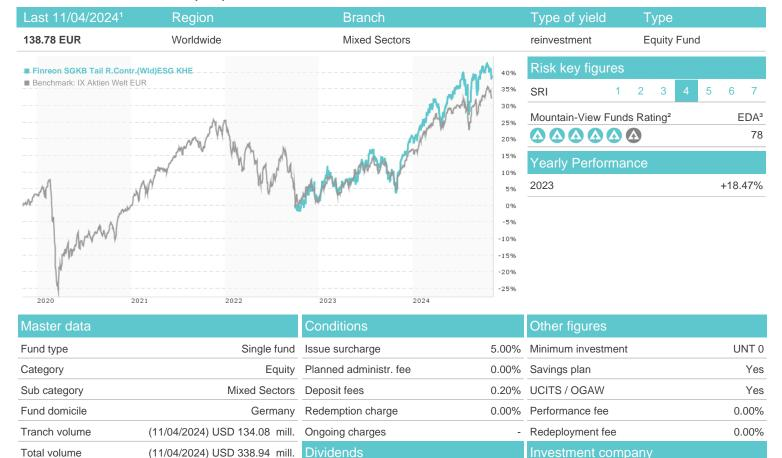




Finreon SGKB Tail R.Contr.(Wld)ESG KHE / DE000A3DQ2A5 / A3DQ2A / Universal-Investment



| Universal-Investment | |
|----------------------|--|
| | |

Theodor-Heuss-Allee 70, 60486, Frankfurt am

Germany

https://www.universal-investment.com

| Performance | 1M | 6M | YTD | 1Y | 2Y | 3Y | 5Y | Since start |
|------------------|--------|--------|---------|---------|---------|--------|-------|-------------|
| Performance | -1.24% | +6.85% | +14.79% | +25.96% | +37.61% | - | - | +38.78% |
| Performance p.a. | - | - | - | +26.04% | +17.28% | - | - | +16.88% |
| Sharpe ratio | -1.92 | 0.91 | 1.29 | 2.11 | 1.18 | - | - | 1.14 |
| Volatility | 8.73% | 12.19% | 11.42% | 10.94% | 12.06% | 0.00% | 0.00% | 12.10% |
| Worst month | - | -2.36% | -3.97% | -3.97% | -5.10% | -5.10% | 0.00% | -5.10% |
| Best month | - | 4.31% | 4.56% | 9.87% | 9.87% | 9.87% | 0.00% | 9.87% |
| Maximum loss | -3.16% | -8.96% | -8.96% | -8.96% | -11.09% | 0.00% | 0.00% | - |

Distribution permission

Germany, Czech Republic

Launch date

KESt report funds

Business year start

Sustainability type

Fund manager

9/29/2022

Yes

01.09.

Ethics/ecology

¹ Important note on update status: The displayed date refers exclusively to the calculation of the NAV.
2 The Mountain-View Data Fund Rating calculates a computative ranking for funds using yield, volatility and trend data. For more information visit MVD Funds Rating


³ Displays the Ethical-Dynamical Ratio calculated according to standard criteria. The maximum value is 100. For more information visit EDA





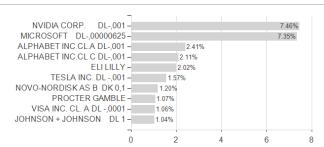
Finreon SGKB Tail R.Contr.(Wld)ESG KHE / DE000A3DQ2A5 / A3DQ2A / Universal-Investment

Assessment Structure

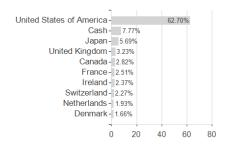


40

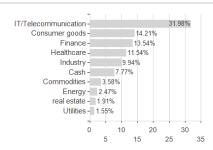
Largest positions



Countries Branches Currencies



20



100

