



Macquarie Fund Solutions-Macquarie Global Listed Real Assets Fund IF USD / LU2212082692 / A2QDMJ / Lemanik

Last 10/10/20241	Region		Branch			Type of yield	Туре	
13.47 USD	Worldwide		Multi-asset			reinvestment	Mixed Fund	t
■ Macquarie Fund Solutions-Mac ■ Benchmark: IX Mischfonds Multi	cquarie Global Listed Real Absets	s Fund II	FUSD	Ayray Ayra W	37.5% 35.0% 35.0% 32.5% 30.0% 27.5% 25.0% 22.5% 20.0% 17.5% 10.0% 7.5% 5.0% 2.5% 0.0% -2.5% 0.0% -2.5% -1.0% -1.0% -1.0%	Risk key figure SRI Mountain-View Fu A A A A Yearly Perform 2023 2022 2021	1 2 3 4 ands Rating ²	5 6 7 EDA ³ 70 +7.04% -3.51% +15.85%
					-12.5% -15.0%			
2020 203	21 2022		2023	2024				
Master data			Conditions			Other figures		
Fund type	Single	fund	Issue surcharge		0.00%	Minimum investme	ent USD	1,000,000.00
Category	Mixed I	Fund	Planned administr. fee		0.00%	Savings plan		-
Sub category	Multi-asset		Deposit fees	0.00%		UCITS / OGAW		Yes
Fund domicile	Luxembourg		Redemption charge		0.00%	Performance fee		0.00%
Tranch volume	(10/10/2024) EUR 5.82 mill.		Ongoing charges		-	Redeployment fee		0.00%
Total volume	(10/10/2024) EUR 69.15 mill.		Dividends			Investment cor	mpany	
Launch date	9/30/2020							Lemanik AM
KESt report funds	Yes					1	06, route d'Arlon	, 8210, Mamer
Business year start	01.04.							
								Luxembourg
Sustainability type Fund manager	Stefan Lwenthal, Jür Wu	rgen urzer					https://www.lema	ŭ
			M YTD	1Y		2Y 3Y		ŭ
Fund manager	Wı	urzer		1Y +13.15%	+19.47			anikgroup.com
Fund manager Performance	1M	urzer 61				7% +13.02%	5Y	anikgroup.com Since start
Fund manager Performance Performance	1M +0.69%	urzer 61	% +3.84% 	+13.15%	+19.47	7% +13.02%	5Y -	Since start +34.70%
Performance Performance Performance p.a.	1M +0.69%	61 +5.49	% +3.84% 94 0.21	+13.15% +13.11%	+19.47	7% +13.02% 9% +4.17% 62 0.09	5Y -	Since start +34.70% +7.67%
Performance Performance Performance p.a. Sharpe ratio	1M +0.69% - 0.85	61 +5.49°	% +3.84% 94 0.21 % 8.41%	+13.15% +13.11% 1.07	+19.47 +9.29	7% +13.02% 9% +4.17% 62 0.09 3% 10.84%	5Y - -	Since start +34.70% +7.67%
Performance Performance Performance p.a. Sharpe ratio Volatility	1M +0.69% - 0.85 6.44%	60 +5.49° 0.9	% +3.84% 94 0.21 % 8.41% % -3.15%	+13.15% +13.11% 1.07 9.32%	+19.47 +9.29 0. 9.78	7% +13.02% 9% +4.17% 62 0.09 3% 10.84% 5% -9.18%	5Y 0.00%	Since start +34.70% +7.67% 0.43

Austria, Germany, Switzerland, Czech Republic

¹ Important note on update status: The displayed date refers exclusively to the calculation of the NAV.
2 The Mountain-View Data Fund Rating calculates a computative ranking for funds using yield, volatility and trend data. For more information visit MVD Funds Rating

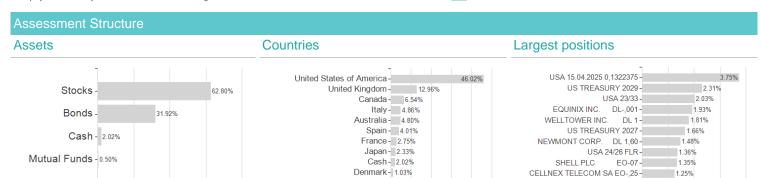




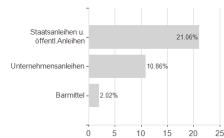
Macquarie Fund Solutions-Macquarie Global Listed Real Assets Fund IF USD / LU2212082692 / A2QDMJ / Lemanik

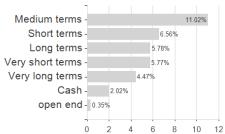
3 Displays the Ethical-Dynamical Ratio calculated according to standard criteria. The maximum value is 100. For more information visit EDA

80









0 10 20 30 40

