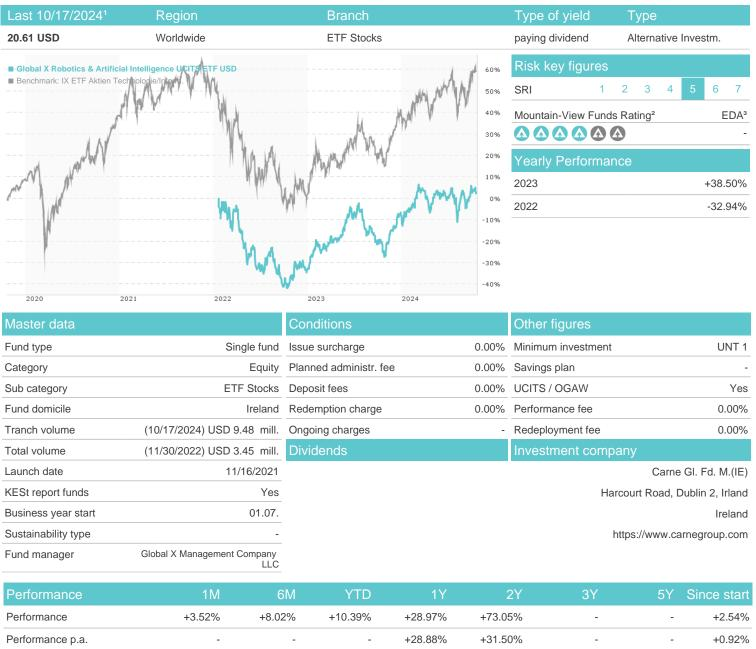




## Global X Robotics & Artificial Intelligence UCITS ETF USD / IE00BLCHJC08 / A2QR33 / Carne Gl. Fd. M.(IE)



Performance	1M	6M	YTD	1Y	2Y	3Y	5Y	Since start
Performance	+3.52%	+8.02%	+10.39%	+28.97%	+73.05%	-	-	+2.54%
Performance p.a.	-	-	-	+28.88%	+31.50%	-	-	+0.92%
Sharpe ratio	3.41	0.66	0.52	1.34	1.44	-	-	-0.10
Volatility	14.39%	20.26%	19.50%	19.23%	19.68%	0.00%	0.00%	23.14%
Worst month	-	-5.52%	-5.52%	-8.70%	-8.70%	-17.92%	0.00%	-17.92%
Best month	-	2.34%	8.06%	17.04%	17.04%	17.04%	0.00%	17.04%
Maximum loss	-3.38%	-15.12%	-16.46%	-16.46%	-25.29%	0.00%	0.00%	-

## Distribution permission

Austria, Germany, Switzerland

<sup>1</sup> Important note on update status: The displayed date refers exclusively to the calculation of the NAV.

<sup>2</sup> The Mountain-View Data Fund Rating calculates a computative ranking for funds using yield, volatility and trend data. For more information visit MVD Funds Rating

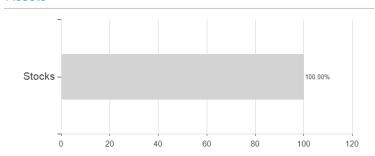
<sup>3</sup> Displays the Ethical-Dynamical Ratio calculated according to standard criteria. The maximum value is 100. For more information visit EDA

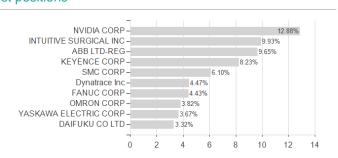




## Global X Robotics & Artificial Intelligence UCITS ETF USD / IE00BLCHJC08 / A2QR33 / Carne Gl. Fd. M.(IE)

## Assessment Structure Assets Largest positions





Countries Branches

