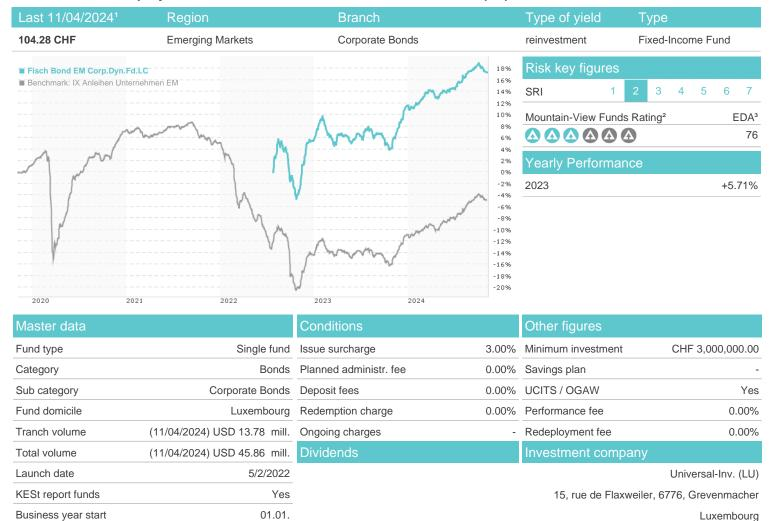




https://www.universal-investment.com

Fisch Bond EM Corp.Dyn.Fd.LC / LU2466185852 / A3DJV8 / Universal-Inv. (LU)



Performance	1M	6M	YTD	1Y	2Y	3Y	5Y	Since start
Performance	-1.13%	+3.30%	+5.14%	+10.77%	+20.96%	-	-	+17.37%
Performance p.a.	-	-	-	+10.80%	+9.97%	-	-	+7.28%
Sharpe ratio	-12.60	2.10	1.66	3.74	2.27	-	-	1.13
Volatility	1.24%	1.73%	1.84%	2.07%	3.04%	0.00%	0.00%	3.73%
Worst month	-	-1.20%	-1.20%	-1.20%	-2.31%	-6.05%	0.00%	-6.05%
Best month	-	1.30%	2.87%	4.04%	7.91%	7.91%	0.00%	7.91%
Maximum loss	-1.13%	-1.34%	-1.34%	-1.34%	-5.37%	0.00%	0.00%	-

Distribution permission

Sustainability type

Fund manager

Austria, Germany, Switzerland, Luxembourg, Czech Republic

Thomas Fischli Rutz,Tanja Kusterer, Nteventzis Dimitris

¹ Important note on update status: The displayed date refers exclusively to the calculation of the NAV.

² The Mountain-View Data Fund Rating calculates a computative ranking for funds using yield, volatility and trend data. For more information visit MVD Funds Rating

³ Displays the Ethical-Dynamical Ratio calculated according to standard criteria. The maximum value is 100. For more information visit



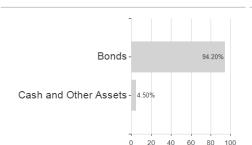


Fisch Bond EM Corp.Dyn.Fd.LC / LU2466185852 / A3DJV8 / Universal-Inv. (LU)

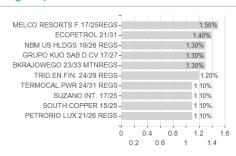
Assessment Structure

7.33C33IIICIII Otractare

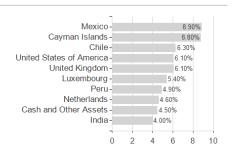
Assets



Largest positions



Countries



Issuer Duration Currencies

