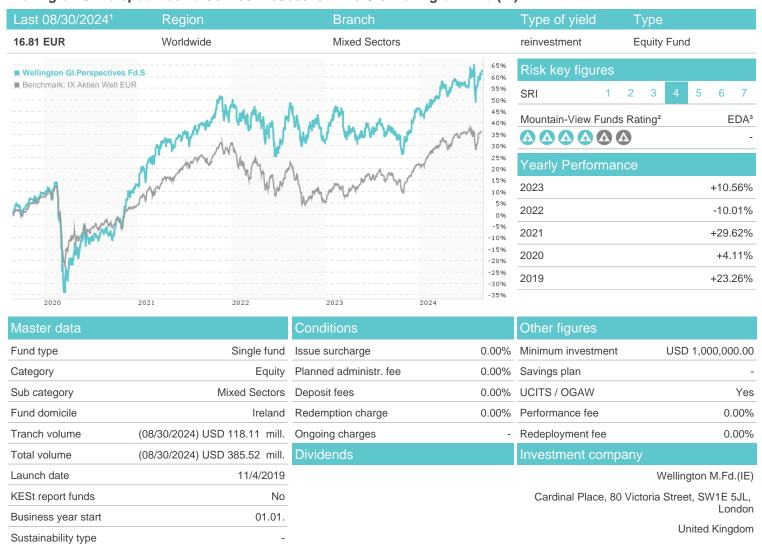




https://www.wellingtonfunds.com

Wellington GI.Perspectives Fd.S / IE00BF6S6601 / A2H5Q4 / Wellington M.Fd.(IE)



Performance	1M	6M	YTD	1Y	2Y	3Y	5Y	Since start
Performance	-0.42%	+8.33%	+11.25%	+19.00%	+15.13%	+16.67%	+62.20%	+66.49%
Performance p.a.	-	-	-	+18.95%	+7.29%	+5.27%	+10.14%	+7.75%
Sharpe ratio	-0.35	1.03	1.08	1.21	0.28	0.12	0.34	0.24
Volatility	23.61%	13.35%	12.93%	12.86%	13.79%	15.11%	19.37%	17.78%
Worst month	-	-2.96%	-2.96%	-5.55%	-7.83%	-8.23%	-22.50%	-22.50%
Best month	-	5.43%	6.32%	7.11%	8.07%	12.47%	13.70%	13.70%
Maximum loss	-9.57%	-9.57%	-9.57%	-9.57%	-14.06%	-17.21%	-42.00%	-

Distribution permission

Fund manager

Austria, Germany, Switzerland

Kenny Abrams

¹ Important note on update status: The displayed date refers exclusively to the calculation of the NAV.
2 The Mountain-View Data Fund Rating calculates a computative ranking for funds using yield, volatility and trend data. For more information visit MVD Funds Rating

³ Displays the Ethical-Dynamical Ratio calculated according to standard criteria. The maximum value is 100. For more information visit EDA

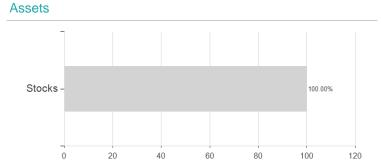




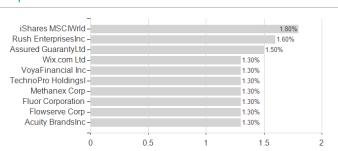
Wellington Gl.Perspectives Fd.S / IE00BF6S6601 / A2H5Q4 / Wellington M.Fd.(IE)

Assessment Structure





Largest positions



Countries Branches

