

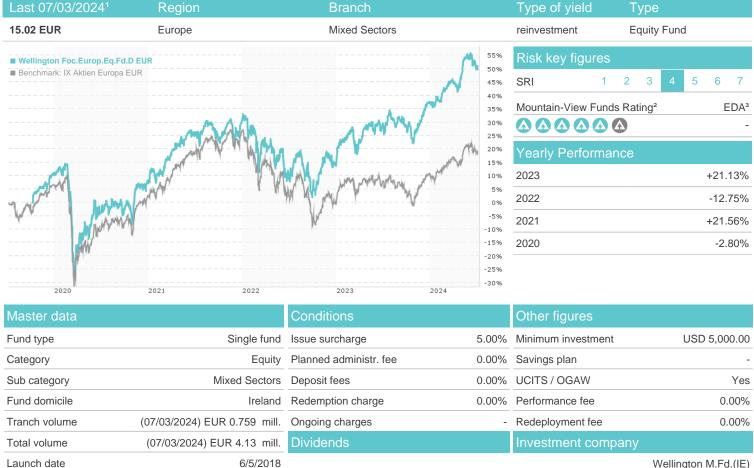


Wellington Foc.Europ.Eq.Fd.D EUR / IE00BF4JDD11 / A2JKEX / Wellington M.Fd.(IE)

Yes

01.01.

Thomas Horsey



Wellington M.Fd.(IE)

Cardinal Place, 80 Victoria Street, SW1E 5JL,

United Kingdom

https://www.wellingtonfunds.com

Performance	1M	6M	YTD	1Y	2Y	3Y	5Y	Since start
Performance	-2.38%	+10.39%	+9.74%	+16.99%	+40.18%	+20.03%	-	+51.18%
Performance p.a.	-	-	-	+16.94%	+18.43%	+6.29%	-	+9.11%
Sharpe ratio	-2.61	2.08	1.91	1.40	1.14	0.17	-	0.30
Volatility	11.19%	8.77%	8.71%	9.48%	12.94%	14.92%	0.00%	18.01%
Worst month	-	-2.92%	-2.92%	-4.06%	-6.18%	-8.41%	-16.64%	-16.64%
Best month	-	5.55%	5.55%	6.06%	7.80%	7.80%	14.14%	14.14%
Maximum loss	-3.87%	-3.87%	-3.87%	-9.12%	-14.56%	-23.31%	0.00%	-

Distribution permission

KESt report funds

Business year start

Sustainability type

Fund manager

Austria, Germany, Switzerland

¹ Important note on update status: The displayed date refers exclusively to the calculation of the NAV.
2 The Mountain-View Data Fund Rating calculates a computative ranking for funds using yield, volatility and trend data. For more information visit MVD Funds Rating

³ Displays the Ethical-Dynamical Ratio calculated according to standard criteria. The maximum value is 100. For more information visit EDA

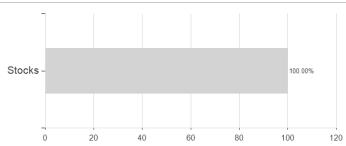




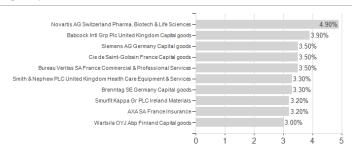
Wellington Foc.Europ.Eq.Fd.D EUR / IE00BF4JDD11 / A2JKEX / Wellington M.Fd.(IE)

Assessment Structure





Largest positions



Countries Branches

