

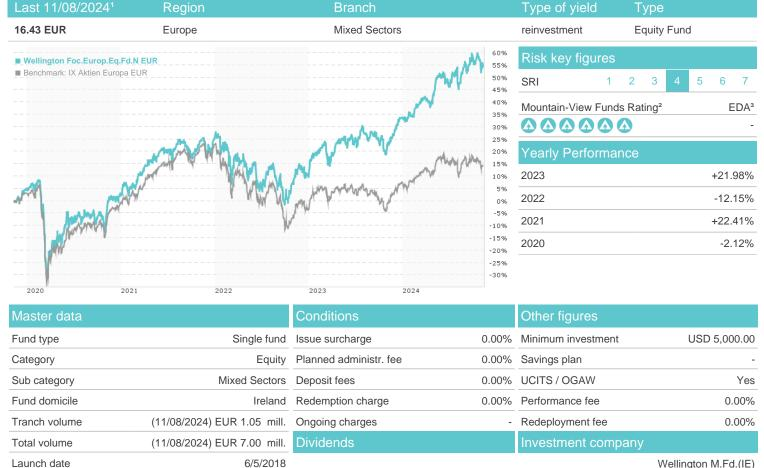


Wellington Foc.Europ.Eq.Fd.N EUR / IE00BF4JDM02 / A2JKEY / Wellington M.Fd.(IE)

Yes

01.01.

Thomas Horsey



vveilington	IVI.⊢u.(I⊏)

Cardinal Place, 80 Victoria Street, SW1E 5JL,

United Kingdom

https://www.wellingtonfunds.com

Performance	1M	6M	YTD	1Y	2Y	3Y	5Y	Since start
Performance	-0.46%	+4.47%	+15.49%	+25.71%	+40.07%	+24.28%	+55.11%	+63.85%
Performance p.a.	-	-	-	+25.64%	+18.32%	+7.51%	+9.17%	+10.19%
Sharpe ratio	-0.75	0.53	1.52	2.28	1.33	0.30	0.35	0.41
Volatility	11.12%	11.26%	10.13%	9.94%	11.51%	14.93%	17.74%	17.65%
Worst month	-	-3.67%	-3.67%	-3.67%	-4.01%	-8.36%	-16.58%	-16.58%
Best month	-	5.62%	5.62%	6.12%	7.84%	7.86%	14.21%	14.21%
Maximum loss	-4.82%	-5.76%	-5.76%	-5.76%	-8.96%	-22.92%	-37.34%	-

Distribution permission

KESt report funds

Business year start

Sustainability type

Fund manager

Austria, Germany, Switzerland, Czech Republic

¹ Important note on update status: The displayed date refers exclusively to the calculation of the NAV.
2 The Mountain-View Data Fund Rating calculates a computative ranking for funds using yield, volatility and trend data. For more information visit MVD Funds Rating

³ Displays the Ethical-Dynamical Ratio calculated according to standard criteria. The maximum value is 100. For more information visit EDA






Wellington Foc.Europ.Eq.Fd.N EUR / IE00BF4JDM02 / A2JKEY / Wellington M.Fd.(IE)

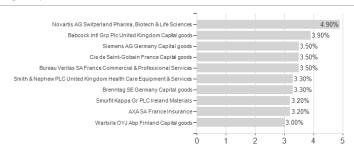
Assessment Structure

20



40

Largest positions



Countries Branches

80

100

120

