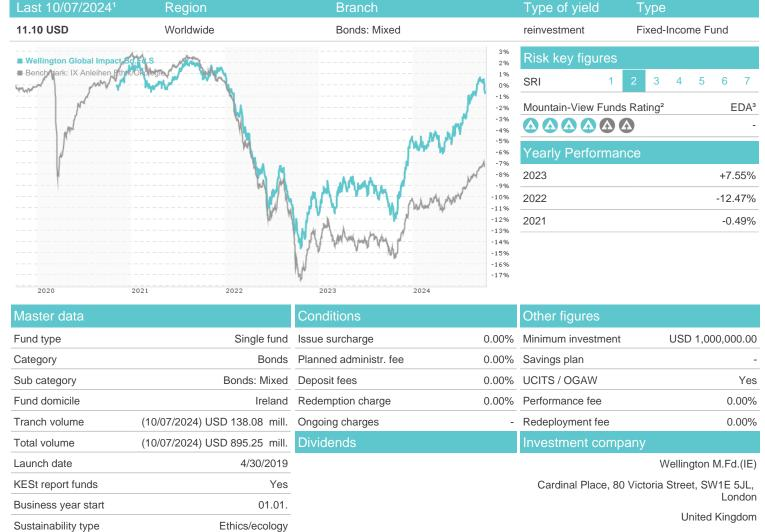




## Wellington Global Impact Bd.Fd.S / IE00BH3Q9069 / A2PBJ8 / Wellington M.Fd.(IE)



https://www.wellingtonfunds.com

Performance	1M	6M	YTD	1Y	2Y	3Y	5Y	Since start
Performance	-0.83%	+4.42%	+4.43%	+11.51%	+14.47%	-1.45%	-	-0.67%
Performance p.a.	-	-	-	+11.57%	+6.98%	-0.49%	-	-0.17%
Sharpe ratio	-4.24	1.45	0.67	1.90	0.80	-0.79	-	-0.79
Volatility	3.20%	4.02%	3.88%	4.40%	4.67%	4.72%	0.00%	4.30%
Worst month	-	-1.81%	-1.81%	-1.81%	-1.81%	-3.56%	0.00%	-3.56%
Best month	-	2.07%	3.36%	3.89%	3.89%	3.89%	0.00%	3.89%
Maximum loss	-1.39%	-1.64%	-2.03%	-2.03%	-4.31%	-16.05%	0.00%	-

#### Distribution permission

Fund manager

Austria, Germany, Switzerland, Czech Republic

Campe Goodman

<sup>1</sup> Important note on update status: The displayed date refers exclusively to the calculation of the NAV.
2 The Mountain-View Data Fund Rating calculates a computative ranking for funds using yield, volatility and trend data. For more information visit MVD Funds Rating

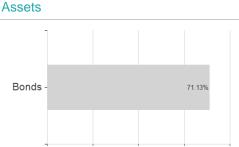
<sup>3</sup> Displays the Ethical-Dynamical Ratio calculated according to standard criteria. The maximum value is 100. For more information visit EDA





### Wellington Global Impact Bd.Fd.S / IE00BH3Q9069 / A2PBJ8 / Wellington M.Fd.(IE)

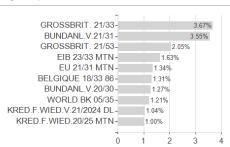




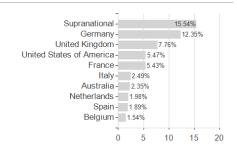
60

80

### Largest positions



### Countries



# Issuer Duration Currencies

