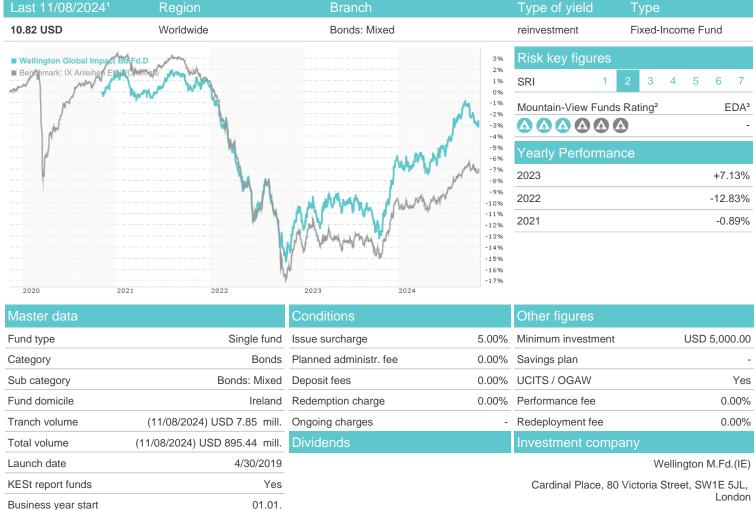




Wellington Global Impact Bd.Fd.D / IE00BH3Q9N96 / A2PBKA / Wellington M.Fd.(IE)



ardinal P	lace, 80	Victoria	Street,	SW1E	5JL,
				Lor	ndon

United Kingdom

https://www.wellingtonfunds.com

Performance	1M	6M	YTD	1Y	2Y	3Y	5Y	Since start
Performance	-0.40%	+3.79%	+3.70%	+8.98%	+13.51%	-3.70%	-	-2.60%
Performance p.a.	-	-	-	+8.95%	+6.53%	-1.25%	-	-0.65%
Sharpe ratio	-2.46	1.28	0.35	1.44	0.77	-0.91	-	-0.86
Volatility	3.10%	3.63%	3.81%	4.14%	4.58%	4.72%	0.00%	4.28%
Worst month	-	-1.58%	-1.84%	-1.84%	-1.84%	-3.59%	0.00%	-3.59%
Best month	-	2.03%	3.32%	3.85%	3.85%	3.85%	0.00%	3.85%
Maximum loss	-1.28%	-2.30%	-2.30%	-2.30%	-4.48%	-16.37%	0.00%	-

Distribution permission

Sustainability type

Fund manager

Austria, Germany, Switzerland, Czech Republic

Ethics/ecology

Campe Goodman

¹ Important note on update status: The displayed date refers exclusively to the calculation of the NAV.
2 The Mountain-View Data Fund Rating calculates a computative ranking for funds using yield, volatility and trend data. For more information visit MVD Funds Rating

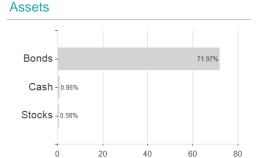
³ Displays the Ethical-Dynamical Ratio calculated according to standard criteria. The maximum value is 100. For more information visit EDA






Wellington Global Impact Bd.Fd.D / IE00BH3Q9N96 / A2PBKA / Wellington M.Fd.(IE)


Assessment Structure



Largest positions



Countries



Issuer Duration Currencies

