

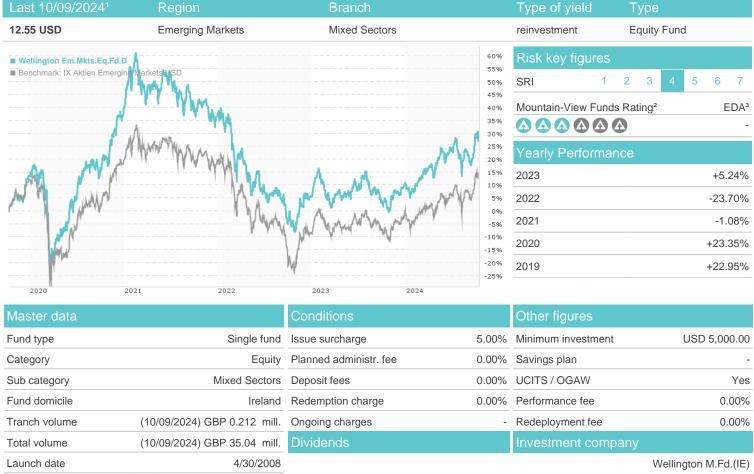


Wellington Em.Mkts.Eq.Fd.D / IE00B1DS0G39 / A0Q3U5 / Wellington M.Fd.(IE)

Yes

01.01.

Bo Z Meunier



Cardinal Place, 80 Victoria Street, SW1E 5JL,

United Kingdom

https://www.wellingtonfunds.com

Performance	1M	6M	YTD	1Y	2Y	3Y	5Y	Since start
Performance	+7.77%	+7.49%	+14.52%	+22.12%	+34.17%	-8.39%	+27.66%	+18.85%
Performance p.a.	-	-	-	+22.12%	+15.85%	-2.88%	+5.00%	+2.52%
Sharpe ratio	9.05	0.81	1.17	1.43	0.89	-0.38	0.09	-0.04
Volatility	16.06%	15.15%	13.72%	13.24%	14.20%	15.99%	18.33%	17.34%
Worst month	-	-1.91%	-3.52%	-3.83%	-7.51%	-10.14%	-19.41%	-19.41%
Best month	-	5.02%	5.02%	7.62%	13.54%	13.54%	13.54%	13.54%
Maximum loss	-2.69%	-11.54%	-11.54%	-11.54%	-14.35%	-35.88%	-42.91%	-

Distribution permission

KESt report funds

Business year start

Sustainability type

Fund manager

Austria, Germany, Switzerland, Czech Republic

¹ Important note on update status: The displayed date refers exclusively to the calculation of the NAV.
2 The Mountain-View Data Fund Rating calculates a computative ranking for funds using yield, volatility and trend data. For more information visit MVD Funds Rating

³ Displays the Ethical-Dynamical Ratio calculated according to standard criteria. The maximum value is 100. For more information visit EDA

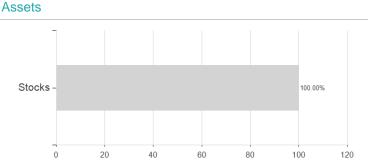




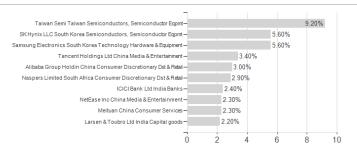
Wellington Em.Mkts.Eq.Fd.D / IE00B1DS0G39 / A0Q3U5 / Wellington M.Fd.(IE)

Assessment Structure





Largest positions



Countries Branches

