



HSBC FTSE EPRA/NAREIT Developed UE USD / IE000G6GSP88 / A3DN5P / HSBC Inv. Funds (LU)



2020		2022	2020				
Master data			Conditions		Other figures		
Fund type		Single fund	Issue surcharge	0.00%	Minimum investment		
Category		Real Estate	Planned administr. fee	0.00%	Savings plan		
Sub category		ETF Real Estate	Deposit fees	0.00%	UCITS / OGAW		
Fund domicile		Ireland	Redemption charge	0.00%	Performance fee		
Tranch volume	(07/30/2024)	USD 43.20 mill.	Ongoing charges	-	Redeployment fee		
Total volume	(07/30/202	4) USD 1,109.35 mill.	Dividends		Investment compan		
Launch date		7/19/2022		10.5			
KESt report funds		Yes	18, Boulevard				
Business year start		01.01.					
Sustainability type		-			www.a		

,	Boulevard	de	Kockelscheuer,	1821,
			Luxe	mbur

Luxembourg

HSBC Inv. Funds (LU)

UNT 1

Yes 0.00% 0.00%

.assetmanagement.hsbc.lu

Performance	1M	6M	YTD	1Y	2Y	3Y	5Y	Since start
Performance	+6.59%	+6.28%	+2.16%	+7.05%	-1.28%	-	-	+4.05%
Performance p.a.	-	-	-	+7.05%	-0.64%	-	-	+1.97%
Sharpe ratio	9.57	0.70	0.01	0.22	-0.26	-	-	-0.10
Volatility	12.52%	13.35%	13.39%	15.35%	16.72%	0.00%	0.00%	16.74%
Worst month	-	-5.90%	-5.90%	-6.05%	-12.41%	0.00%	0.00%	-12.41%
Best month	-	5.97%	9.57%	10.63%	10.63%	0.00%	0.00%	10.63%
Maximum loss	-2.87%	-7.62%	-9.08%	-14.91%	-23.47%	0.00%	0.00%	-

Austria, Germany

Fund manager

HSBC Global Asset Management

(UK) Ltd

¹ Important note on update status: The displayed date refers exclusively to the calculation of the NAV.
2 The Mountain-View Data Fund Rating calculates a computative ranking for funds using yield, volatility and trend data. For more information visit MVD Funds Rating




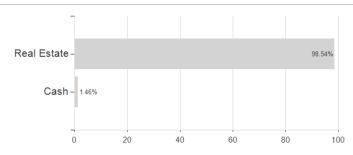


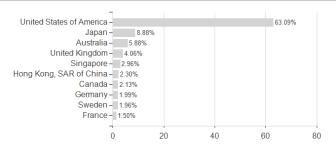
HSBC FTSE EPRA/NAREIT Developed UE USD / IE000G6GSP88 / A3DN5P / HSBC Inv. Funds (LU)

3 Displays the Ethical-Dynamical Ratio calculated according to standard criteria. The maximum value is 100. For more information visit EDA









Branches

Largest positions



