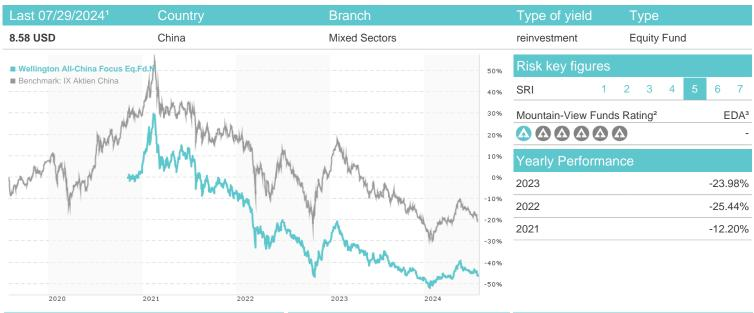




Wellington All-China Focus Eq.Fd.N / IE00BK5STQ73 / A2PN43 / Wellington M.Fd.(IE)



2020	2021	2022	2020		
Master data			Conditions		Other figures
Fund type		Single fund	Issue surcharge	0.00%	Minimum investment
Category		Equity	Planned administr. fee	0.00%	Savings plan
Sub category		Mixed Sectors	Deposit fees	0.00%	UCITS / OGAW
Fund domicile		Ireland	Redemption charge	0.00%	Performance fee
Tranch volume	(07/26/202	4) USD 2.16 mill.	Ongoing charges	-	Redeployment fee
Total volume	(07/26/2024) USD 70.38 mill.	Dividends		Investment company
Launch date		1/8/2020			V
KESt report funds		Yes			Cardinal Place, 80 Victoria
Business year start		01.01.			
Sustainability type		-			

Wellington M.Fd.(IE)

USD 5,000.00

Yes 0.00% 0.00%

a Street, SW1E 5JL,

United Kingdom

https://www.wellingtonfunds.com

Performance	1M	6M	YTD	1Y	2Y	3Y	5Y	Since start
Performance	-2.43%	+5.82%	+1.39%	-17.62%	-25.88%	-46.72%	-	-46.06%
Performance p.a.	-	-	-	-17.67%	-13.89%	-18.92%	-	-15.24%
Sharpe ratio	-3.11	0.64	-0.04	-1.13	-0.89	-0.93	-	-0.81
Volatility	13.75%	15.26%	16.36%	16.50%	21.29%	23.68%	0.00%	23.45%
Worst month	-	-6.75%	-6.75%	-9.69%	-15.25%	-15.25%	0.00%	-15.25%
Best month	-	6.65%	6.65%	8.74%	22.30%	22.30%	0.00%	22.30%
Maximum loss	-4.89%	-11.42%	-11.42%	-26.67%	-39.60%	-52.97%	0.00%	-

Distribution permission

Fund manager

Austria, Germany, Switzerland

Bo Z Meunier

¹ Important note on update status: The displayed date refers exclusively to the calculation of the NAV.
2 The Mountain-View Data Fund Rating calculates a computative ranking for funds using yield, volatility and trend data. For more information visit MVD Funds Rating

³ Displays the Ethical-Dynamical Ratio calculated according to standard criteria. The maximum value is 100. For more information visit EDA

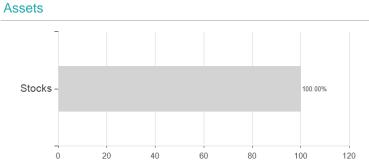




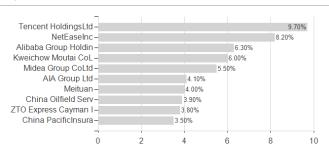
Wellington All-China Focus Eq.Fd.N / IE00BK5STQ73 / A2PN43 / Wellington M.Fd.(IE)

Assessment Structure

•



Largest positions



Countries Branches

