



T.Rowe P.F.S.Asian ex-Japan Eq.F.Q1(USD) / LU1737525631 / A2JBDU / T.Rowe Price M. (LU)

Last 08/14/2024 ¹	Region	Branch			Type of yield	Туре	
11.33 USD	Asia (excl. Japan)	Asia (excl. Japan) Mixed Sectors			reinvestment Equity Fund		
■ T.Rowe P.F.S.Asian ex-Japan ■ Benchmark: IX Aktien Asien oh	ine Japan	2023		70% 65% 60% 55% 50% 45% 40% 35% 30% 25% 10% 5% 10% 5% -5% -10% -15%	Risk key figures SRI 1 Mountain-View Fund A A A A Yearly Performan 2023 2022 2021 2020 2019	A	5 6 7 EDA ³ 81 +0.84% -22.42% -3.76% +29.23% +27.09%
	2021 2022	Conditions	2024		Other figures		
Master data	Single fun			0.00%	Other figures Minimum investment		USD 1,000.00
Fund type Category	Single fun Equit			0.00%	Savings plan		1,000.00
Sub category	Mixed Sector			0.02%	UCITS / OGAW		Yes
Fund domicile	Luxembour			0.00%	Performance fee		0.00%
Tranch volume	(08/14/2024) USD 28.84 mil	. Ongoing charges		-	Redeployment fee		0.00%
Total volume	(08/14/2024) USD 371.60 mil	Dividends			Investment comp	any	
Launch date	12/15/201	7				T.Rowe	Price M. (LU)
KESt report funds	Ye	3			100 East Pratt	Street, MD 212	202, Baltimore
Business year start	01.01					United Stat	tes of America
Sustainability type		<u>-</u>				https://www.tr	oweprice.com
Fund manager	Anh L	ı					
Performance	1M	6M YTD	1Y		2Y 3Y	5Y	Since start
Performance	-4.39% +7.	19% +4.71%	+6.29%	+0.3	5% -19.65%	+21.70%	+13.30%
Performance p.a.	-		+6.27%	+0.1	8% -7.04%	+4.00%	+1.89%
Sharpe ratio	-1.98	0.78 0.28	0.19	-0	.20 -0.55	0.02	-0.09
Volatility	23.05% 15.	12% 15.03%	14.49%	17.1	8% 19.25%	19.85%	19.13%
Worst month	1.	31% -6.19%	-6.53%	-12.3	7% -12.37%	-12.37%	-12.37%
Best month	- 5.	52% 5.52%	6.40%	19.3	2% 19.32%	19.32%	19.32%
Maximum loss	-9.54% -10.	-10.44%	-10.44%	-20.9	0% -39.58%	-45.35%	-

Austria, Germany, Switzerland, Luxembourg


¹ Important note on update status: The displayed date refers exclusively to the calculation of the NAV.
2 The Mountain-View Data Fund Rating calculates a computative ranking for funds using yield, volatility and trend data. For more information visit MVD Funds Rating
3 Displays the Ethical-Dynamical Ratio calculated according to standard criteria. The maximum value is 100. For more information visit EDA






T.Rowe P.F.S.Asian ex-Japan Eq.F.Q1(USD) / LU1737525631 / A2JBDU / T.Rowe Price M. (LU)

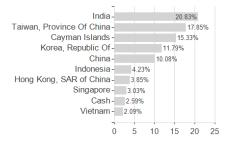
Assessment Structure



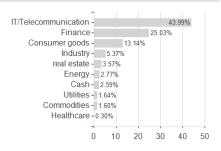
Largest positions



Countries Branches Currencies



20



100

