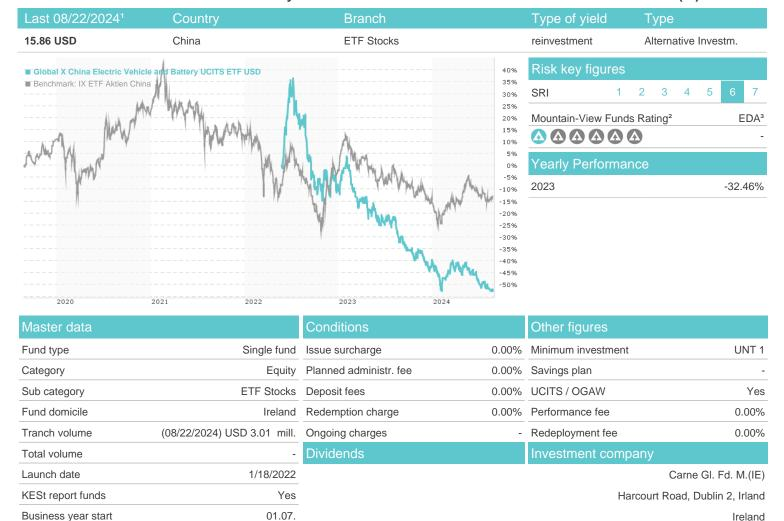




https://www.carnegroup.com

## Global X China Electric Vehicle and Battery UCITS ETF USD / IE00094FRAA6 / A3C5S0 / Carne Gl. Fd. M.(IE)



Performance	1M	6M	YTD	1Y	2Y	3Y	5Y	Since start
Performance	-7.11%	-10.34%	-21.31%	-31.61%	-60.31%	-	-	-52.32%
Performance p.a.	-	-	-	-31.54%	-36.96%	-	-	-28.08%
Sharpe ratio	-2.63	-0.89	-1.26	-1.35	-1.48	-	-	-1.11
Volatility	23.42%	26.17%	27.63%	26.01%	27.37%	0.00%	0.00%	28.43%
Worst month	-	-7.99%	-17.99%	-17.99%	-17.99%	-17.99%	0.00%	-17.99%
Best month	-	12.49%	12.49%	12.49%	13.46%	25.17%	0.00%	25.17%
Maximum loss	-7.70%	-21.45%	-21.45%	-32.83%	-60.98%	0.00%	0.00%	-

### Distribution permission

Sustainability type

Fund manager

Austria, Germany, Switzerland

Mirae Asset Global Investments (Hong Kong) Limited

<sup>1</sup> Important note on update status: The displayed date refers exclusively to the calculation of the NAV.

<sup>2</sup> The Mountain-View Data Fund Rating calculates a computative ranking for funds using yield, volatility and trend data. For more information visit MVD Funds Rating

<sup>3</sup> Displays the Ethical-Dynamical Ratio calculated according to standard criteria. The maximum value is 100. For more information visit EDA

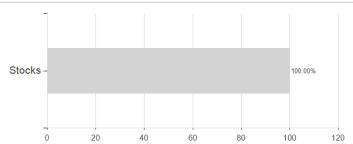




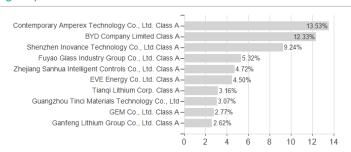
# Global X China Electric Vehicle and Battery UCITS ETF USD / IE00094FRAA6 / A3C5S0 / Carne Gl. Fd. M.(IE)

### Assessment Structure

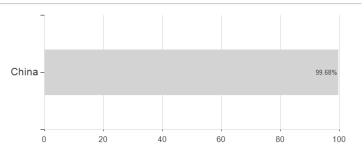




## Largest positions



## Countries



## Branches

