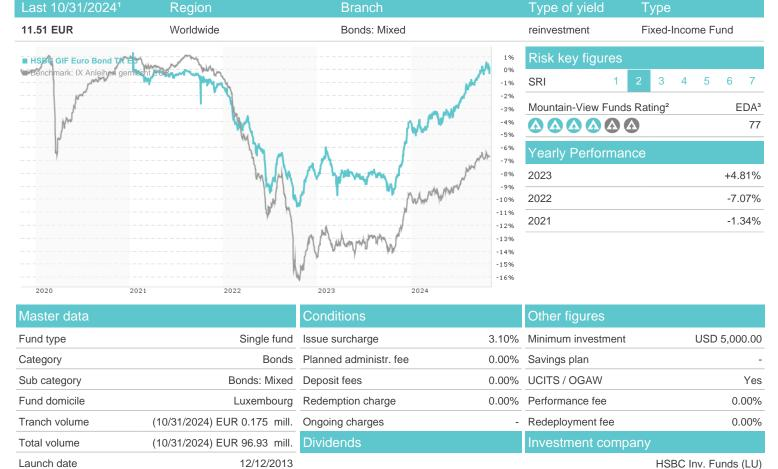




## HSBC GIF Euro Bond TR EC / LU0988493432 / A1W99T / HSBC Inv. Funds (LU)



18, Boulevard de Kockelscheuer, 1821, Luxemburg

Luxembourg

www.assetmanagement.hsbc.lu

Performance	1M	6M	YTD	1Y	2Y	3Y	5Y	Since start
Performance	-0.22%	+4.00%	+3.84%	+9.59%	+10.41%	+0.57%	-	-0.21%
Performance p.a.	-	-	-	+9.56%	+5.07%	+0.19%	-	-0.05%
Sharpe ratio	-1.78	1.97	0.60	2.36	0.65	-0.91	-	-0.93
Volatility	3.13%	2.56%	2.63%	2.77%	3.10%	3.15%	0.00%	3.36%
Worst month	-	-0.86%	-0.86%	-0.86%	-1.24%	-3.45%	0.00%	-3.45%
Best month	-	1.43%	2.85%	2.85%	2.85%	3.01%	0.00%	3.01%
Maximum loss	-0.79%	-0.79%	-1.02%	-1.18%	-3.93%	-9.88%	0.00%	-

### Distribution permission

KESt report funds

Business year start

Sustainability type

Fund manager

Austria, Germany, Switzerland, Czech Republic

Nο

01.04.

Jean Olivier Neyrat

<sup>1</sup> Important note on update status: The displayed date refers exclusively to the calculation of the NAV.
2 The Mountain-View Data Fund Rating calculates a computative ranking for funds using yield, volatility and trend data. For more information visit MVD Funds Rating

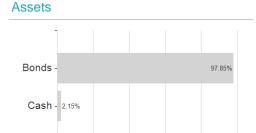
<sup>3</sup> Displays the Ethical-Dynamical Ratio calculated according to standard criteria. The maximum value is 100. For more information visit EDA



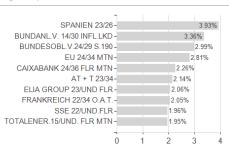


# HSBC GIF Euro Bond TR EC / LU0988493432 / A1W99T / HSBC Inv. Funds (LU)

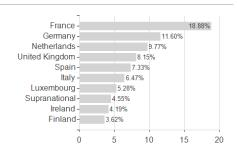
#### Assessment Structure



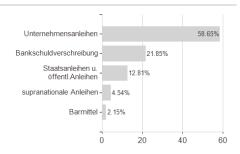
## Largest positions



### Countries



Issuer Duration Currencies



80

100

