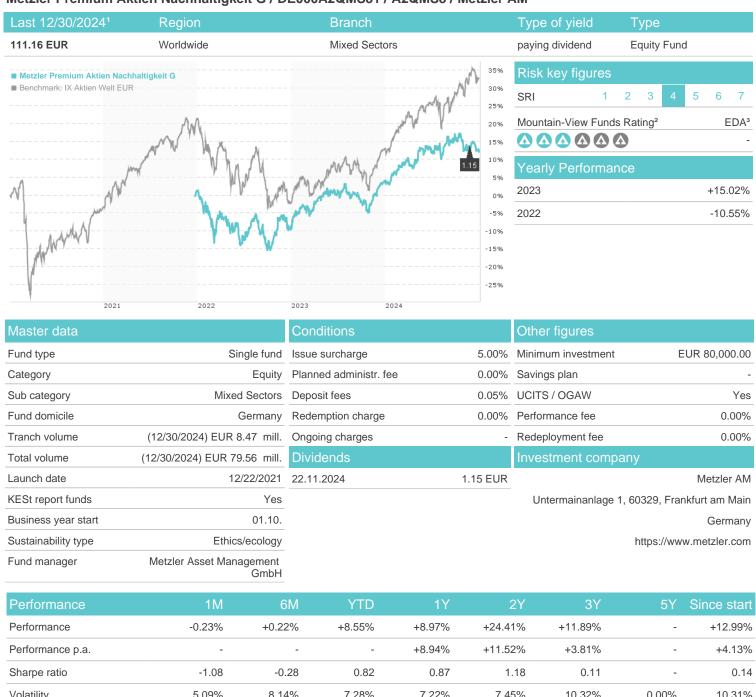




## Metzler Premium Aktien Nachhaltigkeit G / DE000A2QMS81 / A2QMS8 / Metzler AM



| Performance      | 1IVI   | 6IVI   | YIU    | 1 Y    | 2Y      | 3Y      | 5 Y   | Since start |
|------------------|--------|--------|--------|--------|---------|---------|-------|-------------|
| Performance      | -0.23% | +0.22% | +8.55% | +8.97% | +24.41% | +11.89% | -     | +12.99%     |
| Performance p.a. | -      | -      | -      | +8.94% | +11.52% | +3.81%  | -     | +4.13%      |
| Sharpe ratio     | -1.08  | -0.28  | 0.82   | 0.87   | 1.18    | 0.11    | -     | 0.14        |
| Volatility       | 5.09%  | 8.14%  | 7.28%  | 7.22%  | 7.45%   | 10.32%  | 0.00% | 10.31%      |
| Worst month      | -      | -3.38% | -3.38% | -3.38% | -4.17%  | -4.98%  | 0.00% | -4.98%      |
| Best month       | -      | 2.28%  | 2.94%  | 2.94%  | 5.25%   | 6.26%   | 0.00% | 6.26%       |
| Maximum loss     | -2.30% | -4.57% | -4.57% | -4.57% | -7.67%  | -16.59% | 0.00% | -           |
|                  |        |        |        |        |         |         |       |             |

Austria, Germany, Czech Republic

<sup>1</sup> Important note on update status: The displayed date refers exclusively to the calculation of the NAV.
2 The Mountain-View Data Fund Rating calculates a computative ranking for funds using yield, volatility and trend data. For more information visit MVD Funds Rating



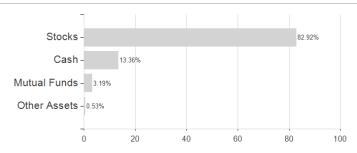


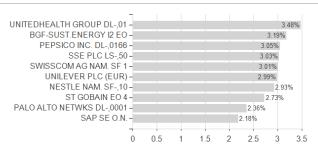
## Metzler Premium Aktien Nachhaltigkeit G / DE000A2QMS81 / A2QMS8 / Metzler AM

3 Displays the Ethical-Dynamical Ratio calculated according to standard criteria. The maximum value is 100. For more information visit EDA









Countries **Branches** Currencies

