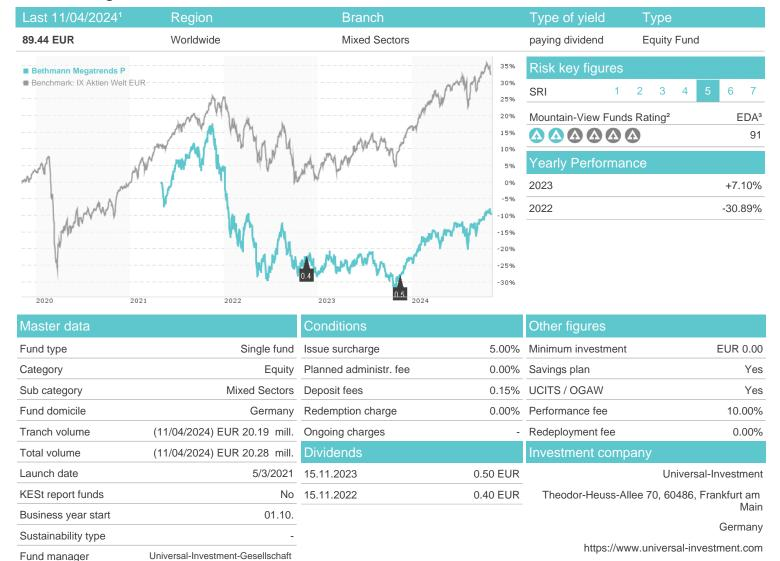




Bethmann Megatrends P / DE000A2QK5Z7 / A2QK5Z / Universal-Investment



Performance	1M	6M	YTD	1Y	2Y	3Y	5Y	Since start
Performance	+1.06%	+5.73%	+16.96%	+26.75%	+21.21%	-22.34%	-	-9.47%
Performance p.a.	-	-	-	+26.83%	+10.08%	-8.08%	-	-2.79%
Sharpe ratio	1.05	0.61	1.23	1.76	0.47	-0.59	-	-0.32
Volatility	9.69%	14.27%	14.17%	13.53%	15.05%	19.07%	0.00%	18.48%
Worst month	-	-1.47%	-3.43%	-3.43%	-8.10%	-14.46%	0.00%	-14.46%
Best month	-	3.72%	5.16%	6.77%	6.77%	13.54%	0.00%	13.54%
Maximum loss	-1.75%	-9.31%	-9.31%	-9.31%	-14.92%	-42.51%	0.00%	-

Distribution permission

Germany, Czech Republic

¹ Important note on update status: The displayed date refers exclusively to the calculation of the NAV.
2 The Mountain-View Data Fund Rating calculates a computative ranking for funds using yield, volatility and trend data. For more information visit MVD Funds Rating


³ Displays the Ethical-Dynamical Ratio calculated according to standard criteria. The maximum value is 100. For more information visit EDA






Bethmann Megatrends P / DE000A2QK5Z7 / A2QK5Z / Universal-Investment

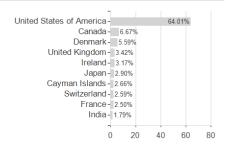
Assessment Structure



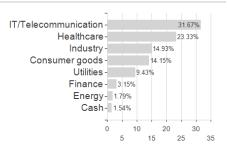
Largest positions



Countries Branches Currencies



20



100

